

Article Hydrogen-like Plasmas under Endohedral Cavity

Saptarshi Chowdhury 🔍, Neetik Mukherjee 🔍 and Amlan K. Roy *

Department of Chemical Sciences, Indian Institute of Science Education and Research (IISER) Kolkata, Mohanpur 741246, India; neetik.mukherjee@iiserkol.ac.in (N.M.)

Correspondence: akroy@iiserkol.ac.in or akroy6k@gmail.com

Abstract: Over the past few decades, *confined quantum systems* have emerged to be a subject of considerable importance in physical, chemical and biological sciences. Under such stressed conditions, they display many fascinating and notable physical and chemical properties. Here we address this situation by using two plasma models, namely a weakly coupled plasma environment mimicked by a Debye-Hückel potential (DHP) and an exponential cosine screened Coulomb potential (ECSCP). On the other hand, the endohedral confinement is achieved via a Woods-Saxon (WS) potential. The *critical* screening constant, dipole oscillator strength (OS) and polarizability are investigated for an arbitrary state. A Shannon entropy-based strategy has been invoked to study the phase transition here. An increase in *Z* leads to larger critical screening. Moreover, a detailed investigation reveals that there exists at least one bound state in such plasmas. Pilot calculations are conducted for some low-lying states ($\ell = 1 - 5$) using a generalized pseudo spectral scheme, providing optimal, non-uniform radial discretization.

Keywords: plasma environment; endohedral confinement; virial-like theorem; oscillator strength; polarizabilities; Shannon entropy

1. Introduction

Since its inception, confined quantum systems have emerged as a subject of topical interest. Under such stressed conditions the rearrangement in atomic orbitals leads to significant changes in their energy spectra, causing fascinating behavior in hyper-fine splitting, ionization potential, static and dynamic polarizability, magnetic screening constants etc. [1–5]. Interestingly, in this environment the inert chemical systems like N₂, He, and Ar become reactive; also, the sintering effect in organo-metallic catalysts gets reduced. It is needless to mention that the discovery of such artificial systems has opened up several interesting possibilities in almost all fields of science, and in technology. For example, in the realm of quantum computers, researchers have proposed an alternative way where the qubits are formed using the concept of confinement. This is possible because of the isolating property of endohedral fullerenes which almost perfectly isolate the atomic properties, particularly the spin of an atom/ion trapped inside, as it plays a vital role in carrying the information [6–9]. More applications can be found in photo-voltaic materials [10], semiconducting nano-crystals [11], fusions experiments [12], hydrogen storage [13] and medicinal science [14].

Ever since the early stage of their discovery, endohedral systems like fullerene [15] and supra-molecular structures like crown ether, graphene tubes were utilized to trap quantum systems. The variety in size and shape of cavity (which is directly dependent on number of carbon atoms) has helped researchers to trap systems as small as H atom to larger ones like H₂O, alkali atoms, Xe [16–18] etc. Several spectroscopic quantities like oscillator strength (OS) [19,20], polarizability [21], photo ionization cross-section [22] and stopping cross-sections [23] were reported in such scenarios. Apart from that, Shannon entropy and Fisher information [24] were also studied. Interestingly, these systems can also explain the shell-confinement model. In recent works, Gaussian well and Woods-Saxon



Citation: Chowdhury, S.; Mukherjee, N.; Roy, A.K. Hydrogen-like Plasmas under Endohedral Cavity. *Quantum Rep.* **2023**, *5*, 459–474. https:// doi.org/10.3390/quantum5020030

Academic Editors: Jorge Garza, Andrei L. Tchougréeff and Rubicelia Vargas

Received: 6 March 2023 Revised: 2 May 2023 Accepted: 18 May 2023 Published: 30 May 2023



Copyright: © 2023 by the authors. Licensee MDPI, Basel, Switzerland. This article is an open access article distributed under the terms and conditions of the Creative Commons Attribution (CC BY) license (https:// creativecommons.org/licenses/by/ 4.0/). (WS) model potentials are used to mimic endohedral confinement, besides the square well potential [24–28]. It appears that, generally speaking, the WS model is a better fit when compared with experimental observations in such confinement studies. The presence of a smoothing parameter in the potential gives an advantage in changing the nature of the curve from soft to sharp and *vice-versa*.

In a plasma environment, Coulomb and thermal energy play a pivoting role in determining the strength of coupling. Moreover, factors like electron density (n) and temperature (T) are critical because they equilibrate the bound states of a given system. The coupling constant is expressed as the ratio of average Coulomb energy and average thermal energy,

$$\Gamma = \frac{E_{Coulomb}}{E_{thermal}} = \frac{Q^2}{4\pi\epsilon_0 a k_b T_e},$$
(1)

where *Q* signifies the charge of particle, *a* refers to the inner-particle separation, K_b is the usual Boltzmann constant. This presents two different scenarios: (i) $\Gamma < 1$, when *n* is low and *T* is high, making thermal energy larger than Coulomb energy; this is generally known as weak coupled plasma, (ii) $\Gamma > 1$, when *n* is high but *T* is low, causing thermal energy smaller than Coulomb energy; this is usually referred to as strongly coupled plasma.

A prototypical example of weakly coupled plasma is Debye-Hückel potential (DHP), provided by introducing an exponential term in the Coulomb potential [29]. It has been investigated extensively; the literature is quite vast. Energy spectra, [30–33], transition probabilities with electron-impact excitation [34,35], OS, polarizability [36–41], inelastic electron-ion scattering [42,43], two-photon transition [44,45], Shannon entropy and Fisher information [46], mean-excitations energy [47] were studied with great interest. Research was also conducted to estimate the critical screening parameter [48], $\lambda^{(c)}$, beyond which no bound state exists.

When the Debye radius becomes comparable to the *de broglie* wavelength, a quantum effect starts to appear. Thus, we use exponential cosine screened Coulomb potential (ECSCP), where a cosine function is multiplied with the usual DHP; this invokes the composite screening and wake effect around a slow-moving charge in a low-density quantum plasma. This is due to the fact that statistical pressure is preponderated by the quantum force of plasma electrons. This potential is examined intensely using the perturbation and variational method, the shooting method, the super-symmetric perturbation method, the Padé scheme, basis-expansion with Slater-type orbitals, the generalized pseudo-spectral (GPS) method, the Laguerre polynomial and so on. Besides eigenvalues and eigenfunctions, several important spectroscopic properties like OS, polarizability and the photo-ionization cross-section were under examination [48–58].

In a recent work, astrophysicists have discovered the existence of fullerene entrapped plasmas in interstellar space. This also includes radioactive atoms and fusion products [59-61]. This has triggered the investigation of such systems in both free and confined conditions. As a consequence, properties like $\lambda^{(c)}$, OS (dipole), photo-ionization crosssection, static dipole polarizability, mean excitation energy and electronic stopping crosssection were investigated for different well depths, including the avoided crossing region in endohedral H atom embedded in a Debye plasma [62]. To the best of our knowledge, the literature is rather scarce for the current system under study. In this context, we want to explore the trapping of an H-like plasma (modeled through DHP and ECSCP) under endohedral environment. In order to proceed, at first we engage the accurate and efficient GPS method for calculating eigenvalues and eigenfunctions of the corresponding Schrödinger equation (SE). Then quantities like $\lambda^{(c)}$, OS and polarizability are studied. Later we also explore the behavior of such a system under external high pressure. For this, we have used two different models, namely, (i) DHP under WS (DHPWS) and (ii) ECSCP under WS (ECSCPWS). Following [63], where the $\lambda^{(c)}$ s were estimated through a Shannon entropy criterion for *free* DHP and ECSCP, here we employ the same procedure to report these under a *confinement* environment. This is performed for ℓ values ranging from 0–4, while Z remains 1 or 2. The OS and polarizability are calculated varying λ for some selective

values of confinement radius, $r_c = 7.7$, 8, and for some large $r_c = 5 \times 10^5$ ($\approx \infty$) with Z = 1, 2 for 1s, 2s and 2p states. The article is organized as follows: Section 2 gives a brief introduction to the theoretical formalism, Section 3 discusses the obtained results, and finally some concluding remarks are made in Section 4.

2. Theoretical Formalism

The time-independent radial SE for the spherically confined plasma system is expressed as (in a.u.):

$$\left[-\frac{1}{2}\frac{d^2}{dr^2} + \frac{\ell(\ell+1)}{2r^2} + V_p(r) + V_c(r)\right]u_{n,\ell}(r) = \mathcal{E}_{n,\ell} u_{n,\ell}(r).$$
(2)

Here, the total wave function is $\Psi(r) = R_{nl}(r)Y_{ml}(\theta, \phi)$ of which $R_{nl}(r) = u_{nl}(r)/r$ is the radial wave function and $Y_{ml}(\theta, \phi)$ is the spherical harmonics. The first term of this equation denotes the usual kinetic energy of electrons. To represent the excited states, we need to add the angular contribution and thus the second term. The last two terms signify the potential models characterizing the plasma through $V_p(r)$, and the fullerene cavity through $V_c(r)$. To calculate energy and spectroscopic properties, we have employed a non-uniform, optimal radial discretization scheme via GPS method. Its accuracy and efficiency in calculating various bound-state properties have been reported in our previous papers in the case of several central potentials in both *free* and *confined* condition. For more detailed information, readers are referred ([64–69] and therein).

In this article, we employ three different plasma model potentials to simulate the experimental environment. First, a DHP model, where the collective screening by plasma electron is mapped and expressed as,

$$V_{dh}(r) = \begin{cases} = -\frac{Z}{r}e^{-\lambda r}, & r \le r_c \\ = 0, & r > r_c. \end{cases}$$
(3)

Here, the probability of finding plasma electrons inside the Debye sphere is negligible. Moreover, the inequalities ensure that the charge cloud remains confined. The second model used is called ECSCP, which accounts for the fact that with an increase in plasma density the Debye radius becomes commensurable to *de Broglie* wavelength, which emerges in the form of quantum effects [70]. This is accomplished by taking a potential of the following form,

$$V_{ec}(r) = \begin{cases} = -\frac{Z}{r}e^{-\lambda r}\cos(\lambda r), & r \le r_c \\ = 0, & r > r_c, \end{cases}$$

$$\tag{4}$$

The cosine function helps to achieve a stronger screening effect than the DHP. Then, we also make use of the (WS) potential to model fullerene as an external confinement. Within this framework, to get the desired effect of endohedral fullerene confinement, parameters like the radius of the fullerene cavity R_c , thickness of fullerene shell Δ , as well as two fitting parameters, namely V_0 (defining well depth) and γ (a suitable smoothing parameter) are necessary. It is mathematically expressed as,

$$V_c(r) = \frac{V_0}{1 + e^{-[r - (R_c + \Delta)]/\gamma}} - \frac{V_0}{1 + e^{-(r - R_c)/\gamma}}$$
(5)

In this work, parameters are fixed as follows: $V_0 = 0.302$, $R_c = 5.8$, $\Delta = 1.89$ and $\gamma = 0.1$, which are used to describe endohedral confinement in numerous references [71–76].

2.1. Oscillator Strength and Polarizability

The static multi-pole polarizability can be expressed in following form,

$$\alpha_i^{(k)} = \alpha_i^{(k)}(\text{bound}) + \alpha_i^k(\text{continuum}).$$
(6)

There are mainly two approaches to calculating static polarizability. The first one is direct computation using a perturbation theory framework. The second one is a sum-over-state method. The latter is more convenient to express and has a compact form in nature. That is why we have used this approach. Accordingly, the 2^k -pole static polarizability is expressed as,

$$\alpha_i^{(k)} = \sum_f \frac{f_{fi}^{(k)}}{(\mathcal{E}_f - \mathcal{E}_i)^2} - c \int \frac{|\langle R_i | r^k Y_{kq}(\mathbf{r}) | R_{\epsilon n} \rangle|^2}{(\mathcal{E}_{\epsilon n} - \mathcal{E}_i)} \, d\epsilon \tag{7}$$

On the right, the two terms signify the polarizability contributions from bound states and continuum states, respectively. Moreover, $f_{fi}^{(k)}$ denotes multi-pole OS where *k* is a positive integer, while $\Delta E_{fi} = \mathcal{E}_f - \mathcal{E}_i$ is the energy difference between the transition states.

The 2^k -pole OS can be expressed as:

$$f_{ni}^{(k)} = \frac{8\pi}{(2k+1)} \Delta \mathcal{E}_{fi} |\langle \psi_f | r^k Y_{kq}(\mathbf{r}) | \psi_i \rangle|^2$$
(8)

Designating the initial and final states as $|n\ell m\rangle$ and $|n'\ell'm'\rangle$, one derives the mean OS as,

$$\bar{f}_{fi}^{(k)} = \frac{8\pi}{(2k+1)} \,\Delta \mathcal{E}_{fi} \,\frac{1}{2\ell+1} \sum_{m} \sum_{m'} |\langle n'\ell'm'|r^k Y_{kq}(\mathbf{r})|n\ell m\rangle|^2.$$
(9)

This is a necessary part because the mean OS does not depend on the magnetic quantum number. Thereafter we apply Wigner-Eckart theorem and sum rule for *3j* symbol [77] leading us to,

$$\bar{f}_{fi}^{(k)} = 2 \, \frac{(2\ell'+1)}{(2k+1)} \, \Delta \mathcal{E}_{fi} \, |\langle r^k \rangle_{n\ell}^{n'\ell'}|^2 \left\{ \begin{array}{cc} \ell' & k \ \ell \\ 0 & 0 \ 0 \end{array} \right\}^2. \tag{10}$$

The transition matrix element may be expressed by the following,

$$\langle r^k \rangle = \int_0^\infty R_{n'\ell'}(r) r^k R_{n\ell}(r) r^2 dr.$$
(11)

In this article, we aim to compute dipole polarizability and OS for 1s, 2s, 2p states. The relevant selection rule for dipole OS (k = 1) for these states are (i = 1 or 2),

$$\bar{f}_{np-is}^{(1)} = 2\,\Delta\mathcal{E}_{np-is}|\langle r \rangle_{is}^{np}|^2 \left\{ \begin{array}{cc} 1 \ 1 \ 0 \\ 0 \ 0 \ 0 \end{array} \right\}^2 = \frac{2}{3}\,\Delta\mathcal{E}_{np-is}\,|\langle r \rangle_{is}^{np}|^2. \tag{12}$$

It is important to mention that there exists an OS sum rule [78,79] in literature. To show that all the transition states are rendered properly it is customary to verify what it holds. It is denoted by $S^{(k)}$ and the respective sum rule is given by,

$$S^{(k)} = \sum_{n} f^{(k)} = k \langle \psi_i | r^{(2k-2)} | \psi_i \rangle,$$
(13)

2.2. Shannon Entropy

Shannon entropy (S) is a statistical quantity and a function of density. It is the arithmetic mean of uncertainty associated with a given state. Therefore, it can be aptly used to measure the change in density at the point of transition from bound to continuum state.

It has been observed before that, at that point, S_r jumps suddenly. It is recently used to investigate confined systems [80–83]. Mathematically, these are written as,

$$S_{r} = -\int_{R^{3}} \rho(r) \ln \rho(r) r^{2} dr, \qquad S_{p} = -\int_{R^{3}} \Pi(p) \ln \Pi(p) p^{2} dp,$$

$$S_{\theta,\phi} = -\int \chi(\theta) \ln \chi \sin(\theta) d\theta, \qquad \chi(\theta) = |\Theta(\theta)|^{2},$$

$$S_{t} = S_{r} + S_{p} + 2S_{\theta,\phi} \ge 3(1 + \ln \pi).$$
(14)

Here, $\rho(r)$ is the normalized position-space density, while $\Pi(p)$ corresponds to momentumspace density. This work incorporates S_r to characterize $\lambda^{(c)}$ in the mixed potential condition.

3. Result and Discussion

The result will be discussed in three subsections. At the onset, it may be noted that all calculations are achieved by keeping the pseudo-spectral parameter fixed at L = 1 (mapping parameter) and N = 300 (number of grid points). At first, we present the calculated $\lambda^{(c)}$ s for both DHPWS and ECSCPWS through Shannon entropy. This will allow us to investigate the phase transition in plasma systems. Then we look into the dipole OS and polarizability for these pair of H-like plasmas embedded in the fullerene cavity, taking Z = 1, 2. It is necessary to mention that, for the purpose of calculation, we have kept $r_c > (R_c + \Delta)$. Pilot calculations are conducted in $\ell = 0-5$ states using the experimental V_0, Δ, R_c, γ values mentioned in Section 2.

3.1. Critical Screening Constant in DHPWS and ECSCPWS

In a plasma system, the number of bound state decreases with an increase in λ . The characteristic λ at which a bound state vanishes is termed as $\lambda^{(c)}$, i.e., beyond which no bound state exists. In the present endeavor, our objective is to find the effect of the fullerene environment on $\lambda^{(c)}$. In practice, $\lambda^{(c)}$ is determined by the sign change argument of energy (–ve for bound state and +ve continuum state). Interestingly, in a recent paper [63], the authors have successfully used S_r to determine the same. At $\lambda^{(c)}$, it jumps suddenly to a higher value indicating the conversion from a bound to a continuum state. Thus, at that point $\left(\frac{dS_r}{d\lambda}\right) \rightarrow \infty$, explaining a first-order phase transition. In general, this occurs when $\left(\frac{dS_r}{dT}\right) \rightarrow \infty$. We know that, λ is a function of T. Therefore, one can identify $\lambda^{(c)}$ as a first-order phase transition point. Figure 1 depicts the behavior of calculated S_r against λ for circular node-less states, having $\ell = 0-2$ in DHPWS (panel I) and ECSCPWS (panel II), having Z = 1, 2. Similarly, Figure 2 portrays the variation of S_r as functions of λ for some other states like, 2s, 3s, 3p, 4d, 4f, 5f, 5g, 6g, with Z = 1 and 2 in DHPWS (panels I) and ECSCPWS (panels II) systems. A detailed analysis of these figures reveals the following:

- 1. At the onset, it should be mentioned that the qualitative behaviour of S_r with λ in DHPWS and ECSCPWS are quite similar.
- 2. Panels (I), (II) in Figure 1 show that there exists at least three bound states in either of the fullerene trapped plasmas. Because, in both cases, circular or node-less states with $\ell = 0$ –2 are never going to be deleted. As a consequence, no abrupt jump in S_r is observed. In these states S_r increases with λ and finally converges to the respective limiting values.
- 3. Panels (I), (II) of Figure 2 suggest that, for a given state, there exists a characteristic λ at which the S_r value jumps suddenly, signifying the phase transition. The position of these $\lambda^{(c)}$ gets right shifted with a rise in *Z*. Here, a first order phase transition happens in both the plasmas involving 2*s*, 3*s*, 3*p*, 4*d*, 4*f*, 5*f*, 5*g*, 6*g* states.
- 4. These observations lead us to the conjecture that, in these two fullerene trapped plasmas, phase transition occurs for all $\ell \ge 3$ states. However, for $\ell = 0-2$ states, a similar phenomenon occurs only when $(n \ell 1) \ge 1$.

Apart from the above procedure, we have also estimated $\lambda^{(c)}$ using the usual signchange argument of energy for the same set of states explored above. Results are collected in Table 1 at two selected Z (1, 2) for both DHPWS and ECSCPWS. It is worth mentioning that these results corroborate all the inferences drawn from Figures 1 and 2. Moreover, the present result of $\lambda^{(c)}$ in DHPWS is in complete consonance with the observation (obtained by energy sign change) given in [62], as evident from the entries provided in the footnote of Table 1. However, the $\lambda^{(c)}$ pattern in ECSCPWS could not be found in the literature; here they are reported for the first time. Now, we move to investigate dipole OS and polarizability for these pair of fullerene-trapped plasmas in both the confined condition and at the free regime as a limiting case. Note that some of the entries are left blank indicating no $\lambda^{(c)}$ in such occasions.

		DI	HPWS	ECSCPWS					
Ζ	State	$\lambda_{n,\ell}^{(c)}$	$\mathcal{E}_{n,\ell}$	Z	State	$\lambda_{n,\ell}^{(c)}$	$\mathcal{E}_{n,\ell}$		
1	1s	_	_	1	1s	_	_		
2		_	-	2		_	_		
1	2 <i>s</i>	0.9111 ^a	-0.00000254	1	2 <i>s</i>	0.6287	-0.00000038		
2		2.1247	-0.000000197	2		1.3618	-0.00000165		
1	3 <i>s</i>	0.1565 a	-0.00000439	1	3 <i>s</i>	0.0762	-0.00000130		
2		0.3900	-0.000000055	2		0.2688	-0.00000238		
1	2 <i>p</i>	_	_	1	2 <i>p</i>	_	_		
2		-	_	2		-	_		
1	3 <i>p</i>	0.1160 ^a	-0.00000096	1	3 <i>p</i>	0.0730	-0.000001331		
2		0.3575	-0.000011586	2		0.2633	-0.000053585		
1	3 <i>d</i>	_	_	1	3 <i>d</i>	_	-		
2		_	-	2		_	-		
1	4d	0.0732	-0.00000291	1	4d	0.0466	-0.000003059		
2		0.1197	-0.000005269	2		0.0782	-0.000064445		
1	4f	0.1947	-0.00000856	1	4f	0.1267	-0.000007139		
2		0.2994	-0.000023163	2		0.1681	-0.000018290		
1	5f	0.0472	-0.000016099	1	5f	0.0323	-0.000001631		
2		0.0831	-0.000007057	2		0.0540	-0.000038551		
1	5g	0.0333	-0.000000778	1	5g	0.0278	-0.000006697		
2		0.1231	-0.000005413	2		0.0903	-0.000078050		
1	6g	0.0288	-0.000005039	1	6g	0.0210	-0.000001928		
2		0.0588	-0.000040341	2		0.0403	-0.000068680		
			(c) a cocce (c)			(6)			

Table 1. Calculated $\lambda_{n,\ell}^{(c)}$ for H-like ions for 1s, 2s, 3s, 2p, 3p, 3d, 4d, 4f, 5f, 5g, 6g states in DHPWS and ECSCPWS (L = 1, N = 300). See text for details.

^{*a*} Literature result for Z = 1: $\lambda_{2s}^{(c)} = 0.909926$, $\lambda_{3s}^{(c)} = 0.1534008$ and $\lambda_{3p}^{(c)} = 0.115595$.

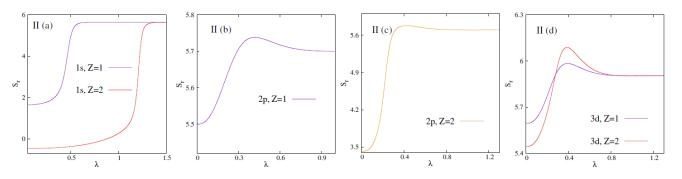


Figure 1. Cont.

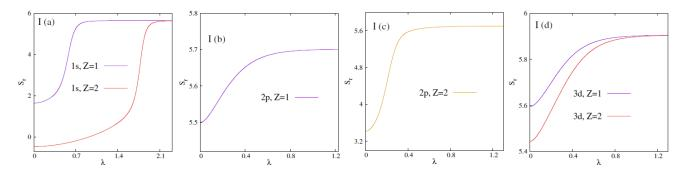


Figure 1. Plot of S_r as function of λ for 1s, 2p, 3d states; bottom (I) and top (II) panels refer to DHPWS and ECSCPWS, having Z = 1, 2. See text for details.

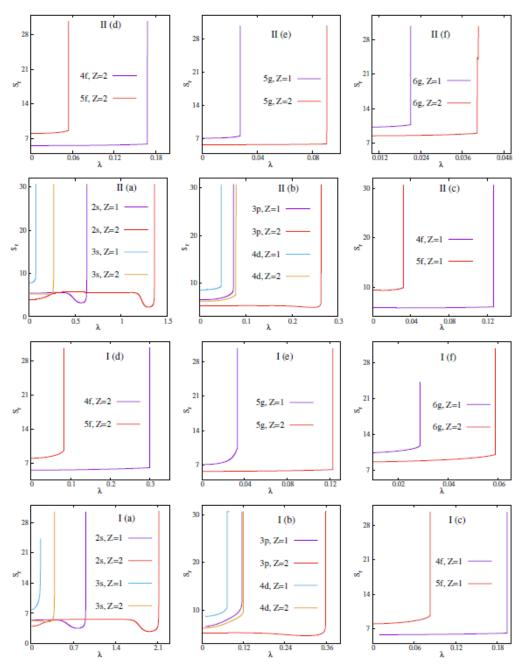


Figure 2. Plot of S_r as function of λ for 2*s*, 3*s*, 3*p*, 4*d*, 4*f*, 5*f*, 5*g*, 6*g*; bottom (I) and top (II) panels refer to DHPWS and ECSCPWS, having Z = 1, 2. See text for details.

3.2. Dipole Oscillator Strength

In this section, we aim to discuss dipole OS for free and confined fullerene-trapped plasmas. It may be noted that, $f^{(1)}$ acts as a cornerstone in estimating several spectroscopic properties, like polarizability, mean excitation energy etc. The (+)ve value of $f^{(1)}$ indicates absorption, whereas a (-)ve value signifies emission. With progress in $f^{(1)}$, the probability of radiative transition increases in comparison to its non-radiative counterpart. On the contrary, $f^{(1)} \rightarrow 0$ explains non-radiative transitions. Here, calculations are conducted at three selected r_c values, namely 7.7, 8 and infinity.

In the case of $\ell = 0$, the selection rule for dipole transition is $\Delta \ell = \pm 1$. Thus, the transition may be possible only to $\ell = 1$ states. However, for p and d states, transitions may occur to $\ell = 0, 2$ and $\ell = 1, 3$ states, respectively. Table 2, at first, reports the calculated $f^{(1)}$ for 1s, 2p and 3d states at several selected λ , keeping r_c fixed at 7.7, 8, ∞ and Z = 1, 2, 2addressing all possible modes of transition allowed by the selection rule. Here, columns 2-6 represent DHPWS and columns 7–10 signify ECSCPWS. In both situations, at a given Z and r_c , $f_{1s \rightarrow 2p}^{(1)}$ decreases to reach a minimum, and then rises to a maximum before achieving the limiting value. Further, at a fixed r_c , on moving from Z = 1 to 2, the position of the minimum gets right shifted. On the contrary, $f^{(1)}$ for $2p \rightarrow 1s$ indicates emission. Here, at a fixed Z and r_c , $f^{(1)}$ increases to attain a maximum and declines thereafter; the position of the maximum moves toward the right with Z. The $2p \rightarrow 3d$ transition suggests absorption. In this case, $f^{(1)}$ imprints a distinctly different pattern in DHPWS and ECSCPWS. In DHPWS a shallow maximum is seen at Z = 1, $r_c = 7.7$. However, at $r_c = 8$ it decreases with λ . On the contrary, at Z = 2 and $r_c = 7.7, 8$ it passes through a maximum. In ECSCPWS for Z = 1 (when $r_c = 7.7$, 8) it reduces with λ . However, at Z = 2, it decreases to reach a minimum then climbs a maximum and then again declines to a minimum. As expected, $f_{3d \rightarrow 2p}^{(1)}$ explains emission. In this case, we observe more or less an opposite pattern to $f_{2p \rightarrow 3d}^{(1)}$. In DHPWS, $f_{3d \rightarrow 4f}^{(1)}$ abates with λ at $Z = 1, r_c = 7.7, 8$ and $Z = 2, r_c = 8$. However, in case of $Z = 2, r_c = 7.7$ it passes through a maximum. Now, we move to discuss the behavior of $f^{(1)}$ in either of the plasmas at $r_c \rightarrow \infty$ involving these five transitions. Table 3 records the same for these two plasmas at some selected λ value, keeping Z = 1 and 2. It is observed that variation of $f^{(1)}$ in *free* systems is different from their *confined* counterparts. Moreover, $f_{1s \rightarrow 2p}^{(1)}$ at Z = 1 drops sharply to reach a minimum and then climbs up to a maximum. Similarly, for Z = 2, it passes through a minimum. For the $2p \rightarrow 1s$ transition we observe a reverse trend. Now, for $2p \rightarrow 3d$ transition, in DHPWS (i) we observe a decreasing pattern at Z = 1 (ii) but at Z = 2, we see a maximum. In ECSCPWS, at Z = 1, a minimum is noticed. At Z = 2, there appears a maximum followed by a minimum. Here, $f_{3d \rightarrow 2p}^{(1)}$ imprints similar trends to $f_{2p \rightarrow 1s}^{(1)}$. Finally, we derive a decreasing curve for $3d \rightarrow 4f$ transition in both the plasmas.

The above observations of Tables 2 and 3 are rather sketchy. To derive a clearer picture, we have plotted $f^{(1)}$ for DHPWS and ECSCPWS in Figures 3 and 4 as function of λ , respectively, at three selected r_c values, keeping Z = 1 and 2. The transitions shown correspond to (a) $1s \rightarrow 2p$ (b) $2p \rightarrow 1s$ (c,d) $2p \rightarrow 3d$ (e,f) $3d \rightarrow 2p$ and (g,h) $3d \rightarrow 4f$. Panels (c,e,g) correspond to Z = 1 while (d,f,h) produce the same for Z = 2. It is found that $f^{(1)}$ in DHPWS and ECSCPWS are quite similar. A careful examination reveals that, all these plots corroborate the inferences drawn from Tables 2 and 3.

Transition	λ		DH	PWS		ECSCPWS					
		$r_c =$	$r_c = 7.7 \qquad r_c = 8$		= 8	$r_c =$	= 7.7	$r_c = 8$			
		Z = 1	Z = 2	Z = 1	Z = 2	Z = 1	Z = 2	Z = 1	Z = 2		
	0.01	0.472909	0.405489	0.393008	0.399455	0.473031	0.405670	0.393153	0.399658		
	0.1	0.463893	0.389264	0.382538	0.380980	0.466412	0.399214	0.385322	0.392167		
$1s \rightarrow 2p$	0.5	0.506522	0.146559	0.445168	0.104184	0.506896	0.062774	0.475507	0.036498		
	1.0	0.859970	0.072607	0.881023	0.047763	0.941505	0.069773	0.911234	0.051167		
	2.5	0.937700	0.910538	0.902761	0.915478	0.918853	0.924631	0.884901	0.889980		
	0.01	-0.157636	-0.135163	-0.131002	-0.133151	-0.157677	-0.135223	-0.131051	-0.133219		
	0.1	-0.154631	-0.129754	-0.127512	-0.126993	-0.155470	-0.133071	-0.128440	-0.130722		
$2p \rightarrow 1s$	0.5	-0.168840	-0.048853	-0.148389	-0.034728	-0.168965	-0.020924	-0.158502	-0.012166		
	1.0	-0.286656	-0.024202	-0.293674	-0.015921	-0.313835	-0.023257	-0.303744	-0.017055		
	2.5	-0.312566	-0.303512	-0.300920	-0.305159	-0.306284	-0.308210	-0.294967	-0.296660		
	0.01	1.088693	0.800227	1.082666	0.732754	1.088689	0.800197	1.082677	0.732695		
	0.1	1.088778	0.806429	1.081425	0.743057	1.088627	0.798441	1.081926	0.731705		
$2p \rightarrow 3d$	0.5	1.071869	1.055338	1.054450	1.060247	1.055825	1.067797	1.036342	1.050053		
	1.0	1.052710	1.063993	1.034850	1.045177	1.039857	1.036862	1.023702	1.020954		
	2.5	1.043849	1.044600	1.027258	1.027832	1.042933	1.042720	1.026567	1.026410		
	0.01	-0.653216	-0.480136	-0.649599	-0.439652	-0.653213	-0.480118	-0.649606	-0.439617		
	0.1	-0.653267	-0.483857	-0.648855	-0.445834	-0.653176	-0.479064	-0.649156	-0.439023		
$3d \rightarrow 2p$	0.5	-0.643121	-0.633202	-0.632670	-0.636148	-0.633495	-0.640678	-0.621805	-0.630032		
	1.0	-0.631626	-0.638396	-0.620910	-0.627106	-0.623914	-0.622117	-0.614221	-0.612572		
	2.5	-0.626309	-0.626760	-0.616355	-0.616699	-0.625760	-0.625632	-0.615940	-0.615846		
	0.01	1.361677	1.378364	1.350361	1.374690	1.361703	1.378352	1.350391	1.374693		
	0.1	1.359552	1.378857	1.347923	1.373824	1.360468	1.378527	1.348914	1.374145		
$3d \rightarrow 4f$	0.5	1.342821	1.355667	1.330534	1.342513	1.333760	1.336163	1.321648	1.322866		
-	1.0	1.334518	1.337464	1.322958	1.325371	1.329986	1.328230	1.319261	1.317836		
	2.5	1.331894	1.331979	1.320806	1.320868	1.331802	1.331794	1.320741	1.320736		

Table 2. $f^{(1)}$ values for DHPWS and ECSCPWS for fixed $r_c = 7.7, 8$ and Z = 1, 2, using L = 1 and N = 300.

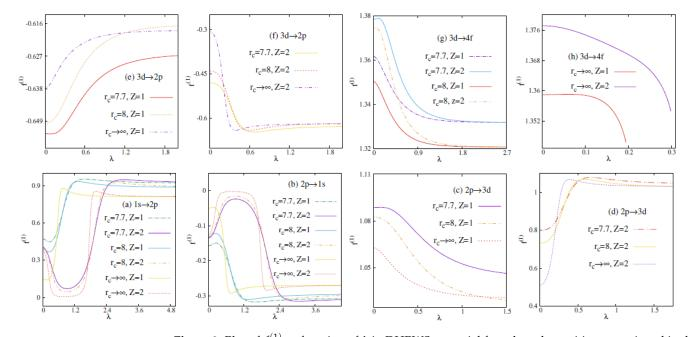


Figure 3. Plot of $f^{(1)}$ as function of λ in DHPWS potential for selected transitions mentioned in the panels (**a**–**h**), for Z = 1, 2. See text for details.

Turneitien		DHP	WS			ECSCPWS				
Transition -	λ	Z = 1	λ	Z = 2	λ	Z = 1	λ	Z = 2		
	0.01	0.149983	0.01	0.377669	0.01	0.150086	0.01	0.378002		
	0.1	0.143844	0.1	0.345192	0.1	0.143408	0.1	0.363852		
$1s \rightarrow 2p$	0.5	0.405345	0.5	0.014097	0.5	0.795304	0.5	0.003368		
	1.0	0.853185	1.0	0.008094	1.0	0.815081	1.0	0.015977		
	2.5	0.813876	2.5	0.829531	2.5	0.809188	2.5	0.810333		
	0.01	-0.049994	0.01	-0.125889	0.01	-0.050028	0.01	-0.126000		
	0.1	-0.047948	0.1	-0.115064	0.1	-0.047802	0.1	-0.121284		
$2p \rightarrow 1s$	0.5	-0.135115	0.5	-0.004699	0.5	-0.265101	0.5	-0.001122		
	1.0	-0.284395	1.0	-0.002698	1.0	-0.271693	1.0	-0.005325		
	2.5	-0.271292	2.5	-0.276510	2.5	-0.269729	2.5	-0.270111		
	0.01	1.062893	0.01	0.511654	0.01	1.062940	0.01	0.511243		
	0.1	1.059233	0.1	0.563033	0.1	1.061126	0.1	0.525528		
$2p \rightarrow 3d$	0.5	1.039334	0.5	1.058267	0.5	1.033436	0.5	1.037782		
	1.0	1.032612	1.0	1.035607	1.0	1.029282	1.0	1.028293		
	2.5	1.030470	2.5	1.030594	2.5	1.030324	2.5	1.030294		
	0.01	-0.637736	0.01	-0.306992	0.01	-0.637764	0.01	-0.306745		
	0.1	-0.635539	0.1	-0.337820	0.1	-0.636675	0.1	-0.315316		
$3d \rightarrow 2p$	0.5	-0.623600	0.5	-0.634960	0.5	-0.620061	0.5	-0.622669		
	1.0	-0.619567	1.0	-0.621364	1.0	-0.617569	1.0	-0.616975		
	2.5	-0.618282	2.5	-0.618356	2.5	-0.618194	2.5	-0.618176		
	0.01	1.358996	0.01	1.377113	0.01	1.358989	0.01	1.377140		
	0.1	1.358827	0.1	1.374730	0.1	1.358891	0.1	1.376182		
$3d \rightarrow 4f$	0.176	1.352618	0.15	1.372349	0.12602	1.354588	0.157	1.372370		
	0.1931	1.347244	0.255	1.364948	0.12638	1.354413	0.16724	1.369061		
	0.19462	1.346487	0.29949	1.354689	0.12671	1.354225	0.16812	1.368517		

Table 3. $f^{(1)}$ values for DHPWS and ECSCPWS for $r_c \rightarrow \infty$ and Z = 1, 2, using L = 1 and N = 300.

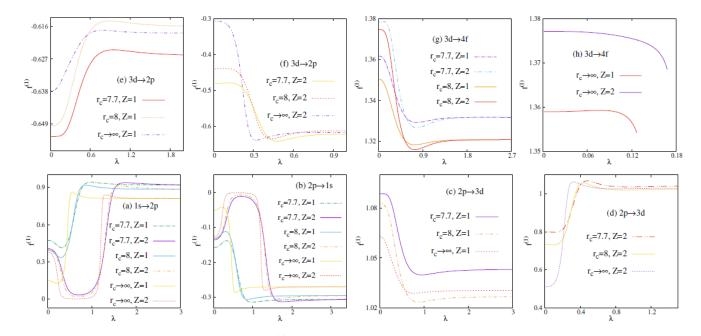


Figure 4. Plot of $f^{(1)}$ as function of λ in ECSCPWS potential for selected transitions mentioned in the panels, for Z = 1, 2. See text for details.

3.3. Polarizability

In this subsection now, we proceed to discuss $\alpha^{(1)}$ for 1s, 2p, 2s states. It can have (-)ve as well as (+)ve values. When emission predominates over absorption, we derive

(-)ve values. On the contrary, a (+)ve values indicates that, absorption contribution has overcome the respective emission part. For the ground 1*s* state, it is always (+)ve. However, for excited states, it can have either sign. Here, results are presented for 1*s*, 2*p*, 2*s* states involving $r_c = 7.7$, 8, infinity having Z values 1 and 2.

In Table 4, we have shown the results for $\alpha^{(1)}$ for these three states at $r_c = 7.7, 8$ and Z = 1, 2. Columns three to six represent DHPWS while ECSCPWS results are tabulated in columns seven to ten. At a given Z and r_c , in 1s state it always increases with λ . At a given r_c , these decrease with Z. Conversely, at a given Z, it increases with r_c . Interestingly, for 2s and 2p, the pattern behavior of $\alpha^{(1)}$ is not that straightforward. Depending upon the λ values it can have either a (-)ve or (+)ve sign. However, the absolute numerical values abate with Z and progress with r_c . Table 5 indicates $\alpha^{(1)}$ for both the plasmas in 1s, 2s, 2p states at $r_c \to \infty$ at Z = 1, 2. In 1s state, as usual it grows with a rise in λ . However, in the other two cases, we observe both (+)ve and (-)ve results.

To probe further, we have now plotted $\alpha^{(1)}$ as a function of λ at $r_c = 7.7, 8$ and infinity, keeping *Z* fixed at 1, 2. Figures 5 and 6 represent DHPWS and ECSCPWS cases, respectively. Panels (a,b) correspond to 1*s* state. Similarly, panels (c–e) give the plots for 2*p* state, and finally 2*s* results are produced in panels (f–i). It complements the conclusion discussed in Tables 4 and 5. However, for 2*s*, and 2*p* curves, one can observe discontinuities. This may appear due to a sign change in $\alpha^{(1)}$.

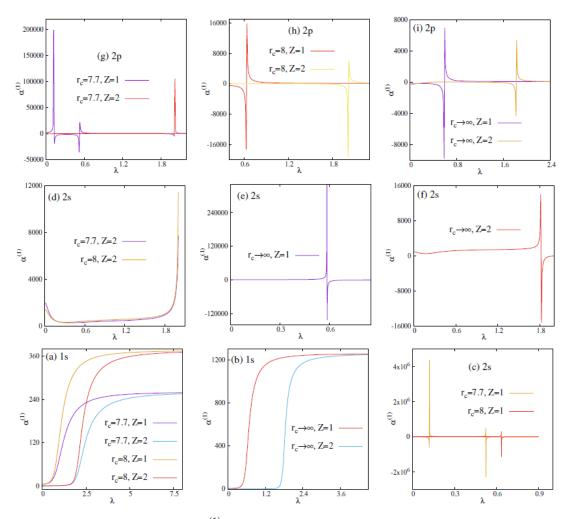


Figure 5. Plot of $\alpha^{(1)}$ as function of λ in DHPWS potential, for 1*s*, 2*s*, 2*p* states as mentioned in the panels, for Z = 1, 2. See text for details.

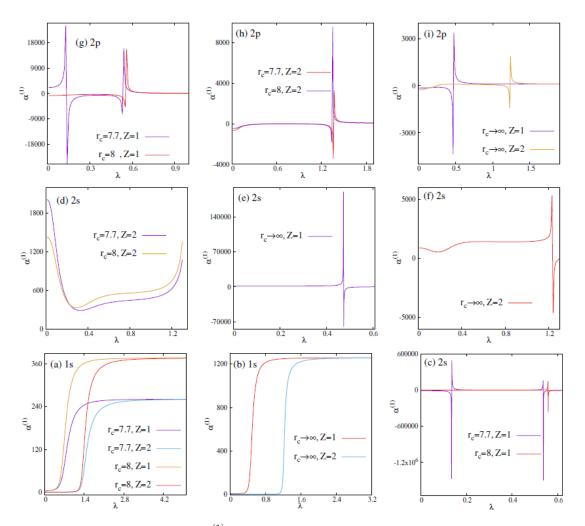


Figure 6. Plot of $\alpha^{(1)}$ as function of λ in ECSCPWS potential, for 1*s*, 2*s*, 2*p* states as mentioned in the panels, for Z = 1, 2. See text for details.

Table 4. $\alpha^{(1)}$ values for DHPWS and ECSCPWS for $r_c = 7.7 \& 8$ and Z = 1, 2, using L = 1 and N = 300.

			DHI	PWS		ECSCPWS					
State	λ	$r_{c} = 7.7$		$r_c =$	$r_c = 8$		7.7	$r_c = 8$			
		Z = 1	Z = 2	Z=1	Z = 2	Z=1	Z=2	Z=1	Z = 2		
	0.01	4.657831	0.28128622	4.746857	0.2812862	4.6554220	0.2812521	4.7442022	0.2812521		
	0.1	4.881931	0.28451405	4.994924	0.2845141	4.7251882	0.2817758	4.8232375	0.2817759		
1.	0.5	12.2287	0.35794112	14.6516	0.3579433	17.04331	0.3321934	24.00875	0.3321963		
1s	1.0	78.7749	0.69849914	140.048	0.6990358	202.0018	1.1380112	320.2554	1.1591198		
	2.5	230.696	128.19895	345.626	226.2246	259.3304	251.0688	375.0790	367.0643		
	3.0	240.868	187.73712	356.253	299.8536	260.2497	256.3160	375.9265	372.1057		
	0.01	-6323.6041	1974.66567	2449.20791	1407.62883	-6259.74897	2014.6251	2455.03251	1427.48523		
	0.1	-25,299.096	762.542243	2096.11187	671.915445	-12,087.9810	1214.6507	2197.55093	975.180845		
2s	0.5	18,546.933	297.184946	2569.87340	369.786944	4830.94856	368.81438	2570.99350	481.397967		
25	1.0	-252.97113	421.447127	-232.042760	527.012512	-26.4762447	481.38339	-9.29681306	592.581494		
	2.5	9.5211800	-128.377389	18.4890829	-86.8752095	29.6816393	21.677927	36.7365367	29.6077279		
	3.0	16.629850	-29.6973425	24.7934626	-13.1804006	30.8831256	27.068895	37.7878081	34.3689306		
	0.01	2191.410	-643.03504	-702.8776	-452.1602	2170.076	-656.3755	-704.8910	-458.8075		
	0.1	8520.618	-237.05905	-579.3616	-204.1988	4114.992	-388.9010	-615.7853	-306.8603		
2	0.5	-6061.053	-24.508518	-694.8934	-13.59247	-1473.332	-1.579597	-678.1659	9.116706		
2p	1.0	204.2574	-8.8332529	219.5863	-0.670906	100.0618	-6.121894	97.77017	-1.240847		
	2.5	79.78501	152.51948	81.67296	148.6793	67.74707	71.51052	70.12450	73.50398		
	3.0	75.37053	102.96430	77.42353	103.0182	67.26899	69.03491	69.71802	71.31396		

CLAR		DH	IPWS		ECSCPWS				
State	λ	Z = 1	λ	Z = 2	λ	Z = 1	λ	Z = 2	
	0.01	5.041120	0.01	0.2812863	0.01	5.0373245	0.01	0.2812522	
	0.1	5.405572	0.1	0.2845141	0.1	5.1638458	0.1	0.2817760	
1s	0.5	71.4353	0.5	0.3579454	0.5	553.3792	0.5	0.3321994	
15	1.0	1076.49	1.0	0.7000504	1.0	1241.072	1.0	1.2523499	
	2.5	1242.28	2.5	1183.049	2.5	1257.825	2.5	1254.207	
	3.0	1247.93	3.0	1220.684	3.0	1258.140	3.0	1256.377	
	0.01	1480.865	0.01	871.382822	0.01	1480.571	0.01	877.9676	
	0.1	1507.894	0.1	578.058339	0.1	1497.317	0.05	845.6145	
2s	0.3	1720.036	0.5	1060.98797	0.2	1587.219	0.09	738.4854	
28	0.5	2721.953	1.0	1338.07651	0.3	1771.873	0.3	940.9011	
	0.7	-326.1830	1.5	1503.41076	0.5	-1276.650	0.7	1404.159	
	0.9	23008.31	2.0	-23.222516	0.6	259.9035	1.3	-65.30549	
	0.01	-150.7481	0.01	-262.0658419	0.01	-150.9188	0.01	-264.3678	
	0.1	-139.2984	0.1	-152.6892619	0.1	-140.9449	0.1	-201.3010	
212	0.5	-443.5363	0.5	69.93496507	0.5	786.5248	0.5	87.43362	
2p	1.0	168.1365	1.0	64.90555224	1.0	114.3632	1.0	55.87104	
	2.5	111.5520	2.5	133.2633406	2.5	106.2537	2.5	107.5945	
	3.0	109.6328	3.0	119.4094711	3.0	106.1153	3.0	106.7672	

Table 5. $\alpha^{(1)}$ values for DHPWS and ECSCPWS for $r_c \rightarrow \infty$ and Z = 1, 2, using L = 1 and N = 300.

4. Conclusions

Multi-pole oscillator strength and polarizability are estimated for H-like plasmas inside a fullerene cavity under high pressure and with special emphasis on excited states. The desired confinement condition has been imposed primarily by trapping the system under a endohedral cavity. Illustrative calculations have been undertaken for 1*s*, 2*s*, 2*p*, 3*d* states. Negative values of $f^{(1)}$ and $\alpha^{(1)}$ are reported here for certain excited states. The qualitative behavior of $\alpha_{1s}^{(1)}$ does not change with r_c or *Z*. Moreover, $\lambda^{(c)}$ has been studied in a free condition using S_r . A thorough analysis reveals that, under a fullerene cavity 1*s*, 2*p*, 3*d* states will never be deleted. However, for other states, at $\lambda^{(c)}$, S_r jumps suddenly indicating a first-order phase transition. A detailed inspection of $f^{(k)}$ and $\alpha^{(k)}$ in many-electron systems under confinement would throw some light on their understanding. Investigation of several other properties like the photo-ionization cross-section, the mean excitation energy, and the electronic stopping cross-section may also be undertaken in future.

Author Contributions: Conceptualization, N.M.; Formal analysis, N.M.; Investigation, N.M.; Resources, A.K.R.; Data curation, S.C.; Writing–original draft, N.M.; Writing—review and editing, S.C. and A.K.R.; Supervision, A.K.R.; Funding acquisition, A.K.R. All authors have read and agreed to the published version of the manuscript.

Funding: This research was funded by SERB-DST, India (sanction order: CRG/2019/000293) and CSIR, New Delhi (grant number: 01(3027)/21/EMR-II).

Data Availability Statement: Data will be available on request.

Acknowledgments: The authors thank two anonymous referees for their constructive comments.

Conflicts of Interest: The authors declare no conflict of interest.

References

- 1. Suryanarayana, D.; Weil, J.A. On the hyperfine splitting of the hydrogen atom in a spherical box. *J. Chem. Phys.* **1976**, 64, 510.[CrossRef]
- 2. Ley-Koo, E.; Rubinstein, S. The hydrogen atom inside boxes with paraboloidal surfaces. J. Chem. Phys. 1980, 73, 887. [CrossRef]
- 3. Kilcoyne, A.L.D.; Aguilar, A.; Müller, A.; Schippers, S.; Cisneros, C.; Alna'Washi, G.; Aryal, N.B.; Baral, K.K.; Esteves, D.A.; Thomas, C.M.; et al. Confinement resonances in photoionization of *Xe*@*C*⁺₆₀. *Phys. Rev. Lett.* **2010**, *105*, 213001. [CrossRef]

- 4. Ndengué, S.A.; Motapon, O. Electric response of endohedrally confined hydrogen atoms. J. Phys. B At. Mol. Opt. Phys. 2008, 41, 045001. [CrossRef]
- 5. Motapon, O.; Ndengué, S.A.; Sen, K.D. Static and dynamic dipole polarizabilities and electron density at origin: Ground and excited states of hydrogen atom confined in multiwalled fullerenes. *Int. J. Quantum Chem.* **2011**, *111*, 4425. [CrossRef]
- 6. Benjamin, S.C.; Ardavan, A.; Briggs, G.A.D.; Britz, D.A.; Gunlycke, D.; Jefferson, J.; Jones, M.A.G.; Leigh, D.F.; Lovett, B.W.; Khlobystov, A.N.; et al. Towards a fullerene-based quantum computer. *J. Phys. Condens. Matt.* **2006**, *18*, S867. [CrossRef]
- Liu, Z.; Dong, B.W.; Meng, H.B.; Xu, M.X.; Wang, T.S.; Wang, B.W.; Wang, C.R.; Jiang, S.D.; Gao, S. Qubit crossover in the Endohedral fullerene Sc₃C₂@C₈₀. Chem. Sci. 2018, 9, 457. [CrossRef]
- 8. Yang, W.L.; Xu, Z.Y.; Wei, H.; Feng, M.; Suter, D. Quantum-information-processing architecture with endohedral fullerenes in a carbon nanotube *Phys. Rev. A* 2010, *81*, 032303. [CrossRef]
- 9. Harneit, W. Fullerene-based electron-spin quantum computer. Phys. Rev. A 2002, 65, 032322. [CrossRef]
- 10. Ross, R.B.; Cardona, C.M.; Guldi, D.M.; Sankaranarayanan, S.G.; Reese, M.O.; Kopidakis, N.; Peet, J.; Walker, B.; Bazan, G.C.; Van Keuren, E.; et al. Endohedral fullerenes for organic photovoltaic devices. *Nat. Mater* **2009**, *8*, 208. [CrossRef]
- 11. Ornes, S. Core Concept: Quantum dots. Proc. Natl. Acad. Sci. USA 2016, 113, 2796. [CrossRef] [PubMed]
- 12. Nishikawa, K.; Wakatani, M. Plasma Physics: Basic Theory with Fusion Applications. In *Plasma Physics: Basic Theory with Fusion Applications*; Springer: Berlin/Heidelberg, Germany, 2010.
- 13. Pupysheva, O.V.; Farajian, A.A.; Yakobson, B.I. Fullerene nanocage capacity for hydrogen storage. *Nano Lett.* **2008**, *8*, 767. [CrossRef] [PubMed]
- 14. Shinohara, H. Endohedral metallofullerenes. Rep. Prog. Phys. 2000, 63, 843. [CrossRef]
- 15. Kroto, H.W.; Heath, J.R.; O'Brien, S.C.; Curl, R.F.; Smalley, R.E. C60: Buckminsterfullerene. Nature 1985, 318, 162. [CrossRef]
- 16. Amusia, M.Y.; Baltenkov, A.S.; Becker, U. Strong oscillations in the photoionization of 5s electrons in *Xe*@C₆₀ endohedral atoms. *Phys. Rev. A* **2000**, *62*, 012701. [CrossRef]
- 17. Patil, S.H.; Sen, K.D.; Varshni, Y.P. Alkali atoms confined to a sphere and to a fullerene cage. Can. J. Phys. 2005, 83, 919. [CrossRef]
- 18. Kurotobi, K.; Murata, Y. A single molecule of water encapsulated in fullerene C₆₀. Science 2011, 333, 613. [CrossRef]
- Amusia, M.Y.; Chernysheva, L.V.; Dolmatov, V.K. Confinement and correlation effects in the *Xe*@C₆₀ generalized oscillator strengths. *Phys. Rev. A* 2011, *84*, 063201. [CrossRef]
- 20. Connerade, J.P.; Dolmatov, V.K.; Manson, S.T. A unique situation for an endohedral metallofullerene. *J. Phys. B At. Mol. Opt. Phys.* **1999**, *32*, L395. [CrossRef]
- Dolmatov, V.K.; Amusia, M.Y.; Chernysheva, L.V. Electron elastic scattering off A@C₆₀: The role of atomic polarization under confinement. *Phys. Rev. A* 2015, *92*, 042709. [CrossRef]
- Dolmatov, V.K.; Manson, S.T. Photoionization of atoms encapsulated in endohedral ions A@C₆₀±z. Phys. Rev. A 2006, 73, 013201. [CrossRef]
- Moretto-Capelle, P.; Bordenave-Montesquieu, D.; Rentenier, A.; Bordenave-Montesquieu, A. Interaction of protons with the C₆₀ molecule: Calculation of deposited energies and electronic stopping cross sections (v≤5 au). *J. Phys. B At. Mol. Opt. Phys.* 2001, 34, L611. [CrossRef]
- Martínez-Flores, C. Shannon entropy and Fisher information for endohedral confined one-and two-electron atoms. *Phys. Lett. A* 2021, 386, 126988. [CrossRef]
- 25. Martínez-Flores, C.; Cabrera-Trujillo, R. Derived properties from the dipole and generalized oscillator strength distributions of an endohedral confined hydrogen atom. *J. Phys B At. Mol. Opt. Phys.* **2018**, *51*, 055203. [CrossRef]
- Dolmatov, V.K.; Baltenkov, A.S.; Connerade, J.P.; Manson, S.T. Structure and photoionization of confined atoms. *Radiat. Phys. Chem.* 2004, 70, 417. [CrossRef]
- 27. Nascimento, E.M.; Prudente, F.V.; Guimarães, M.N.; Maniero, A.M. A study of the electron structure of endohedrally confined atoms using a model potential. *J. Phys. B At. Mol. Opt. Phys.* **2010**, *44*, 015003. [CrossRef]
- Lin, C.Y.; Ho, Y.K. Photoionization of atoms encapsulated by cages using the power-exponential potential. J. Phys. B At. Mol. Opt. Phys. 2012, 45, 145001. [CrossRef]
- 29. Bates, D.; Bederson, B. Advances in Atomic and Molecular Physics; Academic Press: Cambridge, MA, USA, 1989; Volume 25.
- 30. Soylu, A. Plasma screening effects on the energies of hydrogen atom. *Phys. Plasmas* 2012, 19, 072701. [CrossRef]
- Bahar, M.K.; Soylu, A. The hydrogen atom in plasmas with an external electric field. *Phys. Plasmas* 2014, 21, 092703. [CrossRef]
 Paul, S.; Ho, Y.K. Hydrogen atoms in Debye plasma environments. *Phys. Plasmas* 2009, 16, 063302. [CrossRef]
- 33. Bahar, M.K.; Soylu, A.; Poszwa, A. The hulthén potential model for hydrogen atoms in debye plasma. *IEEE Trans. Plasma Sci.* **2016**, 44, 2297. [CrossRef]
- 34. Jung, Y.D. Semiclassical transition probabilities for the electron-impact excitation of hydrogenic ions in dense plasmas. *Phys. Plasmas* **1995**, *2*, 332. [CrossRef]
- 35. Jung, Y.D.; Yoon, J.S. Plasma-screening effects on semiclassical ionization probabilities for the electron-impact ionization of hydrogenic ions in dense plasmas. *J. Phys. B At. Mol. Opt. Phys.* **1996**, *29*, 3549. [CrossRef]
- 36. Saha, B.; Mukherjee, P.K. Effect of Debye plasma on the structural properties of compressed positronium atom. *Phys. Lett. A* 2002, 302, 105. [CrossRef]
- Qi, Y.Y.; Wang, J.G.; Janev, R.K. Bound-bound transitions in hydrogenlike ions in Debye plasmas. *Phys. Rev. A* 2008, 78, 062511. [CrossRef]

- Qi, Y.Y.; Wang, J.G.; Janev, R.K. Static dipole polarizability of hydrogenlike ions in Debye plasmas. *Phys. Rev. A* 2009, *80*, 032502.
 [CrossRef]
- 39. Qi, Y.Y.; Wu, Y.; Wang, J.G.; Qu, Y.Z. The generalized oscillator strengths of hydrogenlike ions in Debye plasmas. *Phys. Plasmas* **2009**, *16*, 023502. [CrossRef]
- 40. Das, M. Transition energies and polarizabilities of hydrogen like ions in plasma. Phys. Plasmas 2012, 19, 092707. [CrossRef]
- 41. Kang, S.; Yang, Y.C.; He, J.; Xiong, F.Q.; Xu, N. The hydrogen atom confined in both Debye screening potential and impenetrable spherical box. *Cent. Eur. J. Phys.* **2013**, *11*, 584. [CrossRef]
- Gutierrez, F.A.; Diaz-Valdes, J. Effects of non-spherical screening for inelastic electron-ion scattering. J. Phys. B At. Mol. Opt. Phys. 1994, 27, 593. [CrossRef]
- 43. Yoon, J.S.; Jung, Y.D. Spherical versus nonspherical plasma-screening effects on semiclassical electron–ion collisional excitations in weakly coupled plasmas. *Phys. Plasmas* **1996**, *3*, 3291. [CrossRef]
- 44. Paul, S.; Ho, Y.K. Three-photon transitions in the hydrogen atom immersed in Debye plasmas. *Phys. Rev. A* 2009, *79*, 032714. [CrossRef]
- 45. Paul, S.; Ho, Y.K. Two-photon transitions in hydrogen atoms embedded in weakly coupled plasmas. *Phys. Plasmas* **2008**, 15, 073301. [CrossRef]
- Zan, L.R.; Jiao, L.G.; Ma, J.; Ho, Y.K. Information-theoretic measures of hydrogen-like ions in weakly coupled Debye plasmas. *Phys. Plasmas* 2017, 24, 122101. [CrossRef]
- 47. Bassi, M.; Baluja, K.L. Polarizability of screened Coulomb potential. Indian J. Phys. 2012, 86, 961. [CrossRef]
- 48. Lin, C.Y.; Ho, Y.K. Effects of screened Coulomb (Yukawa) and exponential-cosine-screened Coulomb potentials on photoionization of H and He⁺ . *Eur. Phys. J. D* 2010, *57*, 21. [CrossRef]
- 49. Lam, C.S.; Varshni, Y.P. Bound eigenstates of the exponential cosine screened coulomb potential. *Phys. Rev. A* 1972, *6*, 1391. [CrossRef]
- 50. Lai, C.S. Energies of the exponential cosine screened Coulomb potential. Phys. Rev. A 1982, 26, 2245. [CrossRef]
- 51. Dutt, R.; Mukherji, U.; Varshni, Y.P. Energy levels and oscillator strengths for the exponential-cosine screened Coulomb potential in the shifted large-dimension expansion theory. *J. Phy. B At. Mol. Phys.* **1986**, *19*, 3411. [CrossRef]
- 52. Bayrak, O.; Boztosun, I. Application of the asymptotic iteration method to the exponential cosine screened Coulomb potential. *Int. J. Quantum Chem.* **2007**, 107, 1040. [CrossRef]
- 53. Singh, D.; Varshni, Y.P. Accurate eigenvalues and oscillator strengths for the exponential-cosine screened Coulomb potential. *Phys. Rev. A* **1983**, *28*, 2606. [CrossRef]
- 54. Paul, S.; Ho, Y.K. Solution of the generalized exponential cosine screened Coulomb potential. *Comput. Phys. Commun.* 2011, 182, 130. [CrossRef]
- 55. Nasser, I.; Abdelmonem, M.S.; Abdel-Hady, A. J-Matrix approach for the exponential-cosine-screened Coulomb potential. *Phys. Script.* **2011**, *84*, 045001. [CrossRef]
- Qi, Y.Y.; Wang, J.G.; Janev, R.K. Bound-bound transitions in hydrogen-like ions in dense quantum plasmas. *Phys. Plasmas* 2016, 23, 073302. [CrossRef]
- 57. Roy, A.K. Studies on some exponential-screened coulomb potentials. Int. J. Quantum Chem. 2013, 113, 1503. [CrossRef]
- 58. Lai, H.F.; Lin, Y.C.; Lin, C.Y.; Ho, Y.K. Bound-state energies, oscillator strengths, and multipole polarizabilities for the hydrogen atom with exponential-cosine screened coulomb potentials. *Chin. J. Phys.* **2013**, *51*, 73.
- Kuganathan, N.; Arya, A.K.; Rushton, M.J.D.; Grimes, R.W. Trapping of volatile fission products by C₆₀. Carbon 2018, 132, 477.
 [CrossRef]
- 60. Brocławik, E.; Eilmes, A. Density functional study of endohedral complexes *M*@C₆₀ (M=Li, Na, K, Be, Mg, Ca, La, B, Al): Electronic properties, ionization potentials, and electron affinities. *J. Chem. Phys.* **1998**, *108*, 3498. [CrossRef]
- 61. Kikuchi, K.; Kobayashi, K.; Sueki, K.; Suzuki, S.; Nakahara, H.; Achiba, Y.; Tomura, K.; Katada, M. Encapsulation of radioactive ¹⁵⁹Gd and ¹⁶¹Tb atoms in fullerene cages. J. Am. Chem. Soc. **1994**, 116, 9775. [CrossRef]
- 62. Martínez-Flores, C.; Cabrera-Trujillo, R. Dipole and generalized oscillator strength derived electronic properties of an endohedral hydrogen atom embedded in a Debye-Hückel plasma. *Matter Radiat. Extreme* **2018**, *3*, 227. [CrossRef]
- 63. Mukherjee, N.; Patra, C.N.; Roy, A.K. Confined hydrogenlike ions in plasma environments. *Phys. Rev. A* 2021, 104, 012803. [CrossRef]
- 64. Roy, A.K. Studies on bound-state spectra of Manning–Rosen potential. Mod. Phys. Lett. A 2014, 29, 1450042. [CrossRef]
- 65. Roy, A.K. Confinement in 3D polynomial oscillators through a generalized pseudospectral method. *Mod. Phys. Lett. A* 2014, 29, 1450104. [CrossRef]
- 66. Roy, A.K. Ro-vibrational spectroscopy of molecules represented by a Tietz–Hua oscillator potential. *J. Math. Chem.* **2014**, *52*, 1405. [CrossRef]
- 67. Mukherjee, N.; Roy, A.K. Quantum mechanical virial-like theorem for confined quantum systems. *Phys. Rev. A* 2019, *99*, 022123. [CrossRef]
- 68. Mukherjee, N.; Roy, A.K. Analysis of Compton profile through information theory in H-like atoms inside impenetrable sphere. *J. Phys. B: At. Mol. Opt. Phys.* **2020**, *53*, 235002. [CrossRef]
- 69. Zhu, L.; He, Y.Y.; Jiao, L.G.; Wang, Y.C.; Ho, Y.K. Revisiting the generalized pseudospectral method: Radial expectation values, fine structure, and hyperfine splitting of confined atom. *Int. J. Quantum Chem.* **2020**, *120*, e26245. [CrossRef]

- 70. Ghoshal, A.; Ho, Y.K. Photodetachment of H⁻ in dense quantum plasmas. *Phys. Rev. E* 2010, 81, 016403. [CrossRef]
- Xu, Y.B.; Tan, M.Q.; Becker, U. Oscillations in the photoionization cross section of C₆₀. *Phys. Rev. Lett.* **1996**, *76*, 3538. [CrossRef]
 Dolmatov, V.K.; King, J.L.; Oglesby, J.C. Diffuse versus square-well confining potentials in modelling A@C₆₀ atoms. *J. Phys. B At.*
- Mol. Opt. Phys. **2012**, 45, 105102. [CrossRef] 73. Connerade, I.P.: Dolmatov, V.K.: Lakshmi, P.A.: Manson, S.T. Electron structure of endohedrally confined atoms: Atomic hydrogen
- 73. Connerade, J.P.; Dolmatov, V.K.; Lakshmi, P.A.; Manson, S.T. Electron structure of endohedrally confined atoms: Atomic hydrogen in an attractive shell. *J. Phys. B At. Mol. Opt. Phys.* **1999**, *32*, L239. [CrossRef]
- Hasoğlu, M.F.; Zhou, H.L.; Manson, S.T. Correlation study of endohedrally confined alkaline-earth-metal atoms A@C₆₀. Phys. Rev. A 2016, 93, 022512. [CrossRef]
- 75. Puska, M.J.; Nieminen, R.M. Photoabsorption of atoms inside C₆₀. Phys. Rev. A 1993, 47, 1181. [CrossRef] [PubMed]
- Madjet, M.E.; Chakraborty, H.S.; Rost, J.M.; Manson, S.T. Photoionization of C₆₀: A model study. J. Phys B At. Mol. Opt. Phys. 2008, 41, 105101. [CrossRef]
- 77. Yan, Z.C.; Babb, J.F.; Dalgarno, A.; Drake, G.W.F. Variational calculations of dispersion coefficients for interactions among H, He, and Li atoms. *Phys. Rev. A* **1996**, *54*, 2824. [CrossRef]
- Luyckx, R.; Coulon, P.H.; Lekkerkerker, H.N.W. Dispersion interaction between helium atoms. *Chem. Phys. Lett.* 1977, 48, 187.
 [CrossRef]
- 79. Bartolotti, L.J. Oscillator strength sum rule and the hydrodynamic analogy to quantum mechanics. *Chem. Phys. Lett.* **1979**, *60*, 507. [CrossRef]
- 80. Mukherjee, N.; Roy, A.K. Information-entropic measures in free and confined hydrogen atom. *Int. J. Quantum Chem.* 2018, 118, e25596. [CrossRef]
- Estanón, C.R.; Aquino, N.; Puertas-Centeno, D.; Dehesa, J.S. Two-dimensional confined hydrogen: An entropy and complexity approach. Int. J. Quantum Chem. 2020, 120, e26192. [CrossRef]
- 82. Jiao, L.G.; Zan, L.R.; Zhang, Y.Z.; Ho, Y.K. Benchmark values of Shannon entropy for spherically confined hydrogen atom. *Int. J. Quantum Chem.* **2017**, *117*, e25375. [CrossRef]
- 83. Salazar, S.J.C.; Laguna, H.G.; Dahiya, B.; Prasad, V.; Sagar, R.P. Shannon information entropy sum of the confined hydrogenic atom under the influence of an electric field. *Eur. Phys. J. D* **2021**, *75*, 127. [CrossRef]

Disclaimer/Publisher's Note: The statements, opinions and data contained in all publications are solely those of the individual author(s) and contributor(s) and not of MDPI and/or the editor(s). MDPI and/or the editor(s) disclaim responsibility for any injury to people or property resulting from any ideas, methods, instructions or products referred to in the content.