



Article

# Influence of f Electrons on the Electronic Band Structure of Rare-Earth Nickelates

Andrzej Ptok <sup>1,\*</sup>, Surajit Basak <sup>1</sup>, Przemysław Piekarz <sup>1</sup> and Andrzej M. Oleś <sup>2,3</sup>

- <sup>1</sup> Institute of Nuclear Physics, Polish Academy of Sciences, W. E. Radzikowskiego 152, 31342 Kraków, Poland
- Max Planck Institute for Solid State Research, Heisenbergstrasse 1, 70569 Stuttgart, Germany
- Institute of Theoretical Physics, Jagiellonian University, Profesora Stanisława Łojasiewicza 11, 30348 Kraków, Poland
- \* Correspondence: aptok@mmj.pl

**Abstract:** Recently, superconductivity was discovered in the infinite layer of hole-doped nickelates NdNiO<sub>2</sub>. Contrary to this, superconductivity in LaNiO<sub>2</sub> is still under debate. This indicates the crucial role played by the f electrons on the electronic structure and the pairing mechanism of infinite-layer nickelates. Here, we discuss the role of the electron correlations in the f electron states and their influence on the electronic structure. We show that the lattice parameters are in good agreement with the experimental values, independent of the chosen parameters within the DFT+U approach. Increasing Coulomb interaction U tends to shift the f states away from the Fermi level. Surprisingly, independently of the position of f states with respect to the Fermi energy, these states play an important role in the electronic band structure, which can be reflected in the modification of the NdNiO<sub>2</sub> effective models.

**Keywords:** *f* electrons; rare earth nickelates; electronic properties



Citation: Ptok, A.; Basak, S.; Piekarz, P.; Oleś, A.M. Influence of f Electrons on the Electronic Band Structure of Rare-Earth Nickelates. Condens. Matter 2023, 8, 19. https://doi.org/10.3390/condmat8010019

Academic Editors: Ali Gencer, Annette Bussmann-Holder, J. Javier Campo Ruiz and Valerii Vinokur

Received: 31 December 2022 Revised: 29 January 2023 Accepted: 6 February 2023 Published: 8 February 2023



Copyright: © 2023 by the authors. Licensee MDPI, Basel, Switzerland. This article is an open access article distributed under the terms and conditions of the Creative Commons Attribution (CC BY) license (https://creativecommons.org/licenses/by/4.0/).

## 1. Introduction

Recently, superconductivity was reported in hole-doped infinite-layer nickelate  $NdNiO_2$  at 9–15 K, in thin-film samples grown on  $SrTiO_3$  [1–3]. Contrary to the thin layers, the bulk  $NdNiO_2$  does not exhibit superconductivity [4]. Superconductivity was also reported in hole doped  $PrNiO_2$  [5,6], while its occurrence in LaNiO<sub>2</sub> is still under debate [1,7].

These observations renewed interest in the pairing mechanism and the role played by the f electrons in rare-earth nickelates [8]. It was established recently that, depending on the interactions in a two-band model for infinite-layer superconductors [9], pairing with s-wave or d-wave symmetry is possible [10]. In this context, several theoretical studies of NdNiO<sub>2</sub> were performed based on density functional theory (DFT) [11–19], DFT including correlation on mean field level (DFT+U) [19–23], or combination of DFT and dynamical mean-field theory (DFT+DMFT) [18,23–31] approaches.

The long range magnetic order has not been reported experimentally (in achievable temperatures). Nevertheless, recent experiments show the existence of magnetic correlations in LaNiO $_2$  [32] and magnetic and charge instabilities in NdNiO $_2$  [33–35]. The observed charge density wave (CDW), with the same in-plane wavevector (1/3,0) for Nd 5d and Ni 3d orbitals, disappears when superconductivity emerges in doped NdNiO $_2$  [34]. Similarly, for LaNiO $_2$ , the CDW is characterized by incommensurate wavevector, and under doping the charge order diminishes and its wavevector shifts towards the commensurate order [36]. Such results suggest the existence of charge order and its potential interplay with antiferromagnetic fluctuations and superconductivity in infinite-layer nickelates.

The modern computational methods based on DFT require an approximate treatment of the electron exchange and correlation interactions. Typically, the available exchange-correlation functional within the local density approximation (LDA) or generalized gradient approximation (GGA) works correctly for several different types of atoms. However,

Condens, Matter 2023, 8, 19 2 of 10

rare-earth metals with localized f electrons require special treatment. Generally, the GGA functionals improve the obtained results compared to the LDA calculations [37,38]. We remark that a good agreement with the experimental data is obtained only when self-interaction corrections or local Coulomb interactions between electrons are taken into account [39–41].

Good accuracy can be found within DFT+U schemes, where the Hubbard interaction ( $U_{eff} = U - J$ , with on-site Coulomb interactions U and on-site exchange Hund's interaction J) is treated in a mean-field manner, while the obtained results can strongly depend on the used free parameters: U and J [42]. In the literature, several sets of parameters in DFT+U were used for Nd, for example,  $U_{Nd} = 4.8$  eV and  $J_{Nd} = 0.6$  eV estimated from constrained random-phase approximation [43];  $U_{Nd} = 6.76$  eV and  $J_{Nd} = 0.76$  eV used for the described Nd atom deposited on graphene [44];  $U_{eff} = 6$  eV for the study of the Nd cluster evolution [45];  $U_{eff} = 7.5$  eV to reproduce the experimental gap in neodymium gallate (NdGaO<sub>3</sub>) [46]. These values cover the expected range, while  $U_{eff} = 10$  eV, used for the description of NdNiO<sub>2</sub> [14], we consider too large. The range of used parameters raises the question of not only the role of the f electron in the electronic properties but also the realistic parameters describing correlation in rare-earth nickelates.

In this paper, we try to respond to this problem. Using the DFT(+U) calculation, we studied the lattice parameters. For different sets of U and J, we discuss the electronic properties, focusing on the density of states and the location of the f electronic states. This paper is organized as follows. Details of the techniques used are presented in Section 2. Next, in Section 3, we present and discuss our theoretical results. Finally, a brief summary is presented in Section 4.

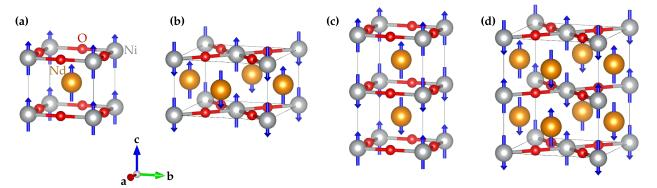
#### 2. Calculation Details

The first-principles DFT calculations were performed using the projector augmented-wave (PAW) potentials [47] implemented in the *Vienna Ab initio Simulation Package* (VASP) code [48–50]. The exchange-correlation energy appearing in the Kohn–Sham equation was evaluated within the GGA, using the Perdew, Burke, and Ernzerhof (PBE) parameterization [51]. During calculations, we used the recommended pseudopotentials with the electronic configuration [He] $2s^22p^4$  for O, [Ar] $3d^84s^2$  for Ni, while for Nd configurations [Pd+4 $f^3$ ] $5s^25p^65d^16s^2$  or [Pd] $5s^25p^64f^35d^16s^2$ , for the f electrons treated as the core or the valence states, respectively. Unless stated otherwise, the f electrons were treated as valence electrons. The energy cutoff was set to 800 eV. The correlation effects were introduced within DFT+U, proposed by Dudarev et al. [52]. To avoid problems with calculation convergence, within the DFT+U, the spin–orbit coupling was not included.

In our study, we focused on the roles of the f electrons (for different  $U_{Nd}$  values). To avoid too many free parameters, we set  $U_{Ni} = 5.0$  eV,  $J_{Ni} = 0.5$  eV,  $J_{Nd} = 0.7$  eV, which were close to the ones used in earlier studies [13,19–21,53–55].

In our investigation, we studied systems with different types of magnetic order (see Figure 1): non-magnetic (NM, not shown), ferromagnetic (FM), A-type antiferromagnetic (A-AFM), C-type antiferromagnetic (C-AFM), and G-type antiferromagnetic (G-AFM). The NM and FM unit cells containing one formula unit were initially optimized with the  $10 \times 10 \times 8$  k-point grid. For the A-AFM unit cell, built as a  $1 \times 1 \times 2$  supercell and containing two formula units, a  $10 \times 10 \times 4$  k-grid was used. Similarly, the C-AFM unit cell is related to the  $\sqrt{2} \times \sqrt{2} \times 1$  supercell containing two formula units—here the  $7 \times 7 \times 8$  k-grid was used. Finally, the G-AFM unit cell (related to the  $\sqrt{2} \times \sqrt{2} \times 2$  supercell and containing four formula units) was optimized with the  $7 \times 7 \times 4$  k-grid. In all of the cases, the k-grid in the Monkhorst–Pack scheme [56] was used. As the convergence condition of an optimization loop, we took the energy differences of  $10^{-5}$  eV and  $10^{-7}$  eV for ionic and electronic degrees of freedom, respectively.

Condens. Matter 2023, 8, 19 3 of 10



**Figure 1.** Phases of NdNiO<sub>2</sub> with magnetic order discussed in the paper: (a) ferromagnetic (FM); (b) C-type antiferromagnetic (C-AFM); (c) A-type antiferromagnetic (A-AFM); and (d) G-type antiferromagnetic (G-AFM). The magnetic states follow from the orientation of Ni-spins (at gray balls).

## 3. Results and Discussion

## 3.1. Crystal Structure

The bulk NdNiO<sub>2</sub> crystallizes in the P4/mmm symmetry (space group No. 123) [57]. The atoms are located in the high symmetry Wyckoff positions: Ni 1a(0, 0, 0), O 1d(0, 1/2, 0), and Nd 2f(1/2, 1/2, 1/2). Experimentally, the average values of lattice constants are a = 3.920 Å and c = 3.275 Å (the lattice constants obtained by minimization of magnetic structures for increasing values of  $U_{Nd}$  are collected in Table 1) [57–59].

As we can see, the obtained lattice parameters a and c agree pretty well with the experimental results, independent of the values of U and J parameters taken at Ni and Nd ions, respectively. In this context, the crystal structure cannot be used as an argument to set some specific values of U and J within DFT calculations.

## 3.2. Magnetic Ground State

The energies of different magnetic orders are also collected in Table 1. For each configuration, the magnetic ground state is marked by a bold number in the energy column. As we can see, for the calculation without the local interactions within the GGA PBE scheme, the magnetic ground state is incorrectly predicted as having FM order. However, when Coulomb interactions are included in a more realistic DFT+U picture, the magnetic ground state is always given as C-AFM phase (which is in agreement with the previous study [60]). In Figure 2, we present the DOS for magnetic states up to the case with strong Coulomb interaction  $U_{Nd} = 9.0$  eV and  $J_{Nd} = 0.7$  eV, which we take as an upper limit of  $U_{Nd}$ . Close to  $U_{Nd} = 9$  eV, the energies of C-AFM and G-AFM phases are nearly degenerate.

For all the assumed parameters, the magnetic moments of Nd (from f electronic states) appear to be close to 3  $\mu_B$  but the dependence on  $U_{Nd}$  is weak. Contrary to this, the Ni magnetic moments strongly depend on the assumed magnetic order and on the used Kanamori parameters to describe the Coulomb interactions (U and U) at Ni ions. For example, for weak interactions (i.e., small values of  $U_{Nd}$ ), the Ni magnetic moment is equal to zero for the G-AFM configuration (see Table 1). Increasing  $U_{Ni}$  leads to the stabilization of Ni magnetic moments, stemming from one hole states, around 1  $\mu_B$ . The obtained Ni magnetic moments are comparable to the ones previously reported for NdNiO<sub>2</sub> [20], and are mostly twice as large as those observed in LaNiO<sub>2</sub> [61] (for similar Hubbard-like parameters assumed on Ni ions).

*Condens. Matter* **2023**, *8*, 19 4 of 10

**Table 1.** Comparison of the predicted  $NdNiO_2$  system parameters. Bolded energies denote the magnetic ground states for given sets of interaction parameters.

Phase	Lattice (	Constant (Å) c	E (eV/f.u.)	$\mu_{Nd} (\mu_B)$	$\mu_{Ni}$ ( $\mu_B$ )
		Experime	ental values		
Ref. [57]	3.919	3.307	-	-	-
Ref. [58]	3.914	3.239	-	-	-
Ref. [59]	3.928	3.279	-	-	-
		DFT (C	GGA PBE)		
NM	3.909	3.314	-28.464	-	-
FM	3.896	3.277	-31.462	3.155	0.184
A-AFM	3.894	3.312	-31.397	3.123	0.081
C-AFM	3.900	3.267	-31.448	3.123	0.404
G-AFM	3.903	3.283	-31.424	3.083	0.406
	DFT+l	I (GGA PBE,	$I_{Ni} = 5.0 \text{ eV}, J_{Ni} =$	= 0.5 eV)	
NM	3.891	3.306	-26.203	-	-
FM	3.925	3.249	-29.618	3.129	0.854
4-AFM	3.926	3.273	-29.568	3.089	0.892
C-AFM	3.952	3.216	-29.594	3.076	1.007
G-AFM	3.871	3.303	-29.170	3.112	0.000
DFT+l	I (GGA PBE,	$U_{Ni} = 5.0 \text{ eV}, J_N$	$_{i}=0.5 \text{ eV},  U_{Nd}$	$= 2.0 \text{ eV}, J_{Nd} =$	0.7 eV)
NM	3.891	3.306	-26.203	-	-
FM	3.937	3.292	-29.287	3.125	0.924
A-AFM	3.929	3.307	-28.948	3.138	0.867
C-AFM	3.941	3.263	-29.303	3.046	0.962
G-AFM	3.879	3.333	-28.629	3.162	0.000
DFT+l	I (GGA PBE,	$U_{Ni} = 5.0 \text{ eV}, J_N$	$u_i = 0.5 \text{ eV},  U_{Nd}$	$t = 4.0 \text{ eV}, J_{Nd} =$	0.7 eV)
NM	3.891	3.306	-26.203	-	-
FM	3.940	3.284	-28.712	3.061	0.893
A-AFM	3.940	3.290	-28.714	3.056	0.938
C-AFM	3.950	3.263	-28.742	3.031	0.940
G-AFM	3.949	3.264	-28.740	3.004	0.945
DFT+l	I (GGA PBE,	$U_{Ni} = 5.0 \text{ eV}, J_N$	$u_i = 0.5 \text{ eV},  U_{Nd}$	$= 6.0 \text{ eV}, J_{Nd} =$	0.7 eV)
NM	3.891	3.306	-26.203	-	-
FM	3.943	3.286	-28.483	3.016	0.905
4-AFM	3.944	3.287	-28.483	3.006	0.936
C-AFM	3.955	3.274	-28.517	3.017	0.941
G-AFM	3.954	3.275	-28.515	2.997	0.948
DFT+l	I (GGA PBE,	$U_{Ni} = 5.0 \text{ eV}, J_N$	$u_{i} = 0.5 \text{ eV},  U_{Nd}$	$= 8.0 \text{ eV}, J_{Nd} =$	0.7 eV)
VM	3.891	3.306	-26.203	-	-
FM	3.950	3.294	-28.321	3.014	0.910
4-AFM	3.948	3.297	-28.319	3.004	0.933
C-AFM	3.958	3.285	-28.351	3.013	0.944
G-AFM	3.960	3.286	-28.349	2.996	0.951
DFT+l	I (GGA PBE,	$U_{Ni} = 5.0 \text{ eV}, J_N$	$u_{i} = 0.5 \text{ eV},  U_{Nd}$	$= 9.0 \text{ eV}, J_{Nd} =$	0.7 eV)
VΜ	3.891	3.306	-26.203	-	-
FM	3.951	3.299	-28.256	3.016	0.911
A-AFM	3.951	3.301	-28.255	3.006	0.933
C-AFM	3.959	3.288	-28.285	3.014	0.946
G-AFM	3.962	3.289	-28.283	2.998	0.953

Condens. Matter 2023, 8, 19 5 of 10

The energies of *C*-AFM and *G*-AFM are comparable (with small differences between the ground states). The final ground state energy depends on many parameters, and any strong statement cannot be given. Nevertheless, the magnetic moment leads to the more energetically favorable magnetic ordered state (with AFM order). As we mention in the introduction, the long range magnetic order was not reported in NdNiO<sub>2</sub>. However, experimental results suggest the realization of strong anitferromagnetic fluctuations, which can be reflected in the magnetic ground state found within the DFT+*U* manner.

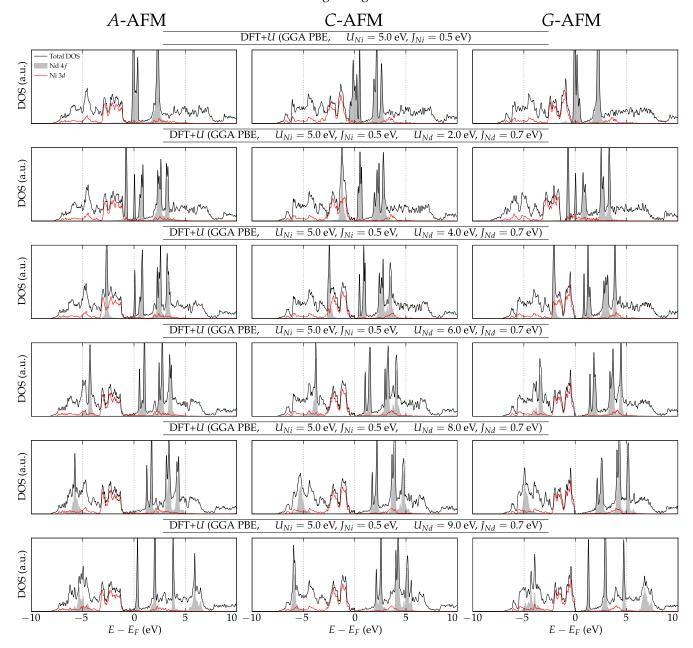


Figure 2. Comparison of the electronic density of states (DOS) of NdNiO<sub>2</sub> for different magnetic configurations and model parameters. We take constant values of  $U_{Ni}=5.0~{\rm eV}$  and  $J_{Ni}=0.5~{\rm eV}$ ; the Coulomb parameter at Nd ions  $U_{Nd}$  increases as marked, while Hund's exchange is constant and locally stabilizes high-spin states,  $J_{Nd}=0.7~{\rm eV}$ . The total DOS is shown by the black line, Ni 5d states by the red line, while the multiplet structure of the Nd 4f electrons is indicated by gray-shaded maxima.

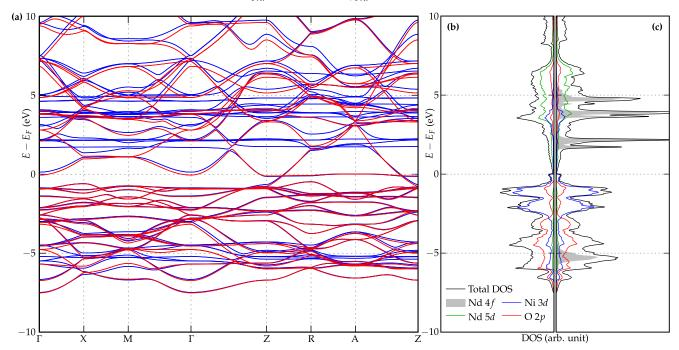
Condens. Matter 2023, 8, 19 6 of 10

## 3.3. Electronic Density of States

For used sets of U and J parameters, we calculated the electronic density of states (see Figure 2). In the absence of a correlation effect on Nd atoms (first row), the f electronic states (marked by gray-filled areas) are located in the close vicinity of the Fermi level. Having finite  $J_{Nd}$  stabilizes the high-spin states at Nd ions and gives the multiplet excited states shown in Figure 2. In the presence of non-zero  $U_{Nd}$  and  $J_{Nd}$ , the f energy levels are split into several peaks. In such cases, the increasing  $U_{Nd}$  leads to shifting the f state's peaks from the vicinity of the Fermi level (cf. panels from top to bottom). This is true for both (occupied and unoccupied) f electron states. This trend is not preserved only for "extremely" large values of Coulomb interaction U, i.e.,  $U_{Nd} \gg 8.0$  eV (left and right panels on the lowest row in Figure 2). In this case, the lowest band of the unoccupied f states is separated and shifted closer to the Fermi energy.

## 3.4. The Changes in the Electronic Bands due to f Electron States

Now, we briefly discuss the role played by f electron states in the electronic band structure (Figure 3). To describe their influence, we calculated the electronic band structure with f electrons treated as valence states, as well as core states (results are shown as blue and red lines in Figure 3, respectively). Here, we take the magnetic ground state (C-AFM) obtained for  $U_{Nd}=8.0~{\rm eV}$  and  $J_{Nd}=0.7~{\rm eV}$ .



**Figure 3.** Electronic band structure (**a**) and density of states (panels (**b**,**c**)) of NdNiO<sub>2</sub> with *C*-AFM spin order obtained for different treatments of the Nd f electrons. The band structures (**a**) for the f electrons treated as core or as valence states are presented by red and blue lines, respectively. Related density of states, for the f electrons treated as core or as valence states are presented in panels (**b**) and (**c**), respectively. Results obtained within DFT+U (GGA PBE method) for the Coulomb interactions  $U_{Ni} = 5.0$  eV,  $J_{Ni} = 0.5$  eV,  $U_{Nd} = 8.0$  eV,  $J_{Nd} = 0.7$  eV.

In the case of f states treated as valency electrons, the occupied f states are located at energies  $\mathcal{E} \in (-6.0, -4.0)$  eV. Unoccupied f states are located closer to the Fermi level—in the electronic DOS, the peaks of f states appear around 1.7, 2.2, 3.6, 3.9, and 4.7 eV. The f states are visible in the band structure in the form of nearly flat bands. The hybridization between f and f states leads to renormalization of the electronic band structure (around positions of f states) with respect to the band structure with f electrons treated as the core ones (cf. blue and red lines in Figure 3a).

Condens. Matter 2023, 8, 19 7 of 10

For the electronic states below the Fermi level, the d-f hybridization does not modify the band structure strongly—the band renormalization is relatively weak. However, the situation is much more complicated in the case of the unoccupied states located in the close vicinity of the Fermi level. Introduction of the f electrons leads here to the modification of the band structure—the bottom of the band at  $\Gamma$  point is shifted above the Fermi level. This can lead to the modification of the Fermi surface, and to the disappearance of a Fermi pocket. The forms of unoccupied band structures are similar, while the band structure shift is clearly visible—the bands for the calculation with f electrons as the valence one are shifted to higher energies.

The band structure modification with the introduction of the f electrons to the calculations is reflected in the electronic DOS (see Figure 3b,c, for DOS obtained when the f electrons are treated as core or valence states, respectively). As we can see, for the occupied states, the main peaks in the DOS structure are located mostly at the same energies while total DOS is modified only by additional f states. Contrary to this, for unoccupied states, the shift of the states to higher energies is well visible (cf. electronic DOS for the case when the f orbitals are treated as a valence or core states, presented in Figure 3b,c, respectively). The largest differences are visible for Nd 5d states. However, some modifications are also visible for Ni 3d and O 2p states. Such effects should be included in further descriptions of the strong hybridisation between Ni 3d and Nd 5d states observed experimentally [34].

As we mentioned earlier, the introduction of the f states in the calculations as a valence electrons can lead to the modification of the Fermi surface (by disappearance of the pocket at  $\Gamma$  point). The band structure renormalization should be reflected in the effective model describing the NdNiO<sub>2</sub> system. Recently, many models have been developed, from one band models based on Ni  $d_{x^2-y^2}$  orbitals [29,61] to the multiband models, such as: (i) Two orbital models (e.g., based on Ni  $d_{x^2-y^2}$  and  $d_{z^2}$  orbitals [17]; Nd  $d_{z^2}$  and Ni  $d_{xy}$  orbitals [53], Ni  $d_{x^2-y^2}$  and extended s-like state [10]); (ii) Three orbital models (containing Ni  $d_{xy}$  and  $d_{z^2}$  orbitals with additional interstitial s orbital [23]; Ni  $d_{x^2-y^2}$  and Nd  $d_{z^2}$  orbitals with additional interstitial orbital mixing s and  $d_{xy}$  orbitals centered on Nd ions [11]; effective Nd  $d_{z^2}$ , Nd  $d_{x^2-y^2}$  and Ni  $d_{xy}$  orbitals [20]; Ni  $d_{z^2}$  and  $d_{x^2-y^2}$  orbitals, and a self-doped s-like orbital [27]); or (iii) A full 13-orbitals tight binding model in the Wannier orbital basis [62]. Nevertheless, the role of f orbitals should be introduced indirectly to the model, by the effective modification of tight binding hopping parameters.

## 4. Summary and Conclusions

For the suitable parameters of the local electron Coulomb interactions (U and J parameters) within the DFT+U scheme, NdNiO<sub>2</sub> possesses the AFM ground state order. The calculations predict the C-AFM ground state order which we treat here as a prediction for future experimental studies. In the absence of Coulomb interactions at Nd atoms, the f states are located in the close vicinity of the Fermi level. The introduction of Coulomb interaction  $U_{Nd}$  at Nd atoms, within the DFT+U manner, generates the shift of the f states, and then the energies of these states are far away from the Fermi level.

In all cases, the f states induce large magnetic moments at Nd ions and, due to this change of the electronic structure, they still play an important role. Even when the f states are located above the Fermi level, the d-f hybridization leads to the modification of the electronic band structure. In particular, the shape of the Fermi surface is modified by d-f hybridization, which strongly impacts the pairing susceptibility. We show that this effect can strongly affect the electronic band structure, which is crucial for the adequate theoretical description and understanding of the physical properties of superconducting nickelates.

Condens. Matter 2023, 8, 19 8 of 10

**Author Contributions:** A.P. initialized this project; A.P., S.B. and P.P. performed theoretical calculations; A.M.O. reviewed the cited literature; A.P. prepared the first version of the manuscript. All authors contributed to the discussion and analysis of the results of the manuscript. Furthermore, All authors have read and agreed to the published version of the manuscript.

**Funding:** We kindly acknowledge support from National Science Centre (NCN, Poland) under Project No. 2021/43/B/ST3/02166.

Data Availability Statement: Not applicable.

**Acknowledgments:** We acknowledge insightful discussions with Wojciech Brzezicki. Some figures in this work were rendered using VESTA software (version 3.5.7) [63]. A.P. appreciates funding in the framework of scholarships of the Minister of Science and Higher Education (Poland) for outstanding young scientists (2019 edition, No. 818/STYP/14/2019).

**Conflicts of Interest:** The authors declare no conflict of interest.

## References

- 1. Li, D.; Lee, K.; Wang, B.Y.; Osada, M.; Crossley, S.; Lee, H.R.; Cui, Y.; Hikita, Y.; Hwang, H.Y. Superconductivity in an infinite-layer nickelate. *Nature* **2019**, 572, 624. [CrossRef] [PubMed]
- 2. Zeng, S.; Tang, C.S.; Yin, X.; Li, C.; Li, M.; Huang, Z.; Hu, J.; Liu, W.; Omar, G.J.; Jani, H.; et al. Phase Diagram and Superconducting Dome of Infinite-Layer Nd<sub>1-x</sub>Sr<sub>x</sub>NiO<sub>2</sub> Thin Films. *Phys. Rev. Lett.* **2020**, *125*, 147003. [CrossRef] [PubMed]
- 3. Gu, Q.; Li, Y.; Wan, S.; Li, H.; Guo, W.; Yang, H.; Li, Q.; Zhu, X.; Pan, X.; Nie, Y.; et al. Single particle tunneling spectrum of superconducting Nd<sub>1-x</sub>Sr<sub>x</sub>NiO<sub>2</sub> thin films. *Nat. Commun.* **2020**, *11*, 6027. [CrossRef] [PubMed]
- 4. Wang, B.X.; Zheng, H.; Krivyakina, E.; Chmaissem, O.; Lopes, P.P.; Lynn, J.W.; Gallington, L.C.; Ren, Y.; Rosenkranz, S.; Mitchell, J.F.; et al. Synthesis and characterization of bulk Nd<sub>1-x</sub>Sr<sub>x</sub>NiO<sub>2</sub> and Nd<sub>1-x</sub>Sr<sub>x</sub>NiO<sub>3</sub>. *Phys. Rev. Mater.* 2020, 4, 084409. [CrossRef] [PubMed]
- 5. Osada, M.; Wang, B.Y.; Goodge, B.H.; Lee, K.; Yoon, H.; Sakuma, K.; Li, D.; Miura, M.; Kourkoutis, L.F.; Hwang, H.Y. A Superconducting Praseodymium Nickelate with Infinite Layer Structure. *Nano Lett.* **2020**, *20*, 5735–5740. [CrossRef]
- 6. Osada, M.; Wang, B.Y.; Lee, K.; Li, D.; Hwang, H.Y. Phase diagram of infinite layer praseodymium nickelate  $Pr_{1-x}Sr_xNiO_2$  thin films. *Phys. Rev. Mater.* **2020**, *4*, 121801. [CrossRef]
- 7. Osada, M.; Wang, B.Y.; Goodge, B.H.; Harvey, S.P.; Lee, K.; Li, D.; Kourkoutis, L.F.; Hwang, H.Y. Nickelate Superconductivity without Rare-Earth Magnetism: (La,Sr)NiO<sub>2</sub>. *Adv. Mater.* **2021**, *33*, 2104083. [CrossRef]
- 8. Nomura, Y.; Arita, R. Superconductivity in infinite-layer nickelates. Rep. Prog. Phys. 2022, 85, 052501. [CrossRef]
- 9. Adhikary, P.; Bandyopadhyay, S.; Das, T.; Dasgupta, I.; Saha-Dasgupta, T. Orbital-selective superconductivity in a two-band model of infinite-layer nickelates. *Phys. Rev. B* **2020**, *102*, 100501. [CrossRef]
- 10. Plienbumrung, T.; Daghofer, M.; Schmid, M.; Oleś, A.M. Screening in a two-band model for superconducting infinite-layer nickelate. *Phys. Rev. B* **2022**, *106*, 134504. [CrossRef]
- 11. Nomura, Y.; Hirayama, M.; Tadano, T.; Yoshimoto, Y.; Nakamura, K.; Arita, R. Formation of a two-dimensional single-component correlated electron system and band engineering in the nickelate superconductor NdNiO<sub>2</sub>. *Phys. Rev. B* **2019**, *100*, 205138. [CrossRef]
- 12. Jiang, P.; Si, L.; Liao, Z.; Zhong, Z. Electronic structure of rare-earth infinite-layer RNiO<sub>2</sub> (R = La, Nd). *Phys. Rev. B* **2019**, 100, 201106. [CrossRef]
- 13. Choi, M.Y.; Lee, K.W.; Pickett, W.E. Role of 4f states in infinite-layer NdNiO<sub>2</sub>. Phys. Rev. B 2020, 101, 020503. [CrossRef]
- 14. Zhang, H.; Jin, L.; Wang, S.; Xi, B.; Shi, X.; Ye, F.; Mei, J.W. Effective Hamiltonian for nickelate oxides  $Nd_{1-x}Sr_xNiO_2$ . *Phys. Rev. Res.* **2020**, *2*, 013214. [CrossRef]
- 15. Wu, X.; Di Sante, D.; Schwemmer, T.; Hanke, W.; Hwang, H.Y.; Raghu, S.; Thomale, R. Robust  $d_{x^2-y^2}$ -wave superconductivity of infinite-layer nickelates. *Phys. Rev. B* **2020**, *101*, 060504. [CrossRef]
- 16. Zhang, R.; Lane, C.; Singh, B.; Nokelainen, J.; Barbiellini, B.; Markiewicz, R.S.; Bansil, A.; Sun, J. Magnetic and f-electron effects in LaNiO<sub>2</sub> and NdNiO<sub>2</sub> nickelates with cuprate-like  $3d_{x^2-y^2}$  band. *Commun. Phys.* **2021**, *4*, 118. [CrossRef]
- 17. Sakakibara, H.; Usui, H.; Suzuki, K.; Kotani, T.; Aoki, H.; Kuroki, K. Model Construction and a Possibility of Cupratelike Pairing in a New *d*<sup>9</sup> Nickelate Superconductor (Nd,Sr)NiO<sub>2</sub>. *Phys. Rev. Lett.* **2020**, 125, 077003. [CrossRef]
- 18. Wang, Y.; Kang, C.J.; Miao, H.; Kotliar, G. Hund's metal physics: From SrNiO<sub>2</sub> to LaNiO<sub>2</sub>. *Phys. Rev. B* **2020**, 102, 161118. [CrossRef]
- 19. Botana, A.S.; Norman, M.R. Similarities and Differences between LaNiO<sub>2</sub> and CaCuO<sub>2</sub> and Implications for Superconductivity. *Phys. Rev. X* **2020**, *10*, 011024. [CrossRef]
- 20. Liu, Z.; Ren, Z.; Zhu, W.; Wang, Z.; Yang, J. Electronic and magnetic structure of infinite-layer NdNiO<sub>2</sub>: Trace of antiferromagnetic metal. *npj Quant. Mater.* **2020**, *5*, 31. [CrossRef]
- 21. Wan, X.; Ivanov, V.; Resta, G.; Leonov, I.; Savrasov, S.Y. Exchange interactions and sensitivity of the Ni two-hole spin state to Hund's coupling in doped NdNiO<sub>2</sub>. *Phys. Rev. B* **2021**, *103*, 075123. [CrossRef]
- 22. Deng, F.; Jiang, P.; Lu, Y.; Zhong, Z. First-principle study of Sr-doping effect in  $Nd_{1-x}Sr_xNiO_2$ . EPL **2021**, 135, 67001. [CrossRef]

Condens. Matter 2023, 8, 19 9 of 10

23. Gu, Y.; Zhu, S.; Wang, X.; Hu, J.; Chen, H. A substantial hybridization between correlated Ni-*d* orbital and itinerant electrons in infinite-layer nickelates. *Commun. Phys.* **2020**, *3*, 84. [CrossRef]

- 24. Lechermann, F. Late transition metal oxides with infinite-layer structure: Nickelates versus cuprates. *Phys. Rev. B* **2020**, 101, 081110. [CrossRef]
- 25. Ryee, S.; Yoon, H.; Kim, T.J.; Jeong, M.Y.; Han, M.J. Induced magnetic two-dimensionality by hole doping in the superconducting infinite-layer nickelate  $Nd_{1-x}Sr_xNiO_2$ . *Phys. Rev. B* **2020**, *101*, 064513. [CrossRef]
- 26. Leonov, I.; Skornyakov, S.L.; Savrasov, S.Y. Lifshitz transition and frustration of magnetic moments in infinite-layer NdNiO<sub>2</sub> upon hole doping. *Phys. Rev. B* **2020**, *101*, 241108. [CrossRef]
- 27. Lechermann, F. Multiorbital Processes Rule the Nd<sub>1-x</sub>Sr<sub>x</sub>NiO<sub>2</sub> Normal State. *Phys. Rev. X* **2020**, *10*, 041002. [CrossRef]
- 28. Karp, J.; Botana, A.S.; Norman, M.R.; Park, H.; Zingl, M.; Millis, A. Many-Body Electronic Structure of NdNiO<sub>2</sub> and CaCuO<sub>2</sub>. *Phys. Rev. X* **2020**, *10*, 021061. [CrossRef]
- 29. Kitatani, M.; Si, L.; Janson, O.; Arita, R.; Zhong, Z.; Held, K. Nickelate superconductors—A renaissance of the one-band Hubbard model. *npj Quant. Mater.* **2020**, *5*, 59. [CrossRef]
- 30. Karp, J.; Hampel, A.; Millis, A.J. Superconductivity and antiferromagnetism in NdNiO<sub>2</sub> and CaCuO<sub>2</sub>: A cluster DMFT study. *Phys. Rev. B* **2022**, *105*, 205131. [CrossRef]
- 31. Chen, D.; Jiang, P.; Si, L.; Lu, Y.; Zhong, Z. Magnetism in doped infinite-layer NdNiO<sub>2</sub> studied by combined density functional theory and dynamical mean-field theory. *Phys. Rev. B* **2022**, *106*, 045105. [CrossRef]
- 32. Ortiz, R.A.; Puphal, P.; Klett, M.; Hotz, F.; Kremer, R.K.; Trepka, H.; Hemmida, M.; von Nidda, H.A.K.; Isobe, M.; Khasanov, R.; et al. Magnetic correlations in infinite-layer nickelates: An experimental and theoretical multimethod study. *Phys. Rev. Res.* **2022**, *4*, 023093. [CrossRef]
- 33. Lu, H.; Rossi, M.; Nag, A.; Osada, M.; Li, D.F.; Lee, K.; Wang, B.Y.; Garcia-Fernandez, M.; Agrestini, S.; Shen, Z.X.; et al. Magnetic excitations in infinite-layer nickelates. *Science* **2021**, *373*, 213. [CrossRef] [PubMed]
- 34. Tam, C.C.; Choi, J.; Ding, X.; Agrestini, S.; Nag, A.; Wu, M.; Huang, B.; Luo, H.; Gao, P.; García-Fernández, M.; et al. Charge density waves in infinite-layer NdNiO<sub>2</sub> nickelates. *Nat. Mater.* **2022**, *21*, 1116. [CrossRef]
- 35. Krieger, G.; Martinelli, L.; Zeng, S.; Chow, L.E.; Kummer, K.; Arpaia, R.; Moretti Sala, M.; Brookes, N.B.; Ariando, A.; Viart, N.; et al. Charge and Spin Order Dichotomy in NdNiO<sub>2</sub> Driven by the Capping Layer. *Phys. Rev. Lett.* **2022**, 129, 027002. [CrossRef]
- 36. Rossi, M.; Osada, M.; Choi, J.; Agrestini, S.; Jost, D.; Lee, Y.; Lu, H.; Wang, B.Y.; Lee, K.; Nag, A.; et al. A broken translational symmetry state in an infinite-layer nickelate. *Nat. Phys.* **2022**, *18*, 869. [CrossRef]
- 37. Delin, A.; Fast, L.; Johansson, B.; Eriksson, O.; Wills, J.M. Cohesive properties of the lanthanides: Effect of generalized gradient corrections and crystal structure. *Phys. Rev. B* **1998**, *58*, 4345. [CrossRef]
- 38. Delin, A.; Fast, L.; Eriksson, O.; Johansson, B. Effect of generalized gradient corrections on lanthanide cohesive properties. *J. Alloys Compd.* **1998**, 275–277, 472. [CrossRef]
- 39. Strange, P.; Svane, A.; Temmerman, W.M.; Szotek, Z.; Winter, H. Understanding the valency of rare earths from first-principles theory. *Nature* **1999**, *399*, 756. [CrossRef]
- 40. Söderlind, P.; Turchi, P.E.A.; Landa, A.; Lordi, V. Ground-state properties of rare-earth metals: An evaluation of density-functional theory. *J. Phys. Condens. Matter* **2014**, *26*, 416001. [CrossRef]
- 41. Waller, O.; Piekarz, P.; Bosak, A.; Jochym, P.T.; Ibrahimkutty, S.; Seiler, A.; Krisch, M.; Baumbach, T.; Parlinski, K.; Stankov, S. Lattice dynamics of neodymium: Influence of 4*f* electron correlations. *Phys. Rev. B* **2016**, *94*, 014303. [CrossRef]
- 42. Moore, G.C.; Horton, M.K.; Ganose, A.M.; Siron, M.; Linscott, E.; O'Regan, D.D.; Persson, K.A. High-throughput determination of Hubbard U and Hund J values for transition metal oxides via linear response formalism. *arXiv* 2022. [CrossRef]
- 43. Nilsson, F.; Sakuma, R.; Aryasetiawan, F. Ab initio calculations of the Hubbard *U* for the early lanthanides using the constrained random-phase approximation. *Phys. Rev. B* **2013**, *88*, 125123. [CrossRef]
- 44. Kozub, A.L.; Shick, A.B.; Máca, F.; Kolorenč, J.; Lichtenstein, A.I. Electronic structure and magnetism of samarium and neodymium adatoms on free-standing graphene. *Phys. Rev. B* **2016**, *94*, 125113. [CrossRef]
- 45. Ma, F.; Zhang, Z.; Jiang, D.; Zhang, Z.; Kou, H.; Strzep, A.; Tang, Q.; Zhou, H.; Zhang, M.; Zhang, P.; et al. Neodymium Cluster Evolution in Fluorite Laser Crystal: A Combined DFT and Synchrotron X-ray Absorption Fine Structure Study. *Cryst. Growth Des.* 2022, 22, 4480. [CrossRef]
- Reshak, A.H.; Piasecki, M.; Auluck, S.; Kityk, I.V.; Khenata, R.; Andriyevsky, B.; Cobet, C.; Esser, N.; Majchrowski, A.; Świrkowicz, M.; et al. Effect of U on the Electronic Properties of Neodymium Gallate (NdGaO<sub>3</sub>): Theoretical and Experimental Studies. *J. Phys. Chem. B* 2009, 113, 15237–15242. [CrossRef] [PubMed]
- 47. Blöchl, P.E. Projector augmented-wave method. Phys. Rev. B 1994, 50, 17953. [CrossRef]
- 48. Kresse, G.; Hafner, J. Ab initio molecular-dynamics simulation of the liquid-metal-amorphous-semiconductor transition in germanium. *Phys. Rev. B* **1994**, 49, 14251. [CrossRef]
- 49. Kresse, G.; Furthmüller, J. Efficient iterative schemes for ab initio total-energy calculations using a plane-wave basis set. *Phys. Rev. B* **1996**, *54*, 11169. [CrossRef]
- 50. Kresse, G.; Joubert, D. From ultrasoft pseudopotentials to the projector augmented-wave method. *Phys. Rev. B* **1999**, *59*, 1758. [CrossRef]
- 51. Perdew, J.P.; Burke, K.; Ernzerhof, M. Generalized Gradient Approximation Made Simple. *Phys. Rev. Lett.* **1996**, 77, 3865. [CrossRef] [PubMed]

Condens. Matter 2023, 8, 19 10 of 10

52. Dudarev, S.L.; Botton, G.A.; Savrasov, S.Y.; Humphreys, C.J.; Sutton, A.P. Electron-energy-loss spectra and the structural stability of nickel oxide: An LSDA+U study. *Phys. Rev. B* **1998**, *57*, 1505. [CrossRef]

- 53. Been, E.; Lee, W.S.; Hwang, H.Y.; Cui, Y.; Zaanen, J.; Devereaux, T.; Moritz, B.; Jia, C. Electronic Structure Trends Across the Rare-Earth Series in Superconducting Infinite-Layer Nickelates. *Phys. Rev. X* **2021**, *11*, 011050. [CrossRef]
- 54. Gao, J.; Peng, S.; Wang, Z.; Fang, C.; Weng, H. Electronic structures and topological properties in nickelates  $Ln_{n+1}Ni_nO_{2n+2}$ . Natl. Sci. Rev. **2020**, 8, nwaa218. [CrossRef]
- 55. Hampel, A.; Liu, P.; Franchini, C.; Ederer, C. Energetics of the coupled electronic–structural transition in the rare-earth nickelates. *npj Quant. Mater.* **2019**, *4*, 5. [CrossRef]
- 56. Monkhorst, H.J.; Pack, J.D. Special points for Brillouin-zone integrations. Phys. Rev. B 1976, 13, 5188. [CrossRef]
- 57. Hayward, M.; Rosseinsky, M. Synthesis of the infinite layer Ni(I) phase  $NdNiO_{2+x}$  by low temperature reduction of  $NdNiO_3$  with sodium hydride. *Solid State Sci.* **2003**, *5*, 839. [CrossRef]
- 58. Li, Q.; He, C.; Si, J.; Zhu, X.; Zhang, Y.; Wen, H.H. Absence of superconductivity in bulk Nd<sub>1-x</sub>Sr<sub>x</sub>NiO<sub>2</sub>. *Commun. Mater.* **2020**, 1, 16. [CrossRef]
- 59. Lin, H.; Gawryluk, D.J.; Klein, Y.M.; Huangfu, S.; Pomjakushina, E.; von Rohr, F.; Schilling, A. Universal spin-glass behaviour in bulk LaNiO<sub>2</sub>, PrNiO<sub>2</sub> and NdNiO<sub>2</sub>. *New J. Phys.* **2022**, *24*, 013022. [CrossRef]
- 60. Kapeghian, J.; Botana, A.S. Electronic structure and magnetism in infinite-layer nickelates  $RNiO_2$  (R = La Lu). *Phys. Rev. B* **2020**, 102, 205130. [CrossRef]
- 61. Lee, K.W.; Pickett, W.E. Infinite-layer LaNiO<sub>2</sub>: Ni<sup>1+</sup> is not Cu<sup>2+</sup>. Phys. Rev. B **2004**, 70, 165109. [CrossRef]
- 62. Karp, J.; Hampel, A.; Millis, A.J. Dependence of DFT+DMFT results on the construction of the correlated orbitals. *Phys. Rev. B* **2021**, *103*, 195101. [CrossRef]
- 63. Momma, K.; Izumi, F. VESTA3 for three-dimensional visualization of crystal, volumetric and morphology data. *J. Appl. Crystallogr.* **2011**, *44*, 1272. [CrossRef]

**Disclaimer/Publisher's Note:** The statements, opinions and data contained in all publications are solely those of the individual author(s) and contributor(s) and not of MDPI and/or the editor(s). MDPI and/or the editor(s) disclaim responsibility for any injury to people or property resulting from any ideas, methods, instructions or products referred to in the content.