



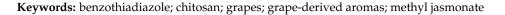
# **Application of Elicitors in Grapevine Defense: Impact on Volatile Compounds**

Rafia Salifu <sup>(D)</sup>, Chunxia Chen, Faisal Eudes Sam <sup>(D)</sup> and Yumei Jiang \*

Gansu Key Laboratory of Viticulture and Enology, College of Food Science and Engineering, Gansu Agricultural University, Lanzhou 730070, China; salifurafiat@gmail.com (R.S.); chenunxia@163.com (C.C.); sameudes0@gmail.com (F.E.S.)

\* Correspondence: jym316@gsau.edu.cn; Tel.: +86-139-0946-6466

Abstract: Elicitors as alternatives to agrochemicals are widely used as a sustainable farming practice. The use of elicitors in viticulture to control disease and improve phenolic compounds is widely recognized in this field. Concurrently, they also affect other secondary metabolites, such as aroma compounds. Grape and wine aroma compounds are an important quality factor that reflects nutritional information and influences consumer preference. However, the effects of elicitors on aroma compounds are diverse, as different grape varieties respond differently to treatments. Among the numerous commercialized elicitors, some have proven very effective in improving the quality of grapes and the resulting wines. This review summarizes some of the elicitors commonly used in grapevines for protection against biotic and abiotic stresses and their impact on the quality of volatile compounds. The work is intended to serve as a reference for growers for the sustainable development of high-quality grapes.



# 1. Introduction

Grapevine (*Vitis vinifera* L.) is one of the essential fruit crops cultivated globally for its economic and health benefits. The primary product, grapes, are consumed as fresh fruits or juice (table grapes) or processed into wines (wine grapes) [1]. The quality of grape products, especially wine, is influenced mainly by the primary and secondary metabolites of the grapes [2,3]. However, these metabolites are affected by several pests and diseases as well as vine management practices and many other factors (e.g., soil, climate, weather).

The main aim of grape producers in the past was to enhance grape productivity and obtain a good yield to meet the high demand for wines. Therefore, different strategies, such as the use of fungicides and pesticides and other management practices, were employed to prevent any biotic or/and abiotic stresses that could decrease yield [4–6]. However, the use of fungicides and pesticides has adverse effects on human health and the environment. Excessive usage causes residual buildup in soils, plants, and groundwaters, affecting beneficial soil organisms, humans, and the environment, while continual use leads to pathogen resistance [7,8].

Although it is necessary to prevent grape diseases and infections, adverse effects on fruit yield and quality must be avoided. In addition, there has been more emphasis recently on achieving sustainable quality yields through "green production." Under this term, the European Commission has recently announced measures aimed at achieving healthy and environmentally friendly food production by 2050 [9,10]. This includes reducing the use of pesticides and fungicides. According to the FAO [11], the world population will grow to 9.7 billion by 2050. To prevent food shortages and ensure the sustainable development of high-quality food, environmentally friendly methods are currently being increasingly used, as opposed to pesticides and fungicides.



Citation: Salifu, R.; Chen, C.; Sam, F.E.; Jiang, Y. Application of Elicitors in Grapevine Defense: Impact on Volatile Compounds. *Horticulturae* 2022, *8*, 451. https://doi.org/ 10.3390/horticulturae8050451

Academic Editors: Begoña Miras-Moreno and Esther Novo-Uzal

Received: 8 April 2022 Accepted: 11 May 2022 Published: 17 May 2022

**Publisher's Note:** MDPI stays neutral with regard to jurisdictional claims in published maps and institutional affiliations.



**Copyright:** © 2022 by the authors. Licensee MDPI, Basel, Switzerland. This article is an open access article distributed under the terms and conditions of the Creative Commons Attribution (CC BY) license (https:// creativecommons.org/licenses/by/ 4.0/).

2 of 19

Elicitors are stress stimuli capable of inducing similar defense responses in plants as induced by the pathogen infection [5,7]. Elicitors induce plant resistance against pathogens by activating signals that enhance the production of secondary metabolites. Elicitors are of different types; chemical elicitors such as benzothiadiazole or methyl Jasmonate, physical elicitors such as light, salinity, or temperature, and elicitors of biological origin, such as oligosaccharides, yeast derivatives, or protein fragments [12,13]. The use of elicitors as alternatives to agrochemicals in preventing grape diseases and infections also has a great impact on the quality components of grapes [14,15]. Numerous studies intending to improve wine aroma quality have investigated the effects of different elicitors on the volatile compositions of grapes. However, their impact varies depending on several factors such as grape cultivar, type of elicitor, and dose.

Under this framework, the main focus of this review is to provide an overview of some of the commonly used elicitors in grapevines and their impact on the quality of grape-derived aroma compounds. The work is intended to serve as a reference for growers for the sustainable development of high-quality grapes using elicitors.

# 2. Grape Composition

Grape quality is primarily assessed by the compositional chemical measures of the grape, such as the pH, sugars, titratable acidity, color (for red grapes), aroma compounds, phenolic compounds, and other volatiles [16,17]. These chemical parameters are influenced by the different vineyard soil conditions, climate conditions, and vine management practices and changes throughout the development period [2,17,18]. The credibility of these parameters, especially the sugar content of grapes as a qualifier of "quality" at harvest, is not a point of contention [19,20]. Sugar as a primary metabolite also influences several secondary metabolites, especially the concentrations of aroma compounds [21,22]. According to Rolland et al. [23], soluble sugars also function as signaling molecules aside from their impact on the overall sensory quality of fruits. They modulate genes involved in defense and metabolic processes, thus, affecting fruit maturity and the biosynthesis of secondary metabolites.

# 2.1. Grape-Derived Aroma Compounds

Aroma is an essential characteristic that varies significantly with grape maturity and ultimately determines the grape and wine quality. The aroma components of wine are an important factor that reflects the nutritional information of the wine and influences consumer liking [24]. Depending on the origin of aroma compounds, they are classified either as primary, secondary, or tertiary aromas [25]. The varietal (primary) aromas are derived from grapes and vary depending on the cultivars, climate conditions, and vineyard practices [4]. Aromas produced during maceration and fermentation are known as secondary aromas, while tertiary aromas are formed during the aging of wine [4]. Grapederived aromas are found both in the skin and the pulp [26], with a low human detection threshold [27]. Grapes consist of hundreds of volatile compounds, some of which are present in free odor-active forms, and the majority are found in glycosylated form, serving as potential aroma reservoirs [28].

# 2.1.1. Terpenoids

Terpenoids, among the various classes of grape-derived aromas, are the most studied volatile compounds. Terpenoids are grouped according to their carbon numbers into hemiterpenes ( $C_5$ ), monoterpenes ( $C_{10}$ ), sesquiterpenes ( $C_{15}$ ), diterpenes ( $C_{20}$ ), and tetraterpenes ( $C_{40}$ ), with monoterpenes ( $C_{10}$ ) as the dominant class [4,29,30]. Grapes are categorized into Muscat, non-Muscat aromatic, and neutral varieties based on their monoterpene concentration levels [24]. Monoterpenes are synthesized through the mevalonic acid (MVA) pathway and the methylerythritol phosphate (MEP) pathway from isopentenyl diphosphate (IPP) and dimethylallyl diphosphate (DMAPP). Thereafter, through the activity of terpene synthases (TPS), monoterpenes are formed from 2-(E)-geranyl diphosphate (GPP) [31]. However, among the two biosynthetic routes, the MEP pathway is said to be the prime route for the formation of terpenoids in grapes [32]. Terpenoids are stored as free and bound volatiles, mainly in the grape skin, with trace concentrations in the pulp [4,30]. Climate, management practices such as grape shading, elicitation, and many other factors (e.g., pruning, irrigation, fertilization) influence the concentrations of terpenes, as reported in the literature [33–35]. For instance, concentrations of monoterpenes in Sauvignon blanc grapes decreased with high canopy density [36], while the concentration of these molecules increased when Sauvignon blanc grapes were exposed directly to the sun after leaf removal [37].

#### 2.1.2. Norisoprenoids

Norisoprenoids are volatile compounds of 9, 10, 11, or 13 carbon cyclic chemical structures derived from carotenoids [4,38,39]. Carotenoids are pigments produced in the chloroplast and decline during grape ripening due to the unavailability of the chloroplast [40–42]. Hence, decreasing the norisoprenoids synthesized. Norisoprenoids are formed through the conversion of biodegraded carotenoids by enzymes to the aroma precursor and subsequently to the aroma-active compound by the acid-catalyzed conversion [4,30,38,40,41]. Norisoprenoids are grouped into megastigmane and non-megastigmane forms, with most norisoprenoids in the megastigmane form differing based on the position of the oxygen functional group [4,38]. C<sub>13</sub>-norisoprenoids are the abundant norisoprenoids in grapes, with  $\beta$ -ionone,  $\beta$ -damascenone, vitispirane, actinidiol, 1,1,6-trimethyl-1,2- dihydro naphthalene (TDN), and 2,2,6-trimethylcyclohexanone (TCH) as the most prevalent compounds conferring fruity and floral notes [4,30]. Grape-derived norisoprenoids are affected by vineyard management practices such as leaf removal, cover cropping, irrigation, and many other factors (e.g., fertilization, grape shading) [39,43,44].

#### 2.1.3. Methoxypyrazines (MPs)

Nitrogen-containing grape-derived volatiles, 3-Alkyl-2-methoxypyrazines (MPs), are found abundantly in the stems (79.2%) rather than in the berries (20.8%) [45]. The precise biosynthesis pathway of MPs is still unclear, although they are suggested to be derived from the metabolism of amino acids [4,30]. However, the last step in the synthesis of MPs (O-methyltransferases (OMT) methylation of hydroxypyrazine precursors to methoxypyrazines) is explicit, as several identified genes correlated positively with the precursors [46–49].

The most important MPs, 2-methoxy-3-isobutylpyrazine (IBMP), 2-methoxy-3-secbutylpyrazine (SBMP), and 2- methoxy-3-isopropylpyrazine (IPMP), out of the seven detected in grapes, impact grassy, herbal, bell pepper, leafy, and asparagus-like odorants in several wines such as Cabernet Sauvignon, Sauvignon Blanc, Chardonnay, Cabernet franc, Carmènere, and Merlot [33,49–52]. The most abundant among the three important MPs is IBMP, mostly found in the grape skin [4,45]. Koch et al. [53] studied the accumulation of IBMP in 29 different grapes and reported high levels of IBMP in some cultivars compared to trace levels or undetected IBMP in other cultivars. Several studies have shown that grape variety and other factors such as maturity, climate, leaf removal, and light exposure [39,50,54–56] influence the accumulation and concentrations of MPs.

# 2.1.4. Fatty Acids Derivatives

Fatty acid-derived volatiles, including alcohols, aldehydes, ketones, lactones, esters, and acids, constitute the majority of volatile compounds in grapes [38,42]. These compounds are synthesized through the  $\alpha$ -oxidation,  $\beta$ -oxidation, or lipoxygenase pathways [42]. C<sub>6</sub> aldehydes and alcohols are the most abundant compounds among these derivatives. The C<sub>6</sub> compounds are produced from linoleic and linolenic acids enzymatically by lipoxygenase (LOX), hydroperoxide lyase (HPL), (3Z), (2E)-enal isomerase, and alcohol dehydrogenase (ADH) thru the LOX pathway in damaged and crushed grape tissues [42,57]. C<sub>6</sub> compounds are partly responsible for the green, herbaceous odorant

in grapes and grape products. The concentrations of  $C_6$  compounds are varietal dependent [58,59] and also influenced by maturity [39,59,60] and season [59,61]. The concentrations of the  $C_6$  compounds in most of these studies were high during the pre-veraison and veraison stages but started to decline after veraison. However, this was not the case for all the studies. For example, in the study reported by Salifu et al. [60], they observed decreasing concentrations of all  $C_6$  aldehydes and alcohols from the pre-veraison to maturity stages, except for 1-hexanol, which observed higher concentrations during the pre-veraison and maturity stages. Likewise, the study on Pinot noir grapes by Yuan and Qian [39] reported continuous decreasing concentrations of  $C_6$  alcohols after the veraison stage. These observations affirm that grape variety influences the concentrations of  $C_6$  compounds.

#### 2.2. Grape Amino Acids

Amino acids are vital not only for the synthesis of proteins but also as precursors for the production of aroma compounds [62,63], signaling molecules [64], and triggering defenses against biotic and abiotic stresses [65,66]. Amino acids are the main nitrogenous compounds in grapes (approximately 25–30%) amassed in the skin, seeds, and pulp [67–69]. The composition and concentration of amino acids vary with vintage, grape variety, level of maturity, and soil fertility [70–74]. In relation to the cultivar, previous works [74–76] observed that total amino acids concentration in white grapes was higher than total amino acids concentration in red grapes, and within the red grape varieties, those with relatively high chroma (measure of anthocyanins) had low total amino acids concentration compared to varieties with low chroma. According to Guan et al. [77], the inverse relation of the color index and concentrations of amino acids from a metabolic viewpoint hypothesized that the high color index could be at the expense of amino acid precursors (C-skeleton). Furthermore, the nutrient status of the vine, especially the nitrogen level, greatly impacts the composition of grape amino acids, as observed by these authors [70–73,78].

# 3. Elicitors and Their Classifications

Elicitors protect plants against biotic and abiotic stresses by mimicking the plant's metabolic responses triggered by pathogen infection [79–81]. Elicitors do not kill pathogens but cause plants to stimulate their innate resistance to subsequent attacks. This response of plants against subsequent attacks has been termed differently by several researchers [80,82,83]. These include induced systemic resistance (ISR) or systemic acquired resistance (SAR), which involves the accumulation of phytoalexins and pathogen-related proteins and the thickening of plant cell walls [5,83]. According to Azmina et al. [82] and Romera et al. [84], SAR is associated with pathogens, while ISR is related to beneficial microorganisms. Compared to conventional agrochemicals, elicitors are eco-friendly and non-toxic. Moreover, a low concentration is sufficient to enhance the synthesis of secondary metabolites and protection against a wide array of pathogens [85].

Elicitors are classified differently based on their origin (plants or microorganisms), molecular structure (general or specific), and nature but are generally grouped under biotic and abiotic [5,7,81,83]. All elicitors originating from microorganisms are biotic, and depending on the stress type, they can be classified either as endogenous or exogenous. Physical and chemical elicitors are abiotic in nature and have no biological origin. Thakur and Sohal [5] further categorized elicitors based on their structures as general and specific elicitors. While general elicitors can induce defense in host and non-host plants, specific elicitors can only trigger defense in host plants. Precisely for specific elicitors, the pathogen and host plant have complementary pairs of genes. Thus, the infectious gene present in the pathogen triggers resistance only in a host plant with the corresponding complementary gene [5]. That means the absence of the complementary gene in the plant will result in disease. However, the relative nature of general elicitors is restricted and not recognized by all plants. Plant hormones such as jasmonic acid and salicylic acid are also considered elicitors [80]. The various classifications of elicitors are shown in Figure 1.

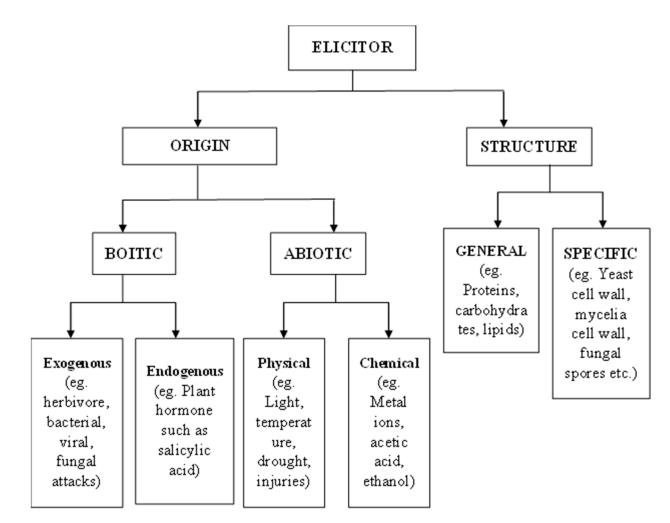


Figure 1. Classifications of elicitors.

#### 3.1. Mode of Action

Initially, elicitor was a term used only for molecules that were capable of producing phytoalexins. However, substances capable of triggering any form of defense in plants are now also referred to as elicitors [5]. Recent understanding of the plant immune system shows that the first step of the innate response of plants to elicitors is the perception of the stimulus by pattern recognition receptors (PRRs) located in plants (plasma membranes or within cells) [82,86]. These pattern recognition receptors (PRRs) detect pathogen-associated molecular patterns (PAMPs) and activate PAMP-triggered immunity (PTI), a local defense mechanism that halts the colonization of pathogens by the induction of mitogen-activated protein kinases (MAPK) [80], the production of reactive oxygen species (ROS), reactive nitrogen species (RNS), ion fluxes, among other defense responses [87,88].

In the next phase, signaling molecules such as salicylic acid, jasmonic acid, and ethylene (SA, JA, and ET) trigger reactions to protect the plant from subsequent attacks [5,14,80,82,83,89]. Effector-triggered immunity (ETI), unlike PTI, deals with modified pathogens (effector molecules) that act as potential pathogen indicators [82,83,89]. Once resistance proteins identify these indicators (effectors), ETI will activate and induce immune responses. The induction of ETI results in the death of tissues in the infected region, preventing the spread of infection to other parts of the plant, a phenomenon known as the hypersensitive response (HR) [90]. As a result, the plant acquires increased resistance to subsequent infections through the signal transduction pathways [82,90].

SAR is one of the defense pathways of plants against infectious attacks, and this response is activated and expressed throughout the plant tissues on account of a previous pathogen attack [82,83,90]. The induction of SAR occurs through the buildup of salicylic

acid (SA), a phytohormone that uses the protein Non-Expressor of Pathogenesis-Related Genes 1 (NPR1) to stimulate the expression of pathogenesis-related (PR) genes [83,84]. Pathogenesis-related (PR) genes are a group of plant defense genes responsible for the accumulation of phytoalexins, the production of pathogenesis-related proteins, cell wall reinforcement, and others [5]. Figure 2 shows the general response mechanisms of plants to elicitors.

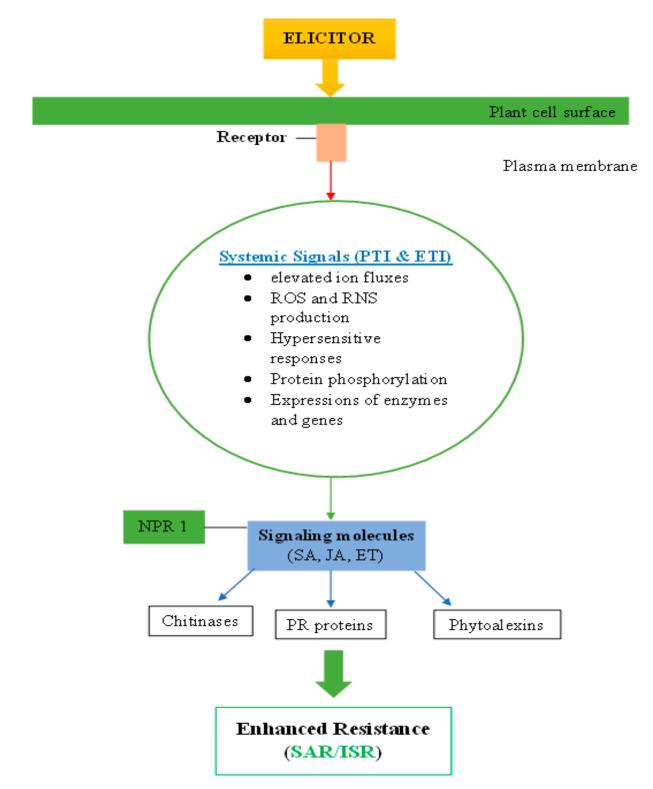


Figure 2. General mechanisms of plant responses to elicitors.

# 3.2. Uses of Elicitors

To control pests and diseases in grapevines while maximizing fruit yield and enhancing quality, the use of elicitors as a tool to enhance the immune system and metabolite content in grapes is on the upsurge [14,91]. Several studies have reported various types of elicitors and their influence on grapes [5,14,92]. Elicitors can be applied separately or in combination at specific period(s) of the vine's physiological state. Due to the antagonistic activities of elicitors, the suppression or activation of metabolic pathways regulates the grapevine responses [80]. The combined use of two or more elicitors depends on their efficiency, which negatively or positively affects the plant response as the signaling pathways could provoke or complement each other [80,93,94]. The type of elicitor, concentration, and treatment time may affect grapevine responses in different ways. However, grape genetics and other factors (Figure 3) play an equally significant role [8,80]. For instance, the concentration of secondary metabolites induced by the stimulation of elicitors depends on grape genetics. Thus, the impact of different or same elicitors on grapes of the same or different species varies.

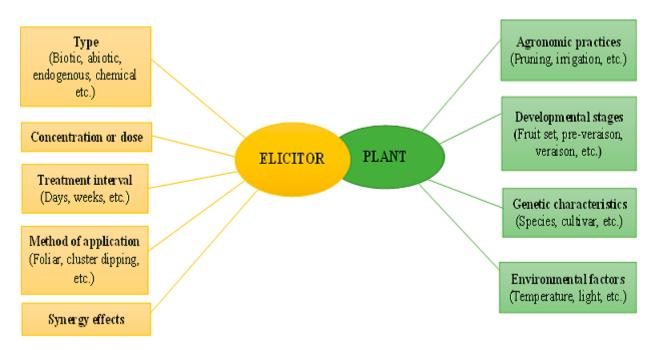


Figure 3. Factors influencing the production of secondary metabolites in plant-elicitor interactions.

# 3.3. Elicitors Commonly Used on Grapevines

Different classes of pathogens infect grapevines, reducing grape yield and quality. Fungi (*Botrytis cinerea*) and oomycetes (*Erysiphe necator* and *Plasmopara viticola*) are the most persistent classes causing gray mold, powdery mildew, and downy mildew in grapes, respectively. These and several other diseases were initially treated and prevented with fungicides. Nevertheless, due to the negative impact of fungicides on the environment and the resistance of causative agents to fungicides [8,92], elicitors are currently used as alternative preventive measures. However, the impact of elicitors on grapes is beyond the protection function. They also influence the volatile composition and sensory characteristics of grapes and wines. Several studies have reported the effective resistance induced by grapevine elicitors against diseases (Table 1) and their impact on the metabolites of elicited grapes (Table 2). Subsequent subsections of this review focus on some of the commonly used grapevine elicitors.

Elicitor	Grape	Defense Response	Reference
BTH, Laminarin (Lam), Potassium phosphonate (K-Pho)	Moscato, Nebbiolo	All products reduced disease incidence; significantly reduced disease severity; Moscato was less susceptible to the disease than Nebbiolo	[95]
Nano-Methyl Jasmonate	Monastrell	Increased phytoalexins synthesis and lower cytotoxicity than MeJ	[96]
Ozonated water	Bobal	limited grapevine infection by <i>Phaeoacremonium aleophilum</i>	[97]
COS-OGA	Carignan	Induced 78% protection of grapes against powdery mildew in France and 76% in Spain	[98]
Flagellin and harpin	Pinot noir	ROS production; accumulation of phytoalexins; induction of defense genes; blocked extracellular alkalinization	[99,100]
Rhamnolipids	Gamay and Chardonnay	Inhibited spore germination and mycelium growth of <i>Botrytis cinerea;</i> SA synthesis; phytoalexin accumulation	[101]
Sulfated laminarin (PS3)	Marselan	PS3 induced resistance against downy mildew under greenhouse conditions; elicited the emission of Volatile organic compounds; increased antimicrobial activity	[102,103]
Cellodextrins (CD)	Chardonnay	H <sub>2</sub> O <sub>2</sub> generation; increased calcium flux; ROS production; stimulation of chitinase and β-1,3 glucanase activities	[104]
Chitosan	Chardonnay	Increased PAL and chitinase activities; reduced gray mold and downy mildew infections; increased stilbenes and phytoalexins accumulations	[105–107]
Cyclodextrins	Gamay	Accumulation of phytoalexin; peroxidase activity induction	[108]
Ergosterol	Ugni Blanc	Enhanced protection against Botrytis cinerea	[109]
Benzothiadiazole (BTH)	Merlot	Enhanced trans-resveratrol content, anthocyanin synthesis; induced SAR; decreased <i>Botrytis cinerea</i> infection; increased total polyphenols	[110,111]
β-aminobutyric acid (BABA), Jasmonic acid (JA)	Chasselas and Solaris	Callose and lignin deposition; increased resistance against downy mildew; expression of LOX-9 and PR-4 genes	[112]
Methyl Jasmonate (MeJ)	Cabernet Sauvignon	Induction of peroxidase, chitinase, and, glucanase activities; phytoalexin accumulation	[113]
Ethephon	Cabernet Sauvignon	Increased number of PR-proteins; enhanced phytoalexin biosynthesis; induced protection against <i>Erysiphe necator</i>	[114]
Soybean and casein hydrolysates	Marselan	Enhanced grapevine immunity against Plasmopara viticola attack	[115]
Methyl Jasmonate (MeJ)	Barbera	Increased berry resveratrol and ε-viniferin production	[116]

 Table 1. List of Some Elicitors and their Defense Impact on Different Grape Cultivars.

Elicitor	Grape	Impact on Quality	Reference
Methyl Jasmonate (MeJ)	Hamburg Muscat (Black Muscat)	MeJ activated terpenoid biosynthesis pathway; increased concentrations of free and glycosylated monoterpenes in grapes and wine; improved aroma quality	[117]
Nano-Methyl Jasmonate (nano-MeJ)	Monastrell	Significant increase of beneficial stilbenes ( <i>trans</i> -resveratrol, <i>cis</i> - and <i>trans</i> -piceid)	[96]
Ozonated water	Bobal	Improved chromatic characteristics; favored the accumulation of phenolic compounds; increased some free volatile aromas; generally improved grape quality	[97]
Methyl Jasmonate (MeJ)	Tempranillo	MeJ improved the synthesis of p-cymene, methyl jasmonate, and hexanal (1st vintage) while diminishing the content of some $C_6$ alcohols, esters, several terpenes, and $\beta$ -damascenone in the 2nd vintage; several positive aroma contributors were improved in the 3rd vintage	[118]
Methyl Jasmonate (MeJ), chitosan (CHT), and yeast extract (YE)	Tempranillo	CHT and YE decreased the concentrations of several amino acids while MeJ increased the concentrations of most amino acids especially Met and Phe; All treatments decreased the synthesis of grape volatile compounds	[35,67,119]
Methyl Jasmonate (MeJ)	Sangiovese	Delayed maturity, increased concentrations of several grape aroma classes, a rise in wine aroma concentrations with improved sensorial characteristics	[61]
Methyl Jasmonate (MeJ) and Phenylalanine (Phe)	Grenache	Both elicitors enhanced the volatile content of grenache grapes; MeJ improved terpenoids and $C_{13}$ norisoprenoids; most of the positive compounds were enhanced by Phe treated; Phe + MeJ increased concentrations of most volatiles	[120]
Methyl Jasmonate (MeJ)	Graciano and Tempranillo	MeJ increased the concentrations of several amino acids in Graciano; decreased the content of some amino acids in Tempranillo but did not affect the total amino acids content	[121]
Benzothiadiazole (BTH) and MeJ	Monastrell	No effect on alcohols and esters; increased concentrations of terpenes; synthesis of some terpenes only in treated wines; improved sensory qualities; increased levels of phenolic compounds	[122–125]
BTH and chitosan (CHT)	Groppello	CHT improved the volatile profile, flavor, and taste of Groppello wine, increased total acetals, and alcohols; BTH increased total acetals and esters	[126]

 Table 2. Influence of Some Elicitors on Grape and Wine Quality.

# 3.4. Chitosan (CHT)

Chitosan is a cationic polymer derived from the polymeric polysaccharide chitin. Chitosan can be applied directly to plants in a liquid state or the soil in powdery or liquid form [127]. Chitosan induces several beneficial responses in plants due to its cationic nature. The antimicrobial, antifungal, among other properties of chitosan, prevent pathogens from accessing mineral nutrients by disrupting potassium signaling in pathogens and preventing the pathogens from releasing mycotoxins [128–130]. Chitosan, through several investigations, has proven efficient in controlling grape pathogens, especially gray mold and powdery mildew, distressing grapevine diseases caused by *Botrytis cinerea* and *Erysiphe necator*, respectively [105–107,131]. Moreover, chitosan's influence on phenolic compounds [132,133], amino acids [119], volatile compounds [35,126], and other metabolites [12,134] has also been studied. According to some of these studies, chitosan treatment positively and negatively affected some quality parameters. For example, in the study reported by Gutiérrez-Gamboa et al. [119], they observed a significant decrease in the concentration of amino acids in chitosan-treated grapes compared to the control grapes. Irrespective of the grape cultivar and other factors, the effectiveness of chitosan treatment depends on the variations in the chitosan extraction and modification processes, such as the length of the polymer, the degree of acetylation, etc. [127,135]. Differences in these factors have resulted in different chitosan treatment responses in grapes, as cited in the literature [12,126,134].

#### 3.5. Methyl Jasmonate (MeJ)

Methyl Jasmonate (MeJ) is an elicitor capable of triggering the synthesis of secondary metabolites by inducing plant defense mechanisms [136]. Methyl Jasmonate (MeJ), as a derivative of jasmonic acid (JA), is widely used in viticulture due to its significant impact on grape metabolites such as volatile compounds [35,61,120,137]. Most recent MeJ studies are focused on the phenolic and volatile contents of grapes and wines since these compounds influence their sensorial quality to a greater extent. D'Onofrio et al. [61] and Román et al. [120], in their studies of MeJ application to Sangiovese and Grenache grapes, reported an increase in the concentration of volatile compounds in the treated samples compared to the respective control samples. However, after treating Tempranillo grapevines with MeJ, grape volatiles concentrations in the treated samples decreased relative to the control samples [35]. An indication that grape variety is a factor influencing the effectiveness of MeJ. Similarly, a study on the impact of MeJ on the concentrations of grape amino acids was influenced by variety and vintage [121].

In the context of phenolic compounds, the grape variety is not a limiting factor, as most studies have reported increased levels of phenolic compounds after MeJ application, irrespective of the variety [124,125,138,139]. However, seasonal variations impact the effectiveness of MeJ on grape quality components, especially in consecutively studied seasons. Methyl Jasmonate (MeJ) often improves the content of metabolites in one season and decreases the levels in the subsequent season, as reported in the following studies [121,125,136,137,139]. Regarding the time of treatment, MeJ, like other elicitors, is usually applied on grapes during the veraison stage. However, few studies sprayed MeJ on grapevines during veraison and mid-ripening and reported that phenolic compounds were enhanced better in samples treated during mid-ripening than samples treated during veraison [140,141]. Hence, they postulated that the optimum time for MeJ application could be a few weeks after veraison.

#### 3.6. Benzothiadiazole (BTH)

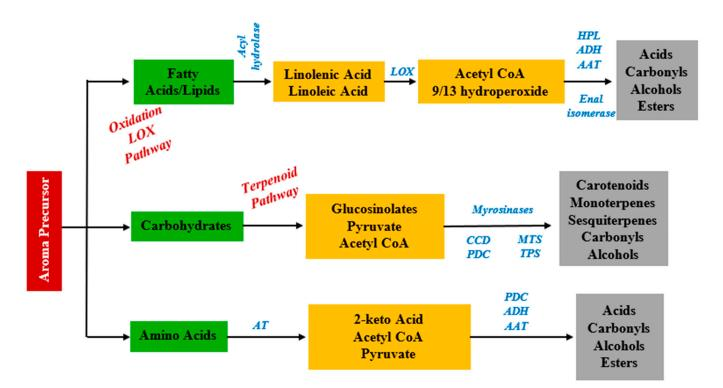
Benzo (1,2,3)-thiadiazole-7-carbothioic acid S-methyl ester (BTH), as reported in the literature, was isolated from a synthesis project aimed at isolating 2-benzylthio-3-furanylbenzoic acid methyl ester instead of BTH [142–144]. However, the authors discovered that BTH could trigger defense mechanisms in plants against several infections [142]. Benzothiadiazole, as a chemical elicitor, induces responses similar to the endogenous plant hormone salicylic acid (SA) at the molecular level. Thus, BTH is said to be a functional analog of salicylic acid (SA) that induces the activation of several enzymes, especially PAL, triggering the syntheses of bioactive secondary metabolites [21,111,134,144,145].

The application of BTH in viticulture has proven efficient in enhancing the polyphenol contents of grapes and their resulting wines in different grape varieties. BTH application to Monastrell grapevines at different ripening stages increased the accumulation of anthocyanins (in treated grapes) in both studied seasons [140]. Similarly, in the previous work by Paladines-Quezada et al. [137], an increase in the concentrations of anthocyanins and flavonols was reported in Monastrell BTH-treated grapes and wines compared to their respective control samples. Moreover, the application of BTH to different grape varieties improved the phenolic compounds and chromatic characteristics in the grapes and wines of Syrah and Merlot treated samples relative to their respective control samples [138].

These positive influences of BTH on polyphenols contents coupled with induced defense mechanisms in grapes are associated with a metabolic cost [21]. According to Wang et al. [21], the application of BTH reduces the concentrations of primary metabolites in treated grapes, especially the total soluble sugars, which serve as signaling molecules that modulate the set of genes involved in defense and metabolic responses. The authors postulated that the common precursor (UDP-glucose) of the sucrose metabolism pathway and phenylpropanoid pathway might have been directed towards the biosynthesis of polyphenol compounds while reducing the accumulation of soluble sugars. Consequently, the reduced levels of soluble sugars and other primary metabolites such as amino acids influence the volatile compositions and sensory quality of treated grapes and their resulting wines. The extent of the impact on these quality parameters differs with different varieties. Gómez-Plaza et al. [123], in their study of BTH application to Monastrell grapevines, reported a significant increase in the concentrations of various volatile classes, especially terpenoids and norisoprenoids, in BTH-treated grapes compared to the control grapes. Concerning the impact of BTH on wine volatiles, Vitalini et al. [126] treated Groppello Gentile grapevines with BTH for two consecutive seasons. Wines volatile profiles from the treated and untreated grapes were analyzed. The authors reported increased acetals and esters concentrations in BTH-treated wine during the first season and increased total esters concentration only in BTH-treated wine during the second vintage. All other volatile classes recorded low concentrations in BTH-treated wine compared to the wine from conventionally treated grapes in both seasons. However, Gómez-Plaza et al. [123], in their study of Monastrell wines from BTH-treated grapes, reported significant increases in the concentrations of alcohols, esters, terpenes, and norisoprenoids in BTH-treated wine compared to the control wine. Differences in the accumulation and concentrations of volatile compounds (Table 2) in these studies could be attributed to the differences in their primary metabolites as affected by BTH application and several other factors shown in Figure 3.

#### 3.7. Influence of Elicitors on Grape Aroma Biosynthesis

Aroma biosynthesis is a complex process that involves different metabolic pathways synchronized during development by several enzymes (Figure 4) [146–149]. External conditions such as elicitation influence the synthesis of volatile compounds [147]. The application of elicitors mainly impacts the composition of grape aroma in two ways. Elicitors modify the biosynthetic pathways, thus, influencing the accumulation and distribution of metabolites. On the other hand, elicitors enhance the absorption of water molecules into the berry cells, causing the size to expand and diluting soluble sugars and other primary metabolites, altering the volatile concentrations [4,150]. Accordingly, the aroma concentrations either increase or decrease depending on the skin-to-pulp ratio of the berry as influenced by the berry size because the grape skin is the essential site for the synthesis and storage of volatile aromas in large quantities [3,151].



**Figure 4.** Summarized biosynthesis pathways of major aromas in grapes. Aroma precursors are highlighted in green, common pathways are italicized in red, enzymes are italicized in blue, intermediate substrates and compounds are highlighted in yellow, and volatile compounds are highlighted in gray. LOX, lipoxygenase; HPL, fatty acid hydroperoxide lyase; ADH, alcohol dehydrogenase; AAT, alcohol acyltransferase; PDC, pyruvate decarboxylase; CCD, carotenoid cleavage dioxygenase; MTS, monoterpene synthase; TPS, terpene synthase; AT, aminotransferase; Acetyl CoA, acetyl coenzyme A.

The volatile compounds of most grape varieties are similar but differ after elicitation due to modifications in the pathways. The differences are most likely associated with the genes and enzymes in the biosynthesis pathways. Elicitors may have altered the aromarelated genes, and the associated enzymes could either be activated or deactivated [136,150]. Moreover, as secondary metabolites, volatile compounds also play vital physiological roles such as resisting pests, and attracting pollinators, among others [152,153]. For instance, terpenoids take part in the defense against herbivores, pathogens, and biotic and abiotic stressors [153,154]. Since the primary function of elicitors is to induce defense mechanisms, the concentration of terpenes increases specifically in most elicitor-treated grapes, as shown in numerous studies.

# 4. Conclusions

Volatile compounds are essential components of grape and wine and contribute significantly to the quality and consumer acceptance of the product. Studies have shown the ability of elicitors to enhance grape aroma quality as well as its anti-pathogenic benefits on grapes. Chitosan is involved in many antibacterial and antifungal activities and may positively or negatively affect a grape's volatile compounds and amino acid concentrations depending on its extraction and modification methods. Methyl Jasmonate (MeJ) has the potential to increase the concentrations of volatile compounds, especially terpenes and C13-norisoprenoids, with different concentrations among grape varieties. Conversely, benzothiadiazole (BTH) is very efficient in controlling grapevine diseases and improving grape phenolic compounds but has little influence on the concentration of most volatile compounds. Nevertheless, the combined impact of MeJ and BTH enhances grape quality better than BTH only.

Regardless of the elicitor type applied, its effectiveness is greatly influenced by grape genetics, seasonal variation, and application time. Most studies used elicitors at veraison, which yielded significant increases in grape qualities compared to the controls. However, few studies applied elicitors at the ripening stage and observed better improvement in grape qualities. Therefore, studies on the optimal application time of elicitors to different grape varieties are encouraged. Further studies could also focus on the modifications in grape genes related to the synthesis of volatile compounds after elicitors application.

**Author Contributions:** Conceptualization, R.S. and Y.J.; investigation, R.S.; writing—original draft preparation, R.S.; writing—review and editing, R.S., Y.J., C.C. and F.E.S.; supervision, Y.J. All authors have read and agreed to the published version of the manuscript.

**Funding:** This research was funded by the National Natural Science Foundation of China, grant number 32060514.

Institutional Review Board Statement: Not applicable.

Informed Consent Statement: Not applicable.

Data Availability Statement: Not applicable.

Conflicts of Interest: The authors declare no conflict of interest.

# References

- 1. FAO and OIV. *Table and Dried Grapes. FAO-OIV FOCUS 2016*. Food and Agriculture Organization of the United Nations and the International Organisation of Vine and Wine 2016. pp. 1–64. Available online: www.fao.org (accessed on 1 March 2022).
- 2. Jackson, R.S. Vineyard Practice; Elsevier: Amsterdam, The Netherlands, 2020; pp. 151–330. [CrossRef]
- González-Barreiro, C.; Rial-Otero, R.; Cancho-Grande, B.; Simal-Gándara, J. Wine Aroma Compounds in Grapes: A Critical Review. Crit. Rev. Food Sci. Nutr. 2015, 55, 202–218. [CrossRef] [PubMed]
- Alem, H.; Rigou, P.; Schneider, R.; Ojeda, H.; Torregrosa, L. Impact of agronomic practices on grape aroma composition: A review. J. Sci. Food Agric. 2019, 99, 975–985. [CrossRef] [PubMed]
- Thakur, M.; Sohal, B.S. Role of Elicitors in Inducing Resistance in Plants against Pathogen Infection: A Review. *ISRN Biochem.* 2013, 2013, 762412. [CrossRef] [PubMed]
- Garde-Cerdán, T.; Gutiérrez-Gamboa, G.; López, R.; Rubio-Bretón, P.; Pérez-Álvarez, E.P. Influence of foliar application of phenylalanine and urea at two doses to vineyards on grape volatile composition and amino acids content. *Vitis-J. Grapevine Res.* 2018, 57, 137–141. [CrossRef]
- 7. Caicedo-López, L.H.; Villagómez Aranda, A.L.; Sáenz de la O, D.; Gómez, C.E.Z.; Márquez, E.E.; Zepeda, H.R. Elicitors: Bioethical implications for agriculture and human health. *Rev. Bioet.* **2021**, *29*, 76–86. [CrossRef]
- Héloir, M.C.; Adrian, M.; Brulé, D.; Claverie, J.; Cordelier, S.; Daire, X.; Dorey, S.; Gauthier, A.; Lemaître-Guillier, C.; Negrel, J.; et al. Recognition of Elicitors in Grapevine: From MAMP and DAMP Perception to Induced Resistance. *Front. Plant Sci.* 2019, 10, 1117. [CrossRef]
- 9. European Commission. Communication from the Commission to the European Parliament, the European Council, the Council, the European Economic and Social Committee, and the Committee of the Regions: The European Green Deal; European Commission: Brussels, Belgium, 2019.
- 10. European Commission. *Communication from the Commission to the European Parliament, the Council, the European Economic and Social Committee, and the Committee of the Regions: A Farm to Fork Strategy for a Fair, Healthy and Environmentally-Friendly Food System;* European Commission: Brussels, Belgium, 2020.
- 11. FAO. The Future of Food and Agriculture–Alternative Pathways to 2050; FAO: Rome, Italy, 2018; ISBN 9789251301586.
- 12. Lemaitre-Guillier, C.; Dufresne, C.; Chartier, A.; Cluzet, S.; Valls, J.; Jacquens, L.; Douillet, A.; Aveline, N.; Adrian, M.; Daire, X. Vocs are relevant biomarkers of elicitor-induced defences in grapevine. *Molecules* **2021**, *26*, 4258. [CrossRef]
- Gutiérrez, N.; López-De-silanes, L.; Escott, C.; Loira, I.; Del Fresno, J.M.; Suárez-Lepe, J.A.; Morata, A. The effect of elicitors and canopy management in the chemical composition of vitis vinifera red varieties in warm and hot areas in spain. *Agronomy* 2021, 11, 1192. [CrossRef]
- Moreno-Escamilla, J.O.; Alvarez-Parrilla, E.; De La Rosa, L.A.; Núñez-Gastélum, J.A.; González-Aguilar, G.A.; Rodrigo-García, J. Preharvest Modulation of Postharvest Fruit and Vegetable Quality Effect of Elicitors in the Nutritional and Sensorial Quality of Fruits and Vegetables; Elsevier Inc.: Amsterdam, The Netherlands, 2018; ISBN 9780128098073.
- Gutiérrez-Gamboa, G.; Romanazzi, G.; Garde-Cerdán, T.; Pérez-Álvarez, E.P. A review of the use of biostimulants in the vineyard for improved grape and wine quality: Effects on prevention of grapevine diseases. *J. Sci. Food Agric.* 2019, *99*, 1001–1009. [CrossRef]

- Niimi, J.; Tomic, O.; Næs, T.; Bastian, S.E.P.; Jeffery, D.W.; Nicholson, E.L.; Maffei, S.M.; Boss, P.K. Objective measures of grape quality: From Cabernet Sauvignon grape composition to wine sensory characteristics. *Lwt-Food Sci. Technol.* 2020, 123, 109105. [CrossRef]
- 17. Mirás-Avalos, J.M.; Intrigliolo, D.S. Grape composition under abiotic constrains: Water stress and salinity. *Front. Plant Sci.* 2017, *8*, 851. [CrossRef] [PubMed]
- 18. Power, A.; Truong, V.K.; Chapman, J.; Cozzolino, D. From the laboratory to the vineyard-evolution of the measurement of grape composition using NIR spectroscopy towards high-throughput analysis. *High-Throughput* **2019**, *8*, 21. [CrossRef] [PubMed]
- Bondada, B.; Harbertson, E.; Shrestha, P.M.; Keller, M. Temporal extension of ripening beyond its physiological limits imposes physical and osmotic challenges perturbing metabolism in grape (*Vitis vinifera* L.) berries. *Sci. Hortic.* 2017, 219, 135–143. [CrossRef]
- 20. Poni, S.; Gatti, M.; Palliotti, A.; Dai, Z.; Duchêne, E.; Truong, T.T.; Ferrara, G.; Matarrese, A.M.S.; Gallotta, A.; Bellincontro, A.; et al. Grapevine quality: A multiple choice issue. *Sci. Hortic.* **2018**, 234, 445–462. [CrossRef]
- Wang, K.; Liao, Y.; Cao, S.; Di, H.; Zheng, Y. Effects of benzothiadiazole on disease resistance and soluble sugar accumulation in grape berries and its possible cellular mechanisms involved. *Postharvest Biol. Technol.* 2015, 102, 51–60. [CrossRef]
- Conde, C.; Silva, P.; Fontes, N.; Dias, A.; Tavares, R.; Sousa, M.; Agasse, A.; Delrot, S.; Gerós, H. Biochemical changes throughout grape berry development and fruit and wine quality. *Food* 2007, 1, 1–22.
- Rolland, F.; Baena-Gonzalez, E.; Sheen, J. Sugar sensing and signaling in plants: Conserved and novel mechanisms. *Annu. Rev. Plant Biol.* 2006, 57, 675–709. [CrossRef]
- 24. Wu, Y.; Zhang, W.; Song, S.; Xu, W.; Zhang, C.; Ma, C.; Wang, L.; Wang, S. Evolution of volatile compounds during the development of Muscat grape 'Shine Muscat' (Vitis labrusca × V. vinifera). *Food Chem.* **2020**, *309*, 125778. [CrossRef]
- 25. Jiang, B.; Zhang, Z. Volatile compounds of young wines from cabernet sauvignon, cabernet gernischet, and chardonnay varieties grown in the loess plateau region of china. *Molecules* **2010**, *15*, 9184–9196. [CrossRef]
- Garde-Cerdán, T.; Santamaría, P.; Rubio-Bretón, P.; González-Arenzana, L.; López-Alfaro, I.; López, R. Foliar application of proline, phenylalanine, and urea to Tempranillo vines: Effect on grape volatile composition and comparison with the use of commercial nitrogen fertilizers. *LWT-Food Sci. Technol.* 2015, 60, 684–689. [CrossRef]
- Koundouras, S.; Hatzidimitriou, E.; Karamolegkou, M.; Dimopoulou, E.; Kallithraka, S.; Tsialtas, J.T.; Zioziou, E.; Nikolaou, N.; Kotseridis, Y. Irrigation and rootstock effects on the phenolic concentration and aroma potential of vitis vinifera L. cv. Cabernet Sauvignon grapes. *J. Agric. Food Chem.* 2009, 57, 7805–7813. [CrossRef] [PubMed]
- Hjelmeland, A.K.; Ebeler, S.E. Glycosidically bound volatile aroma compounds in grapes and wine: A review. *Am. J. Enol. Vitic.* 2015, 66, 1–11. [CrossRef]
- Mahmoud, S.S.; Croteau, R.B. Strategies for transgenic manipulation of monoterpene biosynthesis in plants. *Trends Plant Sci.* 2002, 7, 366–373. [CrossRef]
- Yuan, F. Grape and Wine Aroma Influenced by Vine Nutrient Status, Vigor and Crop Levels in Oregon Pinot Noir. Doctor of Philosophy Dissertation, Oregon State University, Corvallis, OR, USA, 2016.
- Nagegowda, D.A. Plant volatile terpenoid metabolism: Biosynthetic genes, transcriptional regulation and subcellular compartmentation. FEBS Lett. 2010, 584, 2965–2973. [CrossRef]
- 32. Luan, F.; Wüst, M. Differential incorporation of 1-deoxy-D-xylulose into (3S)-linalool and geraniol in grape berry exocarp and mesocarp. *Phytochemistry* **2002**, *60*, 451–459. [CrossRef]
- 33. Belancic, A.; Agosin, E.; Ibacache, A.; Bordeu, E.; Baumes, R.; Razungles, A.; Bayonove, C. Influence of sun exposure on the aromatic composition of chilean Muscat grape cultivars Moscatel de Alejandria and Moscatel rosada. *Am. J. Enol. Vitic.* **1997**, *48*, 181–186.
- 34. Bureau, S.M.; Baumes, R.L.; Razungles, A.J. Effects of vine or bunch shading on the glycosylated flavor precursors in grapes of *Vitis vinifera* L. Cv. Syrah. *J. Agric. Food Chem.* **2000**, *48*, 1290–1297. [CrossRef]
- Gutiérrez-Gamboa, G.; Pérez-Álvarez, E.P.; Rubio-Bretón, P.; Garde-Cerdán, T. Changes on Grape Volatile Composition through Elicitation with Methyl Jasmonate, Chitosan, and a Yeast Extract in Tempranillo (Vitis vinifera L.) Grapevines; Elsevier: Amsterdam, The Netherlands, 2019; Volume 244, pp. 257–262.
- 36. Marais, J.; Hunter, J.J.; Haasbroek, P.D. Effect of Canopy Microclimate, Season and Region on Sauvignon blanc Grape Composition and Wine Quality. S. Afr. J. Enol. Vitic. 2017, 20, 19–30. [CrossRef]
- Young, P.R.; Eyeghe-Bickong, H.A.; du Plessis, K.; Alexandersson, E.; Jacobson, D.A.; Coetzee, Z.; Deloire, A.; Vivier, M.A. Grapevine plasticity in response to an altered microclimate: Sauvignon Blanc modulates specific metabolites in response to increased berry exposure. *Plant Physiol.* 2016, 170, 1235–1254. [CrossRef]
- 38. Robinson, A.L.; Boss, P.K.; Solomon, P.S.; Trengove, R.D.; Heymann, H.; Ebeler, S.E. Origins of Grape and Wine Aroma. Part 1. Chemical Components and Viticultural Impacts. *Am. J. Enol. Vitic.* **2014**, *65*, 1–24. [CrossRef]
- Yuan, F.; Qian, M.C. Development of C13-norisoprenoids, carotenoids and other volatile compounds in *Vitis vinifera* L. Cv. Pinot noir grapes. *Food Chem.* 2016, 192, 633–641. [CrossRef] [PubMed]
- 40. Razungles, A.J.; Gunata, Z.Y.; Pinatel, S.; Baumes, R.L.; Bayonove, C.L. Quantitative Studies on Terpenes, Norisoprenoides and their Precursors in Several Varieties of Grapes. *Sci. Aliment.* **1993**, *13*, 59–72.
- 41. Hardie, W.J.; Aggenbach, S.J.; Jaudzems, V.G. The plastids of the grape pericarp and their significance in isoprenoid synthesis. *Aust. J. Grape Wine Res.* **1996**, *2*, 144–154. [CrossRef]

- 42. Schwab, W.; Davidovich-Rikanati, R.; Lewinsohn, E. Biosynthesis of plant-derived flavor compounds. *Plant J.* **2008**, *54*, 712–732. [CrossRef] [PubMed]
- Feng, H.; Yuan, F.; Skinkis, P.A.; Qian, M.C. Influence of cluster zone leaf removal on Pinot noir grape chemical and volatile composition. *Food Chem.* 2015, 173, 414–423. [CrossRef]
- Bindon, K.A.; Dry, P.R.; Loveys, B.R. Influence of plant water status on the production of C13- norisoprenoid precursors in *Vitis vinifera* L. cv. cabernet sauvignon grape berries. *J. Agric. Food Chem.* 2007, 55, 4493–4500. [CrossRef]
- 45. Boubee, D.R. Research on 2-methoxy-3-isobutylpyrazine in grapes and wine. Acad. Amorim Bordx. 2003, 1–21.
- Sam, F.E.; Ma, T.Z.; Salifu, R.; Wang, J.; Jiang, Y.M.; Zhang, B.; Han, S.Y. Techniques for dealcoholization of wines: Their impact on wine phenolic composition, volatile composition, and sensory characteristics. *Foods* 2021, 10, 2498. [CrossRef]
- 47. Dunlevy, J.D.; Dennis, E.G.; Soole, K.L.; Perkins, M.V.; Davies, C.; Boss, P.K. A methyltransferase essential for the methoxypyrazinederived flavour of wine. *Plant J.* 2013, 75, 606–617. [CrossRef]
- Dunlevy, J.D.; Soole, K.L.; Perkins, M.V.; Dennis, E.G.; Keyzers, R.A.; Kalua, C.M.; Boss, P.K. Two O-methyltransferases involved in the biosynthesis of methoxypyrazines: Grape-derived aroma compounds important to wine flavour. *Plant Mol. Biol.* 2010, 74, 77–89. [CrossRef]
- Guillaumie, S.; Ilg, A.; Réty, S.; Brette, M.; Trossat-Magnin, C.; Decroocq, S.; Léon, C.; Keime, C.; Ye, T.; Baltenweck-Guyot, R.; et al. Genetic analysis of the biosynthesis of 2-methoxy-3-isobutylpyrazine, a major grape-derived aroma compound impacting wine quality. *Plant Physiol.* 2013, *162*, 604–615. [CrossRef] [PubMed]
- Sala, C.; Busto, O.; Guasch, J.; Zamora, F. Influence of vine training and sunlight exposure on the 3-alkyl-2-methoxypyrazines content in musts and wines from the *Vitis vinifera* variety Cabernet sauvignon. *J. Agric. Food Chem.* 2004, 52, 3492–3497. [CrossRef] [PubMed]
- 51. Darriet, P.; Thibon, C.; Dubourdieu, D. Aroma and aroma precursors in grape berry. *Biochem. Grape Berry* **2012**, *26*, 111–136. [CrossRef]
- Lei, Y.; Xie, S.; Chen, H.; Guan, X.; Zhang, Z. Behavior of 3-isobutyl-2-methoxypyrazine biosynthesis related to proposed precursor and intermediate in wine grape. *Food Chem.* 2019, 277, 609–616. [CrossRef] [PubMed]
- 53. Koch, A.; Doyle, C.L.; Matthews, M.A.; Williams, L.E.; Ebeler, S.E. 2-Methoxy-3-isobutylpyrazine in grape berries and its dependence on genotype. *Phytochemistry* **2010**, *71*, 2190–2198. [CrossRef]
- 54. Gregan, S.M.; Jordan, B. Methoxypyrazine Accumulation and O-Methyltransferase Gene Expression in Sauvignon blanc Grapes: The Role of Leaf Removal, Light Exposure, and Berry Development. *J. Agric. Food Chem.* **2016**, *64*, 2200–2208. [CrossRef]
- 55. Imelda, R.; Pan, B.S.; Sacks, G.L. Rapid measurement of 3-Alkyl-2-methoxypyrazine content of winegrapes to predict levels in resultant wines. *J. Agric. Food Chem.* 2009, *57*, 8250–8257. [CrossRef]
- 56. Hashizume, K.; Samuta, T. Grape maturity and light exposure affect berry methoxypyrazine concentration. *Am. J. Enol. Vitic.* **1999**, *50*, 194–198.
- 57. Kalua, C.M.; Boss, P.K. Evolution of volatile compounds during the development of cabernet sauvignon grapes (*Vitis vinifera* L.). *J. Agric. Food Chem.* **2009**, *57*, 3818–3830. [CrossRef] [PubMed]
- 58. Oliveira, J.M.; Faria, M.; Sá, F.; Barros, F.; Araújo, I.M. C6-alcohols as varietal markers for assessment of wine origin. *Anal. Chim. Acta* **2006**, *563*, 300–309. [CrossRef]
- Fang, Y.; Qian, M.C. Development of C6 and other volatile compounds in pinot noir grapes determined by stir bar sorptive extraction-GC-MS. In *Flavor Chemistry of Wine and Other Alcoholic Beverages*; Proceedings of the ACS Symposium Series; American Chemical Society: Washington, DC, USA, 2012; Volume 1104.
- 60. Salifu, R.; Zhang, Z.; Sam, F.E.; Li, J.; Ma, T.-Z.; Wang, J.; Han, S.-Y.; Jiang, Y.-M. Application of different fertilizers to cabernet sauvignon vines: Effects on grape aroma accumulation. *J. Berry Res.* **2021**, *Pre-press*, 1–17. [CrossRef]
- D'Onofrio, C.; Matarese, F.; Cuzzola, A. Effect of methyl jasmonate on the aroma of Sangiovese grapes and wines. *Food Chem.* 2018, 242, 352–361. [CrossRef] [PubMed]
- Less, H.; Galili, G. Principal transcriptional programs regulating plant amino acid metabolism in response to abiotic stresses. *Plant Physiol.* 2008, 147, 316–330. [CrossRef] [PubMed]
- 63. Yue, X.; Ju, Y.; Tang, Z.; Zhao, Y.; Jiao, X.; Zhang, Z. Effects of the severity and timing of basal leaf removal on the amino acids profiles of Sauvignon Blanc grapes and wines. J. Integr. Agric. 2019, 18, 2052–2062. [CrossRef]
- 64. Häusler, R.E.; Ludewig, F.; Krueger, S. Amino acids-A life between metabolism and signaling. *Plant Sci.* **2014**, 229, 225–237. [CrossRef]
- 65. Szabados, L.; Savouré, A. Proline: A multifunctional amino acid. Trends Plant Sci. 2010, 15, 89–97. [CrossRef]
- Fagard, M.; Launay, A.; Clément, G.; Courtial, J.; Dellagi, A.; Farjad, M.; Krapp, A.; Soulié, M.C.; Masclaux-Daubresse, C. Nitrogen metabolism meets phytopathology. J. Exp. Bot. 2014, 65, 5643–5656. [CrossRef]
- 67. Garde-Cerdán, T.; Portu, J.; López, R.; Santamaría, P. Effect of methyl jasmonate application to grapevine leaves on grape amino acid content. *Food Chem.* 2016, 203, 536–539. [CrossRef]
- Bell, S.J.; Henschke, P.A. Implications of nitrogen nutrition for grapes, fermentation and wine. *Aust. J. Grape Wine Res.* 2005, 11, 242–295. [CrossRef]
- 69. Bruwer, F.A.; du Toit, W.; Buica, A. Nitrogen and sulphur foliar fertilisation. S. Afr. J. Enol. Vitic. 2019, 40, 1–16. [CrossRef]
- Lasa, B.; Menendez, S.; Sagastizabal, K.; Muro, J.; Idoia, P.M.A. Foliar application of urea to "Sauvignon Blanc "and "Merlot "vines: Doses and time of application. *Plant Growth Regul.* 2012, 67, 73–81. [CrossRef]

- Linsenmeier, A.W.; Loos, U.; Löhnertz, O. Must composition and nitrogen uptake in a long-term trial as affected by timing of nitrogen fertilization in a cool-climate riesling vineyard. *Am. J. Enol. Vitic.* 2008, 59, 255–264.
- Gutiérrez-gamboa, G.; Garde-cerdán, T.; Gonzalo-diago, A.; Martínez-gil, A.M. Effect of different foliar nitrogen applications on the must amino acids and glutathione composition in Cabernet Sauvignon vineyard. *LWT-Food Sci. Technol.* 2016; 75, 147–154. [CrossRef]
- Garde-Cerdán, T.; López, R.; Portu, J.; González-Arenzana, L.; López-Alfaro, I.; Santamaría, P. Study of the effects of proline, phenylalanine, and urea foliar application to Tempranillo vineyards on grape amino acid content. Comparison with commercial nitrogen fertilisers. *Food Chem.* 2014, 163, 136–141. [CrossRef] [PubMed]
- 74. Garde-Cerdán, T.; Lorenzo, C.; Lara, J.F.; Prado, F.; Ancin-Azpilicueta, C.; Salinas, M.R. Study of the Evolution of Nitrogen Compounds during Grape Ripening. Application to Differentiate. *J. Agric. Food Chem.* **2009**, *57*, 2410–2419. [CrossRef]
- 75. Kliewer, W.M. Free Amino Acids and Other Nitrogenous Fractions in Wine Grapes. J. Food Sci. 1970, 35, 17–21. [CrossRef]
- 76. Kliewer, W.M. Changes in the concentration of free amino acids in grape berries during maturation. *Am. J. Enol. Vitic.* **1968**, *19*, 166–174.
- 77. Guan, L.; Wu, B.; Hilbert, G.; Li, S.; Gomès, E.; Delrot, S.; Dai, Z. Cluster shading modifies amino acids in grape (*Vitis vinifera* L.) berries in a genotype- and tissue-dependent manner. *Food Res. Int.* **2017**, *98*, 2–9. [CrossRef]
- 78. Gutiérrez-Gamboa, G.; Garde-Cerdán, T.; Portu, J.; Moreno-Simunovic, Y.; Martínez-Gil, A.M. Foliar nitrogen application in Cabernet Sauvignon vines: Effects on wine flavonoid and amino acid content. *Food Res. Int.* **2017**, *96*, 46–53. [CrossRef]
- 79. Jamiołkowska, A. Natural compounds as elicitors of plant resistance against diseases and new biocontrol strategies. *Agronomy* **2020**, *10*, 173. [CrossRef]
- 80. Baenas, N.; García-Viguera, C.; Moreno, D.A. Elicitation: A tool for enriching the bioactive composition of foods. *Molecules* **2014**, 19, 13541–13563. [CrossRef]
- Moreno-Pérez, A.; Martínez-Ferri, E.; Pliego-Alfaro, F.; Pliego, C. Elicitors and Plant Defence. JOJ Hortic. Arboric. 2020, 2, 95–96. [CrossRef]
- Azmina, N.; Malik, A.; Kumar, I.S.; Nadarajah, K. Elicitor and Receptor Molecules: Orchestrators of Plant Defense and Immunity. *Mol. Sci.* 2020, 21, 963. [CrossRef]
- Zehra, A.; Raytekar, N.A.; Meena, M.; Swapnil, P. Efficiency of microbial bio-agents as elicitors in plant defense mechanism under biotic stress: A review. *Curr. Res. Microb. Sci.* 2021, *2*, 100054. [CrossRef] [PubMed]
- Romera, F.J.; García, M.J.; Lucena, C.; Martínez-Medina, A.; Aparicio, M.A.; Ramos, J.; Alcántara, E.; Angulo, M.; Pérez-Vicente, R. Induced Systemic Resistance (ISR) and Fe Deficiency Responses in Dicot Plants. *Front. Plant Sci.* 2019, 10, 287. [CrossRef] [PubMed]
- 85. Zheng, F.; Chen, L.; Zhang, P.; Zhou, J.; Lu, X.; Tian, W. Carbohydrate polymers exhibit great potential as effective elicitors in organic agriculture: A review. *Carbohydr. Polym.* 2020, 230, 115–637. [CrossRef]
- 86. Katagiri, F.; Tsuda, K. Understanding the plant immune system. Mol. Plant-Microbe Interact. 2010, 23, 1531–1536. [CrossRef]
- 87. Bigeard, J.; Colcombet, J.; Hirt, H. Signaling mechanisms in pattern-triggered immunity (PTI). *Mol. Plant* 2015, *8*, 521–539. [CrossRef]
- Trapet, P.; Kulik, A.; Lamotte, O.; Jeandroz, S.; Bourque, S.; Nicolas-Francès, V.; Rosnoblet, C.; Besson-Bard, A.; Wendehenne, D. NO signaling in plant immunity: A tale of messengers. *Phytochemistry* 2015, 112, 72–79. [CrossRef]
- Mejía-Teniente, L.; Torres-Pacheco, I.; González-Chavira, M.; Ocampo-Velazquez, R.; Herrera-Ruiz, G.; Chapa-Oliver, A.; Guevara-González, R. Use of elicitors as an approach for sustainable agriculture. *Afr. J. Biotechnol.* 2002, 9, 9155–9162.
- Balint-Kurti, P. The plant hypersensitive response: Concepts, control and consequences. *Mol. Plant Pathol.* 2019, 20, 1163–1178. [CrossRef]
- 91. Schreiner, M. Vegetable crop management strategies to increase the quantity of phytochemicals. *Eur. J. Nutr.* **2005**, *44*, 85–94. [CrossRef] [PubMed]
- Delaunois, B.; Farace, G.; Jeandet, P.; Clément, C.; Baillieul, F.; Dorey, S.; Cordelier, S. Elicitors as alternative strategy to pesticides in grapevine? Current knowledge on their mode of action from controlled conditions to vineyard. *Environ. Sci. Pollut. Res.* 2014, 21, 4837–4846. [CrossRef] [PubMed]
- 93. Kanrar, S.; Venkateswari, J.C.; Kirti, P.B.; Chopra, V.L. Integration of jasmonic acid and light irradiation for enhancement of anthocyanin biosynthesis in *Vitis vinifera* suspension cultures. *Plant Sci.* 2002, *162*, 459–468. [CrossRef]
- Cho, H.Y.; Son, S.Y.; Rhee, H.S.; Yoon, S.Y.H.; Lee-Parsons, C.W.T.; Park, J.M. Synergistic effects of sequential treatment with methyl jasmonate, salicylic acid and yeast extract on benzophenanthridine alkaloid accumulation and protein expression in Eschscholtzia californica suspension cultures. J. Biotechnol. 2008, 135, 117–122. [CrossRef]
- 95. Nerva, L.; Pagliarani, C.; Pugliese, M.; Monchiero, M.; Gonthier, S.; Gullino, M.L.; Gambino, G.; Chitarra, W. Grapevine phyllosphere community analysis in response to elicitor application against powdery mildew. *Microorganisms* **2019**, *7*, 662. [CrossRef]
- Parra-Torrejón, B.; Ramírez-Rodríguez, G.B.; Gimenez-Bañon, M.J.; Moreno-Olivares, J.D.; Paladines-Quezada, D.F.; Gil-Munoz, R.; Delgado-López, J.M. Nanoelicitors with prolonged retention and sustained release to produce beneficial compounds in wines. *Environ. Sci. Nano* 2021, *8*, 3524–3535. [CrossRef]
- 97. Campayo, A.; de la Hoz, K.S.; Mercedes García-Martínez, M.; Rosario Salinas, M.; Alonso, G.L. Novel endotherapy-based applications of ozonated water to bobal grapevines: Effect on grape quality. *Agronomy* **2020**, *10*, 1218. [CrossRef]

- Van Aubel, G.; Buonatesta, R.; Van Cutsem, P. COS-OGA: A novel oligosaccharidic elicitor that protects grapes and cucumbers against powdery mildew. Crop Prot. 2014, 65, 129–137. [CrossRef]
- 99. Qiao, F.; Chang, X.L.; Nick, P. The cytoskeleton enhances gene expression in the response to the Harpin elicitor in grapevine. *J. Exp. Bot.* **2010**, *61*, 4021–4031. [CrossRef]
- 100. Chang, X.; Nick, P. Defence signalling triggered by Flg22 and Harpin is integrated into a different stilbene output in Vitis cells. *PLoS ONE* **2012**, *7*, e40446. [CrossRef]
- 101. Varnier, A.L.; Sanchez, L.; Vatsa, P.; Boudesocque, L.; Garcia-Brugger, A.; Rabenoelina, F.; Sorokin, A.; Renault, J.H.; Kauffmann, S.; Pugin, A.; et al. Bacterial rhamnolipids are novel MAMPs conferring resistance to Botrytis cinerea in grapevine. *Plant Cell Environ.* 2009, 32, 178–193. [CrossRef] [PubMed]
- 102. Trouvelot, S.; Varnier, A.L.; Allègre, M.; Mercier, L.; Baillieul, F.; Arnould, C.; Gianinazzi-Pearson, V.; Klarzynski, O.; Joubert, J.M.; Pugin, A.; et al. A β-1,3 glucan sulfate induces resistance in grapevine against Plasmopara viticola through priming of defense responses, including HR-like cell death. *Mol. Plant-Microbe Interact.* 2008, 21, 232–243. [CrossRef] [PubMed]
- 103. Chalal, M.; Winkler, J.B.; Gourrat, K.; Trouvelot, S.; Adrian, M.; Schnitzler, J.P.; Jamois, F.; Daire, X. Sesquiterpene volatile organic compounds (VOCs) are markers of elicitation by sulfated laminarine in grapevine. *Front. Plant Sci.* 2015, *6*, 350. [CrossRef] [PubMed]
- 104. Aziz, A.; Gauthier, A.; Bézier, A.; Poinssot, B.; Joubert, J.M.; Pugin, A.; Heyraud, A.; Baillieul, F. Elicitor and resistance-inducing activities of β-1,4 cellodextrins in grapevine, comparison with β-1,3 glucans and α-1,4 oligogalacturonides. *J. Exp. Bot.* 2007, 58, 1463–1472. [CrossRef]
- 105. Aziz, A.; Trotel-Aziz, P.; Dhuicq, L.; Jeandet, P.; Couderchet, M.; Vernet, G. Chitosan oligomers and copper sulfate induce grapevine defense reactions and resistance to gray mold and downy mildew. *Phytopathology* **2006**, *96*, 1188–1194. [CrossRef]
- 106. Trotel-Aziz, P.; Couderchet, M.; Vernet, G.; Aziz, A. Chitosan stimulates defense reactions in grapevine leaves and inhibits development of Botrytis cinerea. *Eur. J. Plant Pathol.* **2006**, *114*, 405–413. [CrossRef]
- 107. Lucini, L.; Baccolo, G.; Rouphael, Y.; Colla, G.; Bavaresco, L.; Trevisan, M. Chitosan treatment elicited defence mechanisms, pentacyclic triterpenoids and stilbene accumulation in grape (*Vitis vinifera* L.) bunches. *Phytochemistry* 2018, 156, 1–8. [CrossRef]
- Bru, R.; Sellés, S.; Casado-Vela, J.; Belchí-Navarro, S.; Pedreño, M.A. Modified cyclodextrins are chemically defined glucan inducers of defense responses in grapevine cell cultures. J. Agric. Food Chem. 2006, 54, 65–71. [CrossRef]
- 109. Laquitaine, L.; Gomès, E.; François, J.; Marchive, C.; Pascal, S.; Hamdi, S.; Atanassova, R.; Delrot, S.; Coutos-Thévenot, P. Molecular basis of ergosterol-induced protection of grape against Botrytis cinerea: Induction of type I LTP promoter activity, WRKY, and stilbene synthase gene expression. *Mol. Plant-Microbe Interact.* 2006, *19*, 1103–1112. [CrossRef]
- 110. Iriti, M.; Rossoni, M.; Borgo, M.; Faoro, F. Benzothiadiazole enhances resveratrol and anthocyanin biosynthesis in grapevine, meanwhile improving resistnce to Botrytis cinerea. J. Agric. Food Chem. 2004, 52, 4406–4413. [CrossRef]
- Iriti, M.; Rossoni, M.; Borgo, M.; Ferrara, L.; Faoro, F. Induction of resistance to gray mold with benzothiadiazole modifies amino acid profile and increases proanthocyanidins in grape: Primary versus secondary metabolism. *J. Agric. Food Chem.* 2005, 53, 9133–9139. [CrossRef] [PubMed]
- 112. Hamiduzzaman, M.M.; Jakab, G.; Barnavon, L.; Neuhaus, J.M.; Mauch-Mani, B. β-Aminobutyric acid-induced resistance against downy mildew in grapevine acts through the potentiation of callose formation and jasmonic acid signaling. *Mol. Plant-Microbe Interact.* 2005, 18, 819–829. [CrossRef] [PubMed]
- Belhadj, A.; Saigne, C.; Telef, N.; Cluzet, S.; Bouscaut, J.; Corio-Costet, M.F.; Mérillon, J.M. Methyl jasmonate induces defense responses in grapevine and triggers protection against Erysiphe necator. J. Agric. Food Chem. 2006, 54, 9119–9125. [CrossRef] [PubMed]
- 114. Belhadj, A.; Telef, N.; Cluzet, S.; Bouscaut, J.; Corio-Costet, M.F.; Mérillon, J.M. Ethephon elicits protection against Erysiphe necator in grapevine. *J. Agric. Food Chem.* 2008, *56*, 5781–5787. [CrossRef]
- Lachhab, N.; Sanzani, S.M.; Adrian, M.; Chiltz, A.; Balacey, S.; Boselli, M.; Ippolito, A.; Poinssot, B. Soybean and casein hydrolysates induce grapevine immune responses and resistance against Plasmopara viticola. *Front. Plant Sci.* 2014, *5*, 716. [CrossRef]
- 116. Vezzulli, S.; Civardi, S.; Ferrari, F.; Bavaresco, L. Methyl jasmonate treatment as a trigger of resveratrol synthesis in cultivated grapevine. *Am. J. Enol. Vitic.* **2007**, *58*, 530–533.
- 117. Yue, X.; Shi, P.; Tang, Y.; Zhang, H.; Ma, X.; Ju, Y.; Zhang, Z. Effects of methyl jasmonate on the monoterpenes of Muscat Hamburg grapes and wine. *J. Sci. Food Agric.* 2021, *101*, 3665–3675. [CrossRef]
- 118. Garde-Cerdán, T.; Gutiérrez-Gamboa, G.; Baroja, E.; Rubio-Bretón, P.; Pérez-Álvarez, E.P. Influence of methyl jasmonate foliar application to vineyard on grape volatile composition over three consecutive vintages. *Food Res. Int.* 2018, 112, 274–283. [CrossRef]
- 119. Gutiérrez-Gamboa, G.; Portu, J.; Santamaría, P.; López, R.; Garde-Cerdán, T. Effects on grape amino acid concentration through foliar application of three different elicitors. *Food Res. Int.* **2017**, *99*, 688–692. [CrossRef]
- 120. Román, S.M.S.; Garde-Cerdán, T.; Baroja, E.; Rubio-Bretón, P.; Pérez-Álvarez, E.P. Foliar application of phenylalanine plus methyl jasmonate as a tool to improve Grenache grape aromatic composition. *Sci. Hortic.* **2020**, 272, 1–8. [CrossRef]
- Gutiérrez-Gamboa, G.; Pérez-Álvarez, E.P.; Rubio-Bretón, P.; Garde-Cerdán, T. Foliar application of methyl jasmonate to Graciano and Tempranillo vines: Effects on grape amino acid content during two consecutive vintages. *Oeno One* 2019, 53, 1–19. [CrossRef]
- 122. Ruiz-García, Y.; López-Roca, J.M.; Bautista-Ortín, A.B.; Gil-Muñoz, R.; Gómez-Plaza, E. Effect of combined use of benzothiadiazole and methyl jasmonate on volatile compounds of monastrell wine. *Am. J. Enol. Vitic.* **2014**, *65*, 238–243. [CrossRef]

- 123. Gómez-Plaza, E.; Mestre-Ortuño, L.; Ruiz-García, Y.; Fernández-Fernández, J.I.; López-Roca, J.M. Effect of benzothiadiazole and methyl jasmonate on the volatile compound composition of *Vitis vinifera* L. Monastrell grapes and wines. *Am. J. Enol. Vitic.* 2012, 63, 394–401. [CrossRef]
- Ruiz-García, Y.; Romero-Cascales, I.; Bautista-Ortín, A.B.; Gil-Muñoz, R.; Martínez-Cutillas, A.; Gómez-Plaza, E. Increasing bioactive phenolic compounds in grapes: Response of six monastrell grape clones to benzothiadiazole and methyl jasmonate treatments. Am. J. Enol. Vitic. 2013, 64, 459–465. [CrossRef]
- 125. Ruiz-García, Y.; Romero-Cascales, I.; Gil-Muñoz, R.; Fernández-Fernández, J.I.; López-Roca, J.M.; Gómez-Plaza, E. Improving grape phenolic content and wine chromatic characteristics through the use of two different elicitors: Methyl jasmonate versus benzothiadiazole. J. Agric. Food Chem. 2012, 60, 1283–1290. [CrossRef]
- 126. Vitalini, S.; Ruggiero, A.; Rapparini, F.; Neri, L.; Tonni, M.; Iriti, M. The application of chitosan and benzothiadiazole in the vineyard (*Vitis vinífera* L. cv Groppello Gentile) changes the aromatic profile and sensory attributes of wine. *Food Chem.* 2014, 162, 192–205. [CrossRef]
- 127. Sharp, R.G. A review of the applications of chitin and its derivatives in agriculture to modify plant-microbial interactions and improve crop yields. *Agronomy* **2013**, *3*, 757–793. [CrossRef]
- 128. El Hadrami, A.; Adam, L.R.; El Hadrami, I.; Daayf, F. Chitosan in plant protection. Mar. Drugs 2010, 8, 968–987. [CrossRef]
- 129. Badawy, M.E.I.; Rabea, E.I. A Biopolymer Chitosan and Its Derivatives as Promising Antimicrobial Agents against Plant Pathogens and Their Applications in Crop Protection. *Int. J. Carbohydr. Chem.* 2011, 2011, 1–29. [CrossRef]
- Singh, A.; Gairola, K.; Upadhyay, V.; Kumar, J. Chitosan: An elicitor and antimicrobial Bio-resource in plant protection. *Agric. Rev.* 2018, 39, 163–168. [CrossRef]
- Ait Barka, E.; Eullaffroy, P.; Clément, C.; Vernet, G. Chitosan improves development, and protects *Vitis vinifera* L. against Botrytis cinerea. *Plant Cell Rep.* 2004, 22, 608–614. [CrossRef] [PubMed]
- Portu, J.; López, R.; Baroja, E.; Santamaría, P.; Garde-Cerdán, T. Improvement of grape and wine phenolic content by foliar application to grapevine of three different elicitors: Methyl jasmonate, chitosan, and yeast extract. *Food Chem.* 2016, 201, 213–221. [CrossRef] [PubMed]
- 133. Iriti, M.; Vitalini, S.; Di Tommaso, G.; D'Amico, S.; Borgo, M.; Faoro, F. New chitosan formulation prevents grapevine powdery mildew infection and improves polyphenol content and free radical scavenging activity of grape and wine. *Aust. J. Grape Wine Res.* 2011, 17, 263–269. [CrossRef]
- 134. Miliordos, D.E.; Tsiknia, M.; Kontoudakis, N.; Dimopoulou, M.; Bouyioukos, C.; Kotseridis, Y. Impact of application of abscisic acid, benzothiadiazole and chitosan on berry quality characteristics and plant associated microbial communities of vitis vinifera l var. Mouhtaro plants. *Sustainability* 2021, 13, 5802. [CrossRef]
- 135. Li, K.; Xing, R.; Liu, S.; Li, P. Chitin and Chitosan Fragments Responsible for Plant Elicitor and Growth Stimulator. J. Agric. Food Chem. 2020, 68, 12203–12211. [CrossRef]
- Gutiérrez-Gamboa, G.; Mateluna-Cuadra, R.; Díaz-Gálvez, I.; Mejía, N.; Verdugo-Vásquez, N. Methyl jasmonate applications in viticulture: A tool to increase the content of flavonoids and stilbenes in grapes and wines. *Horticulturae* 2021, 7, 133. [CrossRef]
- Paladines-Quezada, D.F.; Moreno-Olivares, J.D.; Fernández-Fernández, J.I.; Bleda-Sánchez, J.A.; Martínez-Moreno, A.; Gil-Muñoz, R. Elicitors and pre-fermentative cold maceration: Effects on polyphenol concentration in monastrell grapes and wines. *Biomolecules* 2019, 9, 671. [CrossRef]
- Gil-Muñoz, R.; Bautista-Ortín, A.B.; Ruiz-García, Y.; Fernández-Fernández, J.I.; Gómez-Plaza, E. Improving phenolic and chromatic characteristics of monastrell, merlot and syrah wines by using methyl jasmonate and benzothiadiazole. *Oeno One* 2017, 51, 17–27. [CrossRef]
- Gil-Muñoz, R.; Fernández-Fernández, J.I.; Crespo-Villegas, O.; Garde-Cerdán, T. Elicitors used as a tool to increase stilbenes in grapes and wines. *Food Res. Int.* 2017, 98, 34–39. [CrossRef]
- Paladines-Quezada, D.F.; Fernández-Fernández, J.I.; Moreno-Olivares, J.D.; Bleda-Sánchez, J.A.; Gómez-Martínez, J.C.; Martínez-Jiménez, J.A.; Gil-Muñoz, R. Application of elicitors in two ripening periods of vitis vinifera l. Cv monastrell: Influence on anthocyanin concentration of grapes and wines. *Molecules* 2021, 26, 1689. [CrossRef]
- 141. Gómez-Plaza, E.; Bautista-Ortín, A.B.; Ruiz-García, Y.; Fernández-Fernández, J.I.; Gil-Muñoz, R. Effect of elicitors on the evolution of grape phenolic compounds during ripening period. *J. Sci. Food Agric.* 2017, *3*, 977–983. [CrossRef] [PubMed]
- 142. Kunz, W.; Schurter, R.; Maetzke, T. The chemistry of benzothiadiazole plant activators. Pestic. Sci. 1997, 50, 275–282. [CrossRef]
- 143. Ruiz-García, Y.; Gómez-Plaza, E. Elicitors: A tool for improving fruit phenolic content. Agriculture 2013, 3, 33–52. [CrossRef]
- 144. Bektas, Y.; Eulgem, T. Synthetic plant defense elicitors. Front. Plant Sci. 2015, 5, 804. [CrossRef] [PubMed]
- 145. Ge, Y.; Tang, Q.; Li, C.; Duan, B.; Li, X.; Wei, M.; Li, J. Acibenzolar-S-methyl treatment enhances antioxidant ability and phenylpropanoid pathway of blueberries during low temperature storage. *LWT-Food Sci. Technol.* **2019**, *110*, 48–53. [CrossRef]
- 146. El Hadi, M.A.M.; Zhang, F.J.; Wu, F.F.; Zhou, C.H.; Tao, J. Advances in fruit aroma volatile research. *Molecules* 2013, *18*, 8200–8229. [CrossRef]
- Defilippi, B.G.; Manríquez, D.; Luengwilai, K.; González-Agüero, M. Chapter 1 Aroma Volatiles. Biosynthesis and Mechanisms of Modulation During Fruit Ripening. *Adv. Bot. Res.* 2009, 50, 1–37. [CrossRef]
- 148. Ilc, T.; Werck-Reichhart, D.; Navrot, N. Meta-analysis of the core aroma components of grape and wine aroma. *Front. Plant Sci.* **2016**, *7*, 1472. [CrossRef]
- 149. Lin, J.; Massonnet, M.; Cantu, D. The genetic basis of grape and wine aroma. Hortic. Res. 2019, 6, 1–24. [CrossRef]

- Li, W.; Li, W.; Yang, S.; Ma, Z.; Zhou, Q.; Mao, J.; Han, S.; Chen, B. Transcriptome and Metabolite Conjoint Analysis Reveals that Exogenous Methyl Jasmonate Regulates Monoterpene Synthesis in Grape Berry Skin. J. Agric. Food Chem. 2020, 68, 5270–5281. [CrossRef]
- Giacosa, S.; Ossola, C.; Botto, R.; Río Segade, S.; Paissoni, M.A.; Pollon, M.; Gerbi, V.; Rolle, L. Impact of specific inactive dry yeast application on grape skin mechanical properties, phenolic compounds extractability, and wine composition. *Food Res. Int.* 2019, 116, 1084–1093. [CrossRef] [PubMed]
- 152. Ali, K.; Maltese, F.; Choi, Y.H.; Verpoorte, R. Metabolic constituents of grapevine and grape-derived products. *Phytochem. Rev.* **2010**, *9*, 357–378. [CrossRef] [PubMed]
- 153. Mele, M.A.; Kang, H.M.; Lee, Y.T.; Islam, M.Z. Grape terpenoids: Flavor importance, genetic regulation, and future potential. *Crit. Rev. Food Sci. Nutr.* **2021**, *61*, 1429–1447. [CrossRef] [PubMed]
- 154. Wang, H.; Nagegowda, D.A.; Rawat, R.; Bouvier-Navé, P.; Guo, D.; Bach, T.J.; Chye, M.-L. Overexpression of Brassica juncea wild-type and mutant HMG-CoA synthase 1 in Arabidopsis up-regulates genes in sterol biosynthesis and enhances sterol production and stress tolerance. *Plant Biotechnol. J.* 2012, 10, 31–42. [CrossRef]