

Article



Towards Better Concordance among Contextualized Evaluations in FAST-GDM Problems

Marcelo Loor ^{1,2,*,†}, Ana Tapia-Rosero ^{2,*,†} and Guy De Tré ^{1,†}

- ¹ Department of Telecommunications and Information Processing, Ghent University, Sint-Pietersnieuwstraat 41, B-9000 Ghent, Belgium; Guy.DeTre@UGent.be
- ² Department of Electrical and Computer Engineering, ESPOL Polytechnic University, Campus Gustavo Galindo V. Km. 30.5 Vía Perimetral, P.O. Box 09-01-5863, Guayaquil, Ecuador
- * Correspondence: Marcelo.Loor@UGent.be (M.L.); atapia@espol.edu.ec (A.T.R.)

† These authors contributed equally to this work.

Abstract: A flexible attribute-set group decision-making (FAST-GDM) problem consists in finding the most suitable option(s) out of the options under consideration, with a general agreement among a heterogeneous group of experts who can focus on different attributes to evaluate those options. An open challenge in FAST-GDM problems is to design consensus reaching processes (CRPs) by which the participants can perform evaluations with a high level of consensus. To address this challenge, a novel algorithm for reaching consensus is proposed in this paper. By means of the algorithm, called FAST-CR-XMIS, a participant can reconsider his/her evaluations after studying the most influential samples that have been shared by others through contextualized evaluations. Since exchanging those samples may make participants' understandings more like each other, an increase of the level of consensus is expected. A simulation of a CRP where contextualized evaluations of newswire stories are characterized as augmented intuitionistic fuzzy sets (AIFS) shows how FAST-CR-XMIS can increase the level of consensus among the participants during the CRP.

check for updates

Citation: Loor, M.; Tapia-Rosero, A.; De Tré, G. Towards Better Concordance among Contextualized Evaluations in FAST-GDM Problems. *Mathematics* **2021**, *9*, 93. https://doi.org/10.3390/math9010093

Received: 1 December 2020 Accepted: 28 December 2020 Published: 4 January 2021

Publisher's Note: MDPI stays neutral with regard to jurisdictional claims in published maps and institutional affiliations.



Copyright: © 2021 by the authors. Licensee MDPI, Basel, Switzerland. This article is an open access article distributed under the terms and conditions of the Creative Commons Attribution (CC BY) license (https://creativecommons.org/ licenses/by/4.0/). **Keywords:** augmented intuitionistic fuzzy sets; contextualized evaluations; group decision-making; recurrent evaluations; consensus reaching process; computational intelligence; explainable artificial intelligence; explainable support vector machine classification

1. Introduction

Group decision-making (GDM) is concerned with choosing the most adequate option among several potential options. While a straightforward strategy for solving a GDM problem is to reach a decision without the agreement of the participants, a more inclusive one consists in making a decision with a general agreement among them [1]. Since a unanimous agreement might be difficult to reach, a partial agreement may be preferable to make a decision [2–4]. The level of agreement is expected to be higher in cooperative environments. Scientific or medical decisions where participants are willing to share their knowledge are examples of such environments [5–7]. In contrast, lower levels of agreement are expected in non-cooperative environments where participants are reluctant to share their knowledge (e.g., political or economical decisions) [5,8,9]. In situations where some participants have more expertise than others, the agreement on the decision might be highly influenced by the expertise of such participants [10–12].

Bearing in mind that participants of a GDM problem might have access to multiple sources of information [1,13–15], models that manage homogeneous [16–18] and heterogeneous information [13,19–21] in GDM can be found in the literature. Models handling homogeneous information often represent the attribute values characterizing the options through a single domain (e.g., numerical, interval-valued or linguistic domain). In contrast, models handling heterogeneous information usually transform different domains into one to handle those values [19]. Nevertheless, a single domain does not guarantee an agreement on which aspects or attributes of the options should be considered in their evaluation. This is the case when a heterogeneous group of participants, i.e., participants having different levels of knowledge, areas of expertise and personal backgrounds, differ in their opinions [22]. For instance, consider an editorial team, consisting of an agronomist, an economist and an editor, trying to reach an agreement on the articles (potential options) to be published in a special issue on ecological and safe transport of agricultural products. The agronomist might focus on aspects (attributes) like agricultural crop categories ('soil', 'wheat', 'corn', etc.) during the evaluation of the articles. The economist might pay attention to aspects like 'costs' and 'delivery time'. Finally, the editor might focus on aspects like 'originality', 'relevance' and 'linguistic quality'.

A modular approach to handle heterogeneous information has been proposed in [23]. In that approach, the participants may carry out their own selection of attributes to perform their evaluations. However, this approach does not consider situations where the participants share their attributes to solve a GDM problem. Such a situation has been studied in [24]. In that work, the authors define a flexible attribute-set group decision-making (FAST-GDM) problem in which the participants may be suggested to refocus their attention on a shared collection of attributes that were initially observed by some persons, but unobserved by others.

In FAST-GDM two processes can be identified: a consensus reaching process (CRP) and a selection process (SP). During the CRP, the participants try to agree on the most suitable option(s) with a satisfactory level of consensus [1,25,26]. If a satisfactory level of consensus is reached, a SP starts by selecting the option(s) according to the preferences of the participants [14,16]. To quantify the level of consensus in a CRP, a moderator can be supported by indices, e.g., a concordance index between the evaluations given by the participants [27]. In the case of FAST-GDM, the usability of several theoretical concordance indices has been studied in [28].

Designing CRPs for the participants to perform evaluations with a high level of consensus in FAST-GDM is a key challenge. To address this challenge, a novel variant of the CRP proposed in [24] is described in this paper. The variant, called flexible attribute-set consensus reaching by exchange of the most influential samples (FAST-CR-XMIS), aims at increasing the level of consensus by additionally exchanging the most influential samples identified by the participants (experts or non-experts) during the evaluation process. Such samples are well-known by the participants according to their individual experiences and are regarded as relevant cases to put the evaluated options in context. For instance, if the above-mentioned agronomist might recall an old article included in a previous special issue on ecological and safe transport of agricultural products, which is intrinsically connected to a new article. The agronomist might then use the old article to contextualize the evaluation of the new article. In this regard, the idea behind FAST-CR-XMIS is that, after exchanging the most influential samples, the participants' understandings about the problem will become better attuned to each other and, thus, the collective level of consensus will be increased.

To model and handle the previous idea, a mathematical framework based on augmented intuitionistic fuzzy sets (AIFSs) [29] is used within FAST-CR-XMIS. As will be shown in the next section, the FAST-GDM problem is mathematically modeled using this framework. Thus, FAST-CR-XMIS makes use of this framework to, e.g., quantify the level of consensus among the evaluations performed during a CRP.

In addition to increasing the level of consensus, a key advantage of FAST-CR-XMIS is that it may be used to perform recurrent CRPs, where a particular group (or panel) of participants is established to carry out periodic evaluations in a given GDM problem. In this case, since the participants' understanding about the problem will become better attuned to each other after the first CRP, forthcoming CRPs are expected to be even more efficient.

To show how FAST-CR-XMIS works, a computerized simulation of a CRP in which a given number of participants try to reach an agreement on the category of newswire stories is presented in Section 4. Before, in Section 2 the definitions and formal notations that are used throughout the paper are introduced. Next, a comprehensive explanation of the novel FAST-CR-XMIS algorithm is presented in Section 3. The results of the simulation are presented in Section 5 and a discussion about these is presented in Section 6. Finally, the paper concludes in Section 7 with some future research directions.

2. Preliminaries

As has been mentioned above, group decision-making is usually understood as a process by which a group of experts (Since participants in GDM are considered to have some expertise on the subject under discussion, hereafter the term 'experts' is used for referring to them.) try to reach a collective decision about potential solutions for a particular problem. During that process, each expert evaluates the potential solutions, called options, according to his/her knowledge or experience. Mathematically, such evaluations can be described as follows:

Consider a discrete collection $X = \{x_1, \dots, x_n\}$ consisting of the potential solutions for a given problem, as well as a collection $A \subseteq X$ consisting of the suitable options for this problem. Consider also a collection $E = \{E_1, \dots, E_m\}$ representing a group of experts who have been asked to evaluate the level to which each option $x_i \in X$ satisfies a proposition p having the canonical form ' x_i IS A' meaning x_i is member of A and hence is considered a suitable option.

In the framework of fuzzy set theory [30], the evaluation of the level to which x_i satisfies p performed by an expert $E_j \in E$ can be characterized by a membership grade $\mu_{A \otimes E_j}(x_i)$, which is a number in the unit interval [0,1] where 0 and 1 respectively represent the lowest and the highest membership level. Hence, the evaluations of the options performed by E_j can be denoted by a fuzzy set of suitable options, say $A_{\otimes E_i}$, such that

$$A_{@E_i} = \left\{ \langle x_i, \mu_{A@E_i}(x_i) \rangle \mid (x_i \in X) \land \left(0 < \mu_{A@E_i}(x_i) \le 1 \right) \right\}.$$

$$\tag{1}$$

Notice that, in this framework the evaluation of p is considered as being a matter of degree, i.e., the evaluation of p is not limited to the lowest and the highest membership levels, but all the values in between.

In circumstances where E_j hesitates about the level to which x_i satisfies p, such an evaluation can be better described in the framework of intuitionistic fuzzy sets (IFSs) [31,32]. In this framework, the evaluation can be characterized by an IFS element $\langle x_i, \mu_{A@E_j}(x_i), \nu_{A@E_j}(x_i) \rangle$, in which the components $\mu_{A@E_j}(x_i)$ and $\nu_{A@E_j}(x_i)$ respectively represent the levels of membership and nonmembership of x_i to the IFS $A_{@E_j}$. Thus, the evaluations performed by E_j can be denoted by an IFS, say $A_{@E_i}$, such that

$$A_{@E_{j}} = \left\{ \langle x_{i}, \mu_{A@E_{j}}(x_{i}), \nu_{A@E_{j}}(x_{i}) \rangle \mid (x_{i} \in X) \land \left(0 \le \mu_{A@E_{j}}(x_{i}) + \nu_{A@E_{j}}(x_{i}) \le 1 \right) \right\}, \qquad (2)$$

where $0 \le \mu_{A@E_j}(x_i) + \nu_{A@E_j}(x_i) \le 1$ represents the consistency condition. A hesitation margin defined by $h_{A@E_j}(x_i) = 1 - (\mu_{A@E_j}(x_i) + \nu_{A@E_j}(x_i))$ has been proposed to represent the hesitation of E_j during the evaluation of the membership and nonmembership levels [31,32].

In situations where a heterogeneous group of experts try to find a collective decision, experts might like to express not only the level to which x_i satisfies p, but also the reasons justifying that level. That is, experts might like to perform contextualized evaluations of p. Such contextualized evaluations can be described in the augmented framework proposed in [29]. In this framework, a contextualized evaluation of the level to which x_i satisfies p carried out by an expert E_j can be characterized by an augmented appraisal degree (AAD). An AAD, say $\hat{\mu}_{A@E_j}(x_i)$, is a pair $\langle \mu_{A@E_j}(x_i), F_{\mu_{A@E_j}}(x_i) \rangle$, whose components denote the level $\mu_{A@E_j}(x_i)$ to which x_i satisfies p, as well as the particular collection (More specifically this collection might be represented by a list, a set, a multi-set, among others.) $F_{\mu_{A@E_j}}(x_i)$ of the x_i 's features that have been relevant to the evaluation according to the knowledge about A possessed by E_j , further denoted by $K_{A@E_i}$.

The augmentation of IFS elements by means of AADs has also been proposed in [29]. An augmented IFS element $\langle x_i, \hat{\mu}_{A@E_j}(x_i), \hat{\nu}_{A@E_j}(x_i) \rangle$ consists of both a membership AAD $\hat{\mu}_{A@E_j}(x_i)$ and a nonmembership AAD $\hat{\nu}_{A@E_j}(x_i)$. While the meaning of $\hat{\mu}_{A@E_j}(x_i)$ is the same as described above, $\hat{\nu}_{A@E_j}(x_i)$ is a pair $\langle \nu_{A@E_j}(x_i), F_{\nu_{A@E_j}}(x_i) \rangle$ whose components denote the level $\nu_{A@E_j}(x_i)$ to which x_i dissatisfies p and the collection $F_{\nu_{A@E_j}}(x_i)$ of the x_i 's features considered by E_j for quantifying the nonmembership level. Hence, the contextualized evaluations performed by E_j can be denoted by an augmented IFS (AIFS) (The terms Atanassov insuitionistic fuzzy set (AIFS) and augmented Atanassov intuitionistic fuzzy set (AAIFS) are also found in the literature.), say $\hat{A}_{@E_i}$, such that

$$\hat{A}_{@E_j} = \left\{ \langle x_i, \hat{\mu}_{A@E_j}(x_i), \hat{\nu}_{A@E_j}(x_i) \rangle \mid (x_i \in X) \land \left(0 \le \mu_{A@E_j}(x_i) + \nu_{A@E_j}(x_i) \le 1 \right) \right\}.$$
(3)

As can be noticed, the condition $0 \le \mu_{A@E_j}(x_i) + \nu_{A@E_j}(x_i) \le 1$ has been inherited from the original definition of an IFS. A depiction of the contextualized evaluations performed by E_j characterized as an AIFS is shown in Figure 1.

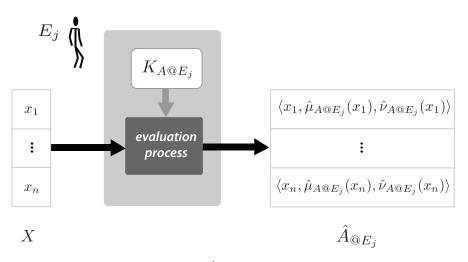


Figure 1. Contextualized evaluations $\hat{A}_{@E_j}$ of the options $X = \{x_1, \dots, x_n\}$ satisfying the proposition x_i IS A' performed by Expert E_i according to the expert's knowledge $K_{A@E_i}$.

In [24], the authors make use of the above-mentioned characterization to define a FAST-GDM problem as follows:

Let $A_{@E_j}$ be an AIFS representing the contextualized evaluations given by an expert $E_j \in E$, and let

$$\hat{A} = \{ \langle x_i, \hat{\mu}_A(x_i), \hat{\nu}_A(x_i) \rangle \mid (x_i \in X) \land (0 \le \mu_A(x_i) + \nu_A(x_i) \le 1) \}$$
(4)

be an AIFS representing the computed overall collective evaluation of the group of experts. Let also $\operatorname{cix}(\cdot, \cdot)$ be a function, named concordance index, that is used for computing the level of concordance between $\hat{A}_{@E_j}$ and \hat{A} such that it obtains a maximum value when the concordance between them is the highest. Under these considerations, a FAST-GDM problem runs into finding the most suitable option(s) with a general agreement among the experts. That is, finding the most suitable option(s) in such a way that the aggregation of the concordance indices (e.g., the average $\frac{1}{m} \sum_{E_j \in E} \operatorname{cix}(\hat{A}_{@E_j}, \hat{A})$ where *m* denotes the number of experts) is maximized.

A way to compute a concordance index between the individual and collective evaluations is by means of a function $S(\cdot, \cdot)$ that computes the similarity between the AIFSs that represent those evaluations [28], i.e., the concordance index between $\hat{A}_{@E_j}$ and \hat{A} can be computed through the expression $\operatorname{cix}(\hat{A}_{@E_j}, \hat{A}) = S(\hat{A}_{@E_j}, \hat{A})$.

Functions that compute the similarity between two IFSs, say *J* and *A*, have been proposed in [28] to compute the concordance index between the individual and collective evaluations. Among those functions, one can find the following proposed in [33]:

$$S_{SK1}(J,A) = 1 - f(l(J,A), l(J,A^{c})),$$
(5)

$$S_{SK2}(J,A) = \frac{1 - f(l(J,A), l(J,A^c))}{1 + f(l(J,A), l(J,A^c))},$$
(6)

$$S_{SK3}(J,A) = \frac{(1 - f(l(J,A), l(J,A^c)))^2}{(1 + f(l(J,A), l(J,A^c)))^2}$$
(7)

and

$$S_{SK4}(J,A) = \frac{e^{-f(l(J,A),l(J,A^c))} - e^{-1}}{1 - e^{-1}},$$
(8)

where A^c is the complement of A, i.e.,

$$A^{c} = \{ \langle x_{i}, \nu_{A}(x_{i}), \mu_{A}(x_{i}) \rangle | (x_{i} \in X) \land (0 \le \mu_{A}(x_{i}) + \nu_{A}(x_{i}) \le 1) \},$$
(9)

l(J, A) represents the Hamming distance between A and J, i.e.,

$$l(J,A) = \frac{1}{2n} \sum_{i=1}^{n} (|\mu_A(x_i) - \mu_J(x_i)| + |\nu_A(x_i) - \nu_J(x_i)| + |h_A(x_i) - h_J(x_i)|),$$
(10)

and

$$f(l(J,A), l(J,A^{c})) = \frac{l(J,A)}{l(J,A) + l(J,A^{c})}.$$
(11)

It is worth mentioning that the flat operator, $\exists \cdot \Vdash$, which turns an AIFS into an IFS by excluding the feature collections contained in each of its elements [28], can be used for converting $\hat{A}_{@E_i}$ and \hat{A} into IFSs *J* and *A* respectively.

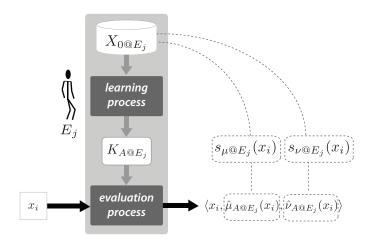
The above-mentioned concepts are used in the next section to describe a novel variant of the method for reaching consensus in FAST-GDM problems proposed in [24].

3. Increasing the Concordance by Exchanging the Most Influential Samples

As indicated in Section 1, a CRP and a SP are commonly used for solving a FAST-GDM problem [24]. During the CRP, each expert is first asked to evaluate the options. Then, the collective evaluations and the level of consensus are computed. If the computed level is not enough and asking the experts to perform a new round of evaluations is possible, the experts are given feedback on their evaluations and the CRP starts all over again. If the computed level is enough, the selection of the best suitable option(s) based on the computed collective evaluations is performed during the SP. Otherwise, the experts are notified that no consensus has been reached. The novel FAST-CR-XMIS, which aims at increasing the level of consensus in a CRP, is described in this section.

3.1. Idea behind FAST-CR-XMIS

During the evaluation of an option, an expert can recall one or more samples that show what he/she understands as suitable (or unsuitable) options for a given problem. Since such samples have an influence on his/her evaluation, the expert can use them to put the evaluation in context –cf. [34,35] where similar ideas have been used to handle subjective evaluations carried out by persons with different background. For instance, Figure 2 depicts a case in which an expert, say E_j , considers $s_{\mu@E_j}(x_i)$ as a good sample to put the evaluation of x_i satisfying the proposition ' x_i IS A' in context, which is reflected in the AAD $\hat{\mu}_{A@E_j}(x_i)$. In this case, E_j also considers that $s_{\nu@E_j}(x_i)$ is a good sample to contextualize the evaluation of the level to which x_i dissatisfies ' x_i IS A', which is reflected in the AAD $\hat{\nu}_{A@E_j}(x_i)$. Notice that $s_{\mu@E_j}(x_i)$ and $s_{\nu@E_j}(x_i)$ are part of the training collection $X_{0@E_i}$ used by E_j to acquire the knowledge $K_{A@E_i}$ about the (collection A of) suitable



options. This knowledge is then used during the evaluation of the potential options included in a collection $X = \{x_1, \dots, x_n\}$.

Figure 2. Expert E_j makes use of the most influential samples, $s_{\mu@E_j}(x_i)$ and $s_{\nu@E_j}(x_i)$, to contextualize his/her evaluation of the option x_i . These samples are part of the training collection $X_{0@E_j}$ used by E_i to learn about the (collection A of) suitable options.

The samples $s_{\mu@E_j}(x_i)$ and $s_{\nu@E_j}(x_i)$ detected by E_j are included into two collections, M_{μ_A} and M_{ν_A} , along with the samples detected by other experts. These collections of influential samples can be shared among the experts in such a way that the experts can study those samples and choose some of them to update their knowledge models.

In that regard, the idea behind FAST-CRP-XMIS is for experts to use their updated knowledge models to perform a new round of evaluations. Since the updated knowledge models of all the experts might be more aligned to each other after the exchange of the influential samples, an increment of the level of consensus among the new evaluations is expected. This idea is depicted in Figure 3. Notice that, after a round of contextualized evaluations, each expert E_j can use the collections $M_{\mu_A}^*$ and $M_{\nu_A}^*$, which are subsets of M_{μ_A} and M_{ν_A} respectively, along with the training collection $X_{0@E_j}$ to update his/her knowledge $K_{A@E_j}$ –here, the use of $M_{\mu_A}^*$ and $M_{\nu_A}^*$ reflect the fact that E_j might put his/her attention only on some of the samples included in M_{μ_A} and M_{ν_A} for updating his/her knowledge. After that, E_j can use the updated knowledge to perform a new evaluation of the level to which x_i satisfies ' x_i IS A'.

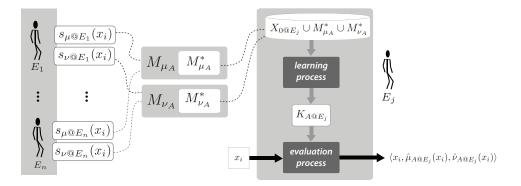


Figure 3. Expert E_j studies the samples in M_{μ_A} and M_{ν_A} and uses $M_{\mu_A}^* \subseteq M_{\mu_A}$ and $M_{\nu_A}^* \subseteq M_{\nu_A}$ along with the training collection $X_{0@E_j}$ to update his/her knowledge $K_{A@E_j}$ about the (collection A of) suitable options.

The above-mentioned idea is implemented in Algorithm 1. The algorithm takes the same inputs used by the algorithm FAST-CR proposed in [24], i.e., a collection of experts (*E*), a collection of potential solutions (*X*), a consensus threshold (τ) and the maximum number of iterations (η) that is allowed while trying to reach consensus. Like FAST-CR, FAST-CR-XMIS tries to obtain (a collection of) contextualized evaluations (\hat{A}) so that the computed level of consensus is greater than or equal to the required consensus threshold (τ). FAST-CR-XMIS returns a collection of collective evaluations and a flag that indicates whether a consensus has been reached or not.

Like in FAST-CR, four logical phases are identified in FAST-CR-XMIS: characterization, aggregation, quantification and feedback. In the characterization phase the evaluations performed by the experts (see Line 6) are characterized as AIFSs (see Lines 7–8). Such evaluations are aggregated and, then, included into the collection of collective evaluations during the aggregation phase (see Lines 10–15). The collective level of consensus is computed during the quantification phase (see Line 16). The experts are given feedback on their evaluations through the feedback phase (see Lines 26–30).

In addition to those four phases, a fifth assembling phase is considered in FAST-CR-XMIS (see Lines 18–25). During this phase, the most influential samples $s_{\mu@E_j}(x_i)$ and $s_{\nu@E_j}(x_i)$ detected by each expert are included into the collections M_{μ_A} and M_{ν_A} respectively.

Even though the main difference between FAST-CR-XMIS and FAST-CR is the assembling phase, another difference exists in the feedback phase. In FAST-CR, each expert is notified with a suggestion on how to modify the evaluation of x_i taking into account the collection of x_i 's attributes $F_{\mu_A}(x_i)$ and $F_{\nu_A}(x_i)$, which are respectively part of the AADs $\hat{\mu}_A(x_i)$ and $\hat{\nu}_A(x_i)$ of the AIFS element $\langle x_i, \hat{\mu}_A(x_i), \hat{\nu}_A(x_i) \rangle$. In contrast, in FAST-CR-XMIS each expert is additionally notified with a suggestion on how to modify the evaluation of x_i considering the most influential samples detected for x_i : while $M_{\mu_A}(x_i)$ is offered in the case of the level to which x_i is a suitable option (see Line 29), $M_{\nu_A}(x_i)$ is offered in the case of the level to which x_i is an unsuitable option (see Line 30). It is worth mentioning that the suggestions to modify the evaluations of x_i in FAST-CR-XMIS are based on the most influential samples included in $M_{\mu_A}(x_i)$ and $M_{\nu_A}(x_i)$, which complement to the aggregated collections of attributes included in $F_{\mu_A}(x_i)$ and $F_{\nu_A}(x_i)$. Thus, the experts can choose between selecting the samples to update their understandings or using the values of the attributes to modify a specific evaluation.

Regarding the interpretation of the notification, while $\mu_A(x_i) - \mu_{A@E_j}(x_i) > 0$ suggests that E_j should increase $\mu_{A@E_j}(x_i)$ to an extent $|\mu_A(x_i) - \mu_{A@E_j}(x_i)|$, the expression $\mu_A(x_i) - \mu_{A@E_j}(x_i) < 0$ suggests that E_j should decrease $\mu_{A@E_j}(x_i)$ to the same extent. Likewise, while $\nu_A(x_i) - \nu_{A@E_j}(x_i) > 0$ suggests that E_j should increase $\nu_{A@E_j}(x_i)$ to an extent $|\nu_A(x_i) - \nu_{A@E_j}(x_i)|$, the expression $\nu_A(x_i) - \nu_{A@E_j}(x_i) > 0$ suggests that E_j should increase $\nu_{A@E_j}(x_i)$ to an extent $|\nu_A(x_i) - \nu_{A@E_j}(x_i)|$, the expression $\nu_A(x_i) - \nu_{A@E_j}(x_i) < 0$ indicates that E_j should decrease $\nu_{A@E_j}(x_i)$ to the same extent.

Even though it is not explicitly mentioned in Algorithm 1, the study of the most influential samples and the update of the knowledge models carried out by each expert are expected to happen before a new round of evaluations. As previously stated, each expert might use the samples in $M_{\mu_A}^*$ and $M_{\nu_A}^*$, which are subsets of of M_{μ_A} and M_{ν_A} respectively, for updating the knowledge models. In this regard, since different knowledge models exist, each of them having specific update mechanisms, handling them all is outside the scope of this paper. However, an example that illustrates how those knowledge models work and can be updated is provided in the simulation presented in the next section.

Alg	orithm 1: FAST-CR-XMIS.	
/:	* $E\colon$ Experts; $X\colon$ Options; $ au\colon$ Consensus threshold; $\eta\colon$ Maximum	
Б	number of rounds	*/
	vata: E, X, τ, η * consensusReached: true or false, \hat{A} : collective evaluations	*/
	esult: consensus Reached, \hat{A}	* /
	* $\leftarrow 0$ /* Current level of consensus	*/
	* $\leftarrow 0$ /* Current number of rounds	
	$\leftarrow X \qquad \qquad /* \text{ Number of options}$	*/
	$x \leftarrow E $ /* Number of experts	*/
1	epeat	
6	waitForAllEvaluations (E, X) /* Characterize the evaluations as AIFSs	¥/
7	foreach $E_i \in E$ do	*/
8	$\begin{vmatrix} \hat{A}_{@E_j} \leftarrow \texttt{readEvaluationFrom}(E_j) \end{vmatrix}$	
9	$\hat{A} \leftarrow \{\}$	
,	/* Aggregate the evaluations for each option	*/
10	foreach $x_i \in X$ do	,
11	$\mu_A(x_i) \leftarrow \frac{1}{n} \sum_{E_i \in E} \mu_{A@E_i}(x_i)$	
12	$F_{\mu_A}(x_i) \leftarrow \bigcup_{E_i \in E} F_{\mu_{A \otimes E_i}}(x_i)$	
13	$\nu_A(x_i) \leftarrow \frac{1}{n} \sum_{E_i \in E} \nu_A \otimes_{E_i}(x_i)$	
14	$F_{\nu_A}(x_i) \leftarrow \bigcup_{E_j \in E} F_{\nu_{A \otimes E_j}}(x_i)$	
15	$\hat{A} \leftarrow \hat{A} \cup \{ \langle x_i, \langle \mu_A(x_i), F_{\mu_A}(x_i) \rangle, \langle \nu_A(x_i), F_{\nu_A}(x_i) \rangle \} \}$	
	/* Compute the collective concordance index	*/
16	$\tau^* \leftarrow \frac{1}{m} \sum_{E_j \in E} \operatorname{cix}(\hat{A}_{@E_j}, \hat{A})$	
17	if $\tau^* < \tau$ then	
	/* Assemble the most influential samples for each option.	*/
18 19	foreach $x_i \in X$ do $M_{\mu_A}(x_i) \leftarrow \{\}$	
20	$ \begin{array}{c} M_{\mu_A}(x_l) + 0 \\ M_{\nu_A}(x_l) \leftarrow \end{array} $	
21	foreach $E_i \in E$ do	
22	$s_{\mu@E_i}(x_i) \leftarrow \texttt{mostInfluentialPositive}(\hat{A}_{@E_i}(x_i))$	
23	$s_{v@E_i}(x_i) \leftarrow \text{mostInfluentialNegative}(\hat{A}_{@E_i}(x_i))$	
24	$M_{\mu_A}(x_i) \leftarrow M_{\mu_A}(x_i) \cup \{s_{\mu \otimes E_j}(x_i)\}$	
25	$M_{\nu_A}(x_i) \leftarrow M_{\nu_A}(x_i) \cup \{s_{\nu@E_i}(x_i)\}$	
	/* Give the experts feedback on their evaluations	*/
26	foreach $E_i \in E$ do	• /
27	notify $(E_j, 'Level of consensus:', cix(\hat{A}_{@E_i}, \hat{A}))$	
28	foreach $x_i \in X$ do	
	/* Adapt $\mu_{A@E_i}(x_i)$ according to $M_{\mu_A}(x_i)$ or $F_{\mu_A}(x_i)$	*/
29	notify(E_i , 'Suggested action:', x_i , $\mu_A(x_i)$ –	
	$\mu_{A@E_i}(x_i), M_{\mu_A}(x_i), F_{\mu_A}(x_i))$	
	/* Adapt $v_{A@E_i}(x_i)$ according to $M_{\nu_A}(x_i)$ or $F_{\nu_A}(x_i)$	*/
30	notify(E_j , 'Suggested action:', x_i , $v_A(x_i)$ –	
	$\nu_{A@E_i}(x_i), M_{\nu_A}(x_i), F_{\nu_A}(x_i))$	
31	$\eta^* \leftarrow \eta^* + 1$	
1	ntil $(\tau^* \ge \tau)$ or $(\eta^* > \eta)$	
	$msensus Reached \leftarrow (\tau^* \ge \tau)$	
	eturn consensusReached, Â	

4. Simulation

In this section, a computerized simulation of a CRP in which a configurable number of experts try to reach consensus on the category of newswire stories is described. This simulation has been created to show how the novel FAST-CR-XMIS can help to increase the level of consensus among the participants in FAST-GDM problems.

As mentioned in Section 2, an AIFS $A_{@E_j}$ can be used for denoting the contextualized evaluations of a collection $X = \{x_1, \dots, x_n\}$ of potential options (newswire stories) satisfying the proposition ' x_i belongs to category A', which are performed by an expert E_j according to the knowledge $K_{A@E_j}$ that the expert has on how a typical story in category A looks like (see Figure 1). Since such an AIFS is used inside Algorithm 1, a learning process and an evaluation process are needed to obtain $K_{A@E_j}$ and $\hat{A}_{@E_j}$ respectively. For the sake of illustration, the learning process and the augmented evaluation process applied in explainable support vector machine classification (XSVMC) [36] have been used for this simulation–other techniques like those proposed in [37] can also be applied.

To develop the simulation, a collection consisting of 21578 newswire stories provided by Reuters, Ltd., named Reuters-21578 [38], has been used. Among those newswire stories, 5108 stories related to one or more categories in $C = \{acq, corn, earn, grain, ship, wheat\}$ were distributed among a configurable number of *m* experts ($m \ge 2$) to build a training collection $X_{0@E_j}$ for each expert E_j where $j \le m$. For instance, Table 1 shows the distribution of newswire stories among experts E_1 , E_2 and E_3 (i.e., m = 3). Notice that the number of stories assigned to E_3 differs from E_1 and E_2 to imitate by some means the heterogeneity of this group.

Category	E_1	E_2	E_3	
acq	551	551	386	
corn	61	61	37	
earn	960	960	789	
grain	145	145	104	
ship	66	66	59	
wheat	71	71	56	

Table 1. Example of the distribution of newswire stories among experts E_1 , E_2 and E_3 .

To obtain a knowledge model $K_{A@E_j}$, the XSVMC learning process requires each of the stories in $X_{0@E_j}$ being associated with a label that indicates whether the story belongs to the category *A*. Thus, to obtain, e.g., $K_{corn@E_j}$, which represents the knowledge about the category corn possessed by E_j , the articles in $X_{0@E_j}$ were labeled following an 'one-versusthe-rest' strategy, i.e., the stories belonging to corn were labeled as positive examples, while the stories that do not belong to this category were labeled as negative examples.

To obtain a collection of contextualized evaluations $A_{@E_j}$, the XSVMC evaluation process requires a knowledge model $K_{A@E_j}$ and a collection X consisting of the stories subject to evaluation. Hence, to simulate the evaluations of the level to which the stories in X belong to the category corn performed by E_j , $K_{corn@E_j}$ along with X were used as input in the XSVMC evaluation process. The main advantage of using XSVMC for the simulation is that the XSVMC evaluation process makes use of the most influential support vectors to contextualize the evaluations and, thus, it makes the obtention of the most influential samples (i.e., newswire stories) easier (see Lines 21–25 in Algorithm 1).

To compute the concordance index between the collection $\hat{A}_{@E_j}$ consisting of the evaluations performed by E_j and the collection \hat{A} consisting of the collective evaluations, Equations (5)–(8) have been used in the simulation–the interested reader is referred to [39] for an open-source implementation of these concordance indices in FAST-GDM problems. If the computed collective concordance index is less than the required level of consensus in a particular round (see Line 16 in Algorithm 1), the most influential samples are incorporated

into the training collections and a new XSVMC learning process is performed for each expert before the next round of evaluations is initiated (see Figure 3).

To measure the effect of the updated (knowledge) models on the level of consensus, the collective concordance indices τ_{first}^* and τ_{last}^* , corresponding to the first and last rounds respectively, were computed in 420 simulated FAST-CR-XMIS processes. Each category $A \in C$, each number of experts $m \in \{2, \dots, 8\}$ and 10 different test collections, say X_1, \dots, X_{10} , each containing between 15 and 19 newswire stories, were used as input of these FAST-CR-XMIS processes. The results are presented in the next section.

5. Experimental Results

The averages $\bar{\tau}_{first}^*$ and $\bar{\tau}_{last}^*$ of the computed collective concordance indices τ_{first}^* and τ_{last}^* per category corresponding to the FAST-CR-XMIS processes simulated with m = 3 and m = 8 experts are shown in Tables 2 and 3 respectively – the tables corresponding to the FAST-CR-XMIS processes simulated with 2, 4, 5, 6 and 7 experts are shown in Appendix A. In these tables, the collective concordance computed with SK1 (cf. Equation (5)), SK2 (cf. Equation (6)), SK3 (cf. Equation (7)), and SK4 (cf. Equation (8)) are listed. For example, the average of the collective concordance indices computed with SK1 after completing the first and last rounds of the FAST-CR-XMIS process simulated to reach consensus on the category corn with m = 3 experts are $\bar{\tau}_{first}^* = 0.87$ and $\bar{\tau}_{last}^* = 0.95$ respectively (see Table 2). In this case, the percent variance is computed by $(\bar{\tau}_{last}^* - \bar{\tau}_{first}^*)/\bar{\tau}_{first}^* = 10\%$. Notice that, independently of the function used to compute the concordance indices, the percent variance is positive for each category.

Table 2. Average of the computed collective concordance indices per category (m = 3).

	SK1				SK2			SK3		SK4			
Category	$\bar{\tau}^*_{first}$	$ar{ au}^*_{last}$	%var	$\bar{\tau}^*_{first}$	$ar{ au}^*_{last}$	%var	$\bar{\tau}^*_{first}$	$\bar{\tau}^*_{last}$	%var	$\bar{\tau}^*_{first}$	$ar{ au}^*_{last}$	%var	
acq	0.85	0.94	11	0.75	0.89	20	0.57	0.81	41	0.78	0.91	16	
corn	0.87	0.95	10	0.77	0.91	18	0.60	0.83	38	0.81	0.92	15	
earn	0.85	0.94	11	0.74	0.89	20	0.57	0.80	42	0.78	0.91	17	
grain	0.87	0.95	10	0.77	0.91	18	0.60	0.83	38	0.80	0.92	15	
ship	0.87	0.95	10	0.77	0.91	18	0.60	0.83	38	0.81	0.93	15	
wheat	0.87	0.95	10	0.77	0.91	18	0.60	0.83	38	0.80	0.92	15	

Table 3. Average of the computed collective concordance indices per category (m = 8).

	SK1				SK2			SK3		SK4			
Category	$ar{ au}^*_{first}$	$ar{ au}^*_{last}$	%var										
acq	0.83	0.94	13	0.72	0.90	24	0.53	0.81	51	0.76	0.91	20	
corn	0.85	0.95	12	0.74	0.91	22	0.56	0.83	47	0.78	0.93	19	
earn	0.83	0.94	14	0.72	0.89	25	0.53	0.80	52	0.76	0.91	21	
grain	0.84	0.95	12	0.74	0.91	23	0.56	0.82	48	0.78	0.92	19	
ship	0.85	0.95	12	0.74	0.91	22	0.56	0.83	47	0.78	0.93	19	
wheat	0.85	0.95	12	0.74	0.91	22	0.56	0.82	47	0.78	0.92	19	

Such positive increments of the concordance indices are also depicted in Figure 4. Notice that the increments of the concordance indices in FAST-CR-XMIS processes simulated with 8 experts are greater than the increments of the concordance indices in FAST-CR-XMIS processes simulated with 3 experts. Bear in mind that the higher the concordance the higher the consensus.

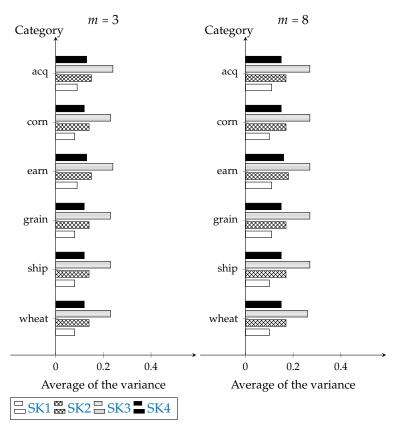


Figure 4. Average of the variance of the computed collective concordance indices per category (m = 3 and m = 8).

Figures 5–8 show, in that order, the variation of the concordance indices τ_{first}^* and τ_{last}^* computed with SK1, SK2, SK3 and SK4 in FAST-CR-XMIS processes about the category corn simulated with different numbers of experts ($2 \le m \le 8$). Notice that, regardless the function used to compute the concordance indices, in general the variation of τ_{last}^* is less than the variation of τ_{first}^* .

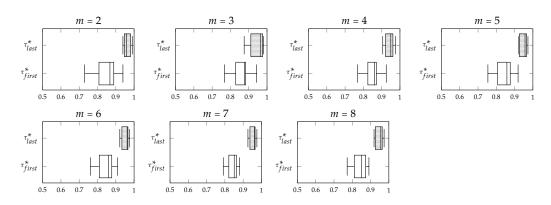


Figure 5. Variation of the concordance indices τ_{first}^* and τ_{last}^* computed by SK1 according to number of experts *m* (Category corn).

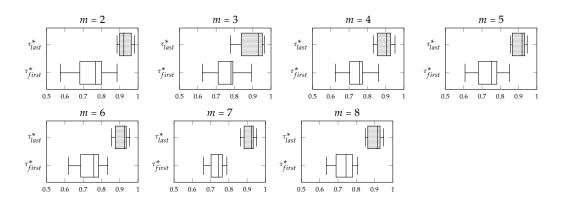


Figure 6. Variation of the concordance indices τ_{first}^* and τ_{last}^* computed by SK2 according to number of experts *m* (Category corn).

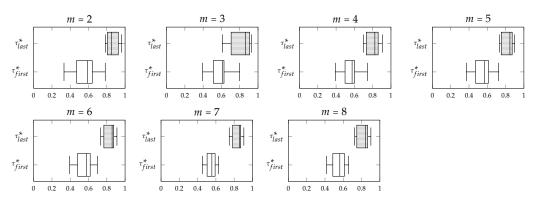


Figure 7. Variation of the concordance indices τ_{first}^* and τ_{last}^* computed by SK3 according to number of experts *m* (Category corn).

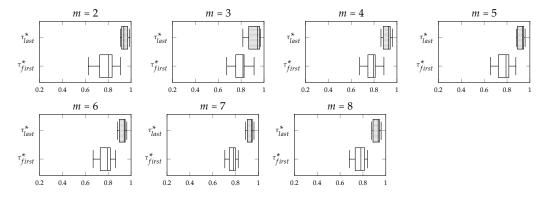


Figure 8. Variation of the concordance indices τ_{first}^* and τ_{last}^* computed by SK4 according to number of experts *m* (Category corn).

Table 4 shows the results of the t-test for the null hypothesis "the average of the collective concordance indices is the same after performing a simulated FAST-CR-XMIS process." Notice that the t-values are statistically significant (p < 0.05). This indicates that the concordance indices τ^*_{first} and τ^*_{last} are significantly different from each other after performing the simulated FAST-CR-XMIS processes.

	Sk	K1	Sk	(2	Sk	K 3	SK4		
	$ar{ au}^*_{first}$	$ar{ au}^*_{last}$	$ar{ au}^*_{first}$	$ar{ au}^*_{last}$	$ar{ au}^*_{first}$	$ar{ au}^*_{last}$	$ar{ au}^*_{first}$	$\bar{\tau}^*_{last}$	
Mean	0.847	0.951	0.742	0.908	0.561	0.828	0.780	0.925	
Variance	0.004	0.001	0.007	0.002	0.013	0.007	0.006	0.002	
Observations	420	420	420	420	420	420	420	420	
df	419		419		419		419		
<i>t</i> -value	-51.165		-61.712		-72.570		-57.207		
<i>p</i> -value	0.0		0.0		0.0		0.0		

Table 4. Average of the computed collective concordance indices per category (m = 3).

6. Discussion

The results suggest that the collective concordance indices increase significantly after performing simulated FAST-CR-XMIS processes. Such increments are independent of the function that is used for computing the concordance indices, as well as the number of experts that participate in a FAST-CR-XMIS process. This means that exchanging the most influential samples during such simulated CRPs can increase the level of consensus.

Nevertheless, the results should be interpreted with caution since all the samples deemed to be the most influential were used for updating the experts' knowledge models during the simulated CRPs, i.e., during the simulation, the collections $M_{\mu_A}^*$ and $M_{\nu_A}^*$ have been deemed to be equal to the collections M_{μ_A} and M_{ν_A} respectively (see Figure 3). In addition, each contextualized evaluation has been associated with the most influential sample in the simulations. In a real scenario, the experts might partially share the samples that influence their evaluations. Also, the experts might only consider a few of the shared samples to update their understandings of the suitable options for a given problem.

Another note of caution is the assumption of a cooperative environment where all the experts are willing to share their samples. In this regard, situations where participants might be reluctant to share their experiences are subject to further study.

7. Conclusions

A novel algorithm for reaching consensus in FAST-GDM problems has been proposed in this paper. The algorithm, named FAST-CR-XMIS, aims at increasing the level of consensus in CRPs where participants are open to reconsider their evaluations after studying the most influential samples that have been identified and shared by other participants.

In FAST-CR-XMIS, participants can perform contextualized evaluations of the potential options to solve a FAST-GDM problem. By means of this kind of evaluations, participants can express not only the level to which a potential option is deemed to be suitable, but also the reasons that justify that level. Since such contextualized evaluations are mathematically represented by AIFSs, the participants can express not only positive but also negative aspects during a CRP.

The results of simulated CRPs suggest that FAST-CR-XMIS can increase the level of consensus among the participants. However, these findings may be somewhat limited by the assumption of a cooperative scenario where participants are willing to share their experiences and update their understandings. Further research should be undertaken to confirm the applicability of FAST-CR-XMIS to scenarios where participants are reluctant to share their experiences.

The applicability of FAST-CR-XMIS to recurrent CRPs in which a given group of experts is organized for carrying out periodical evaluations is also considered and suggested as future work. Author Contributions: Conceptualization, A.T.-R. and M.L.; methodology, A.T.-R. and M.L.; software, M.L.; validation, G.D.T., M.L. and A.T.-R.; investigation, G.D.T., M.L. and A.T.-R.; writingoriginal draft preparation, A.T.-R. and M.L.; writing-review and editing, G.D.T.; supervision, G.D.T.; funding acquisition, G.D.T. All authors have read and agreed to the published version of the manuscript.

Funding: This research received funding from the Flemish Government under the "Onderzoeksprogramma Artificiële Intelligentie (AI) Vlaanderen" programme.

Institutional Review Board Statement: Not applicable.

Informed Consent Statement: Not applicable.

Data Availability Statement: Not applicable.

Conflicts of Interest: The authors declare no conflict of interest.

Abbreviations

The following abbreviations are used in this manuscript:

AAD	Augmented Appraisal Degree
AIFS	Augmented Intuitionistic Fuzzy Set
CRP	Consensus Reaching Process
FAST-CR	Flexible Attribute-Set Consensus Reaching
FAST-CR-XMIS	Flexible Attribute-Set Consensus Reaching By Exchange of the
FAST-CK-AWII5	Most Influential Samples
FAST-GDM	Flexible Attribute-Set Group Decision-Making
GDM	Group Decision-Making
IFS	Intuitionistic Fuzzy Set
SP	Selection Process
XSVMC	Explainable Support Vector Machine Classification

Appendix A. Computed Collective Concordance Indices τ^*_{first} and τ^*_{last} per Category

	SK1				SK2			SK3		SK4			
Category	$ar{ au}^*_{first}$	$\bar{\tau}^*_{last}$	%var	$\bar{\tau}^*_{first}$	$ar{ au}^*_{last}$	%var	$\bar{\tau}^*_{first}$	$ar{ au}^*_{last}$	%var	$\bar{\tau}^*_{first}$	$ar{ au}^*_{last}$	%var	
acq	0.84	0.96	15	0.73	0.92	26	0.55	0.85	55	0.77	0.94	22	
corn	0.86	0.97	12	0.76	0.93	23	0.58	0.87	50	0.79	0.95	19	
earn	0.83	0.96	15	0.73	0.92	26	0.55	0.85	55	0.77	0.93	22	
grain	0.86	0.96	13	0.75	0.93	24	0.58	0.87	51	0.79	0.95	20	
ship	0.86	0.97	12	0.76	0.94	23	0.59	0.88	49	0.80	0.95	19	
wheat	0.86	0.96	13	0.75	0.93	24	0.58	0.87	51	0.79	0.95	20	

Table A1. Average of the computed collective concordance indices per category (m = 2).

Table A2. Average of the computed collective concordance indices per category (*m* = 4).

	SK1				SK2			SK3			SK4		
Category	$ar{ au}^*_{first}$	$ar{ au}^*_{last}$	%var	$\bar{\tau}^*_{first}$	$ar{ au}^*_{last}$	%var	$\bar{\tau}^*_{first}$	$ar{ au}^*_{last}$	%var	$\bar{\tau}^*_{first}$	$ar{ au}^*_{last}$	%var	
acq	0.84	0.94	12	0.73	0.89	21	0.55	0.79	45	0.77	0.91	18	
corn	0.86	0.95	10	0.76	0.90	19	0.58	0.82	41	0.79	0.92	16	
earn	0.84	0.94	12	0.73	0.88	22	0.54	0.79	45	0.77	0.90	18	
grain	0.86	0.95	10	0.75	0.90	20	0.57	0.81	42	0.79	0.92	16	
ship	0.86	0.95	10	0.76	0.90	19	0.58	0.82	41	0.80	0.92	16	
wheat	0.86	0.95	10	0.75	0.90	19	0.57	0.81	41	0.79	0.92	16	

		SK1			SK2			SK3			SK4	
Category	$\bar{\tau}^*_{first}$	$ar{ au}^*_{last}$	%var									
acq	0.83	0.94	14	0.72	0.90	24	0.53	0.81	52	0.76	0.91	20
corn	0.85	0.95	12	0.75	0.91	22	0.56	0.83	48	0.78	0.93	18
earn	0.83	0.94	14	0.72	0.89	25	0.53	0.80	52	0.76	0.91	21
grain	0.85	0.95	12	0.74	0.91	22	0.56	0.83	48	0.78	0.92	19
ship	0.85	0.95	12	0.75	0.91	22	0.57	0.84	47	0.79	0.93	18
wheat	0.85	0.95	12	0.74	0.91	22	0.56	0.83	48	0.78	0.93	18

Table A3. Average of the computed collective concordance indices per category (*m* = 5).

Table A4. Average of the computed collective concordance indices per category (m = 6).

	SK1				SK2			SK3			SK4			
Category	$ar{ au}^*_{first}$	$\bar{\tau}^*_{last}$	%var	$\bar{\tau}^*_{first}$	$ar{ au}^*_{last}$	%var	$\bar{\tau}^*_{first}$	$\bar{\tau}^*_{last}$	%var	$\bar{\tau}^*_{first}$	$\bar{\tau}^*_{last}$	%var		
acq	0.83	0.95	13	0.73	0.90	24	0.54	0.82	51	0.76	0.92	20		
corn	0.85	0.96	12	0.75	0.92	22	0.57	0.84	48	0.79	0.93	19		
earn	0.83	0.95	14	0.72	0.90	25	0.54	0.81	52	0.76	0.92	21		
grain	0.85	0.95	12	0.74	0.91	23	0.56	0.84	49	0.78	0.93	19		
ship	0.85	0.96	12	0.75	0.92	22	0.57	0.84	48	0.79	0.93	18		
wheat	0.85	0.95	12	0.75	0.91	23	0.56	0.84	48	0.78	0.93	19		

Table A5. Average of the computed collective concordance indices per category (*m* = 7).

	SK1				SK2			SK3		SK4			
Category	$ar{ au}^*_{first}$	$\bar{\tau}^*_{last}$	%var	$ar{ au}^*_{first}$	$ar{ au}^*_{last}$	%var	$ar{ au}^*_{first}$	$ar{ au}^*_{last}$	%var	$\bar{\tau}^*_{first}$	$\bar{\tau}^*_{last}$	%var	
acq	0.83	0.95	14	0.72	0.90	26	0.53	0.82	55	0.76	0.92	21	
corn	0.85	0.96	13	0.74	0.92	24	0.56	0.84	51	0.78	0.93	20	
earn	0.83	0.95	14	0.71	0.90	26	0.52	0.81	56	0.75	0.92	22	
grain	0.84	0.95	13	0.74	0.91	24	0.55	0.84	52	0.77	0.93	20	
ship	0.85	0.96	13	0.74	0.92	24	0.56	0.84	51	0.78	0.93	20	
wheat	0.85	0.95	13	0.74	0.91	24	0.55	0.84	51	0.78	0.93	20	

References

- 1. Pedrycz, W.; Ekel, P.; Parreiras, R. *Fuzzy Multicriteria Decision-Making: Models, Methods and Applications*; John Wiley & Sons Ltd: The Atrium, UK, **2011**; pp. 1–338. [CrossRef]
- 2. Herrera-Viedma, E.; Cabrerizo, F.J.; Kacprzyk, J.; Pedrycz, W. A review of soft consensus models in a fuzzy environment. *Inf. Fusion* **2014**, *17*, 4–13. [CrossRef]
- 3. Kacprzyk, J.; Fedrizzi, M. A 'soft' measure of consensus in the setting of partial (fuzzy) preferences. *Eur. J. Oper. Res.* **1988**, 34, 316–325. [CrossRef]
- 4. Bezdek, J.C.; Spillman, B.; Spillman, R. A fuzzy relation space for group decision theory. *Fuzzy Sets Syst.* **1978**, *1*, 255–268. [CrossRef]
- 5. Ng, K.C.; Abramson, B. Consensus in a multi-expert system. In Proceedings of the 1990 ACM Annual Conference on Cooperation, Washington, DC, USA, 20–22 February 1990; pp. 351–357. [CrossRef]
- 6. Montes, R.; Sanchez, A.M.; Villar, P.; Herrera, F. Teranga Go!: Carpooling Collaborative Consumption Community with multi-criteria hesitant fuzzy linguistic term set opinions to build confidence and trust. *Appl. Soft Comput.* **2018**, *67*, 941–952. [CrossRef]
- He, Y.; Xu, Z. A consensus reaching model for hesitant information with different preference structures. *Knowl. Based Syst.* 2017, 135, 99–112. [CrossRef]
- 8. Xu, X.; Zhang, Q.; Chen, X. Consensus-based non-cooperative behaviors management in large-group emergency decision-making considering experts' trust relations and preference risks. *Knowl. Based Syst.* **2020**, *190*, 105108. [CrossRef]
- 9. Zhang, H.; Palomares, I.; Dong, Y.; Wang, W. Managing non-cooperative behaviors in consensus-based multiple attribute group decision making: An approach based on social network analysis. *Knowl. Based Syst.* **2018**, *162*, 29–45. [CrossRef]

- 10. Liu, X.; Xu, Y.; Montes, R.; Herrera, F. Social network group decision making: Managing self-confidence-based consensus model with the dynamic importance degree of experts and trust-based feedback mechanism. *Inf. Sci.* **2019**, *505*, 215–232. [CrossRef]
- Shi, Z.; Wang, X.; Palomares, I.; Guo, S.; Ding, R.X. A novel consensus model for multi-attribute large-scale group decision making based on comprehensive behavior classification and adaptive weight updating. *Knowl. Based Syst.* 2018, 158, 196–208. [CrossRef]
- Tapia-Rosero, A.; De Tré, G. Evaluating Relevant Opinions within a Large Group. Proceedings of the International Conference on Fuzzy Computation Theory and Applications—Volume 1: FCTA (IJCCI 2014), Rome, Italy, 22–24 October 2014; pp. 76–86. [CrossRef]
- 13. Li, G.; Kou, G.; Peng, Y. A group decision making model for integrating heterogeneous information. *IEEE Trans. Syst. Man Cybern. Syst.* **2016**, *48*, 982–992. [CrossRef]
- 14. Pérez, I.J.; Cabrerizo, F.J.; Alonso, S.; Dong, Y.; Chiclana, F.; Herrera-Viedma, E. On dynamic consensus processes in group decision making problems. *Inf. Sci.* 2018, 459, 20–35. [CrossRef]
- 15. Ding, R.X.; Palomares, I.; Wang, X.; Yang, G.R.; Liu, B.; Dong, Y.; Herrera-Viedma, E.; Herrera, F. Large-Scale decision-making: Characterization, taxonomy, challenges and future directions from an Artificial Intelligence and applications perspective. *Inf. Fusion* **2020**, *59*, 84–102. [CrossRef]
- 16. Dong, Y.; Zhang, H.; Herrera-Viedma, E. Consensus reaching model in the complex and dynamic MAGDM problem. *Knowl. Based Syst.* **2016**, *106*, 206–219. [CrossRef]
- 17. Rodríguez, R.M.; Labella, Á.; Martínez, L. An overview on fuzzy modelling of complex linguistic preferences in decision making. *Int. J. Comput. Intell. Syst.* **2016**, *9*, 81–94. [CrossRef]
- 18. Herrera, F.; Herrera-Viedma, E.; Verdegay, J. A sequential selection process in group decision making with a linguistic assessment approach. *Inf. Sci.* **1995**, *85*, 223–239. [CrossRef]
- 19. Chen, X.; Zhang, H.; Dong, Y. The fusion process with heterogeneous preference structures in group decision making: A survey. *Inf. Fusion* **2015**, *24*, 72–83. [CrossRef]
- Herrera, F.; Martínez, L.; Sánchez, P.J. Managing non-homogeneous information in group decision making. *Eur. J. Oper. Res.* 2005, 166, 115–132. [CrossRef]
- 21. Pérez, I.J.; Cabrerizo, F.J.; Alonso, S.; Herrera-Viedma, E. A new consensus model for group decision making problems with non-homogeneous experts. *IEEE Trans. Syst. Man Cybern. Syst.* 2013, 44, 494–498. [CrossRef]
- 22. Tapia-Rosero, A.; Bronselaer, A.; De Mol, R.; De Tré, G. Fusion of preferences from different perspectives in a decision-making context. *Inf. Fusion* 2016, *29*, 120–131. [CrossRef]
- 23. Lourenzutti, R.; Krohling, R.A. A generalized TOPSIS method for group decision making with heterogeneous information in a dynamic environment. *Inf. Sci.* 2016, 330, 1–18. [CrossRef]
- Loor, M.; Tapia-Rosero, A.; De Tré, G. Refocusing attention on unobserved attributes to reach consensus in decision making problems involving a heterogeneous group of experts. In *Advances in fuzzy logic and Technology* 2017, *Vol* 2; Springer International Publishing: Berlin/Heidelberg, Germany, 2018; Volume 642, pp. 405–416. [CrossRef]
- 25. Rodríguez, R.M.; Labella, Á.; De Tré, G.; Martínez, L. A large scale consensus reaching process managing group hesitation. *Knowl. Based Syst.* **2018**, *159*, 86–97. [CrossRef]
- 26. Gołuńska, D.; Kacprzyk, J. A consensus reaching support system for multi-criteria decision making problems. In *Challenging Problems and Solutions in Intelligent Systems;* Springer: Berlin/Heidelberg, Germany, 2016; pp. 219–235. [CrossRef]
- 27. Parreiras, R.; Ekel, P.Y.; Morais, D. Fuzzy set based consensus schemes for multicriteria group decision making applied to strategic planning. *Group Decis. Negot.* 2012, 21, 153–183. [CrossRef]
- Loor, M.; Tapia-Rosero, A.; De Tré, G. Usability of concordance indices in FAST-GDM problems. In Proceedings of the 10th International Joint Conference on Computational Intelligence—Volume 1: IJCCI, Seville, Spain, 18–20 September 2018; pp. 67–78.
 [CrossRef]
- Loor, M.; De Tré, G. On the need for augmented appraisal degrees to handle experience-based evaluations. *Appl. Soft Comput.* 2017, 54, 284–295. [CrossRef]
- 30. Zadeh, L. Fuzzy sets. Inf. Control 1965, 8, 338-353. [CrossRef]
- 31. Atanassov, K.T. Intuitionistic fuzzy sets. Fuzzy Sets Syst. 1986, 20, 87–96. [CrossRef]
- 32. Atanassov, K.T. On Intuitionistic Fuzzy Sets Theory; Studies in Fuzziness and Soft Computing; Springer: Berlin, Heidelberg, 2012; Volume 283. [CrossRef]
- 33. Szmidt, E.; Kacprzyk, J. A concept of similarity for intuitionistic fuzzy sets and its use in group decision making. In Proceedings of the IEEE International Conference on Fuzzy Systems, Budapest, Hungary, 25–29 July 2004; pp. 1129–1134. [CrossRef]
- 34. Loor, M.; De Tré, G. Identifying and properly handling context in crowdsourcing. Appl. Soft Comput. 2018, 73, 203–214. [CrossRef]
- 35. Loor, M.; De Tré, G. Handling subjective information through augmented (fuzzy) computation. *Fuzzy Sets Syst.* **2020**, 391, 47–71. [CrossRef]
- Loor, M.; De Tré, G. Contextualizing Support Vector Machine Predictions. Int. J. Comput. Intell. Syst. 2020, 13, 1483–1497. [CrossRef]
- Loor, M.; De Tré, G. Contextualizing Naive Bayes Predictions. In *Information Processing and Management of Uncertainty in Knowledge-Based Systems*; Lesot, M.J., Vieira, S., Reformat, M.Z., Carvalho, J.P., Wilbik, A., Bouchon-Meunier, B., Yager, R.R., Eds.; Springer: Cham, Switzerland, 2020; pp. 814–827. [CrossRef]

- Lewis, D.D. Reuters-21578 Text Categorization Collection. Available online: http://kdd.ics.uci.edu/databases/reuters21578 /reuters21578.html (accessed on 1 December 2020).
- Loor, M.; De Tré, G. An open-source software package to assess similarity measures that compare intuitionistic fuzzy sets. In Proceedings of the 2017 IEEE International Conference on Fuzzy Systems (FUZZ-IEEE), Naples, Italy, 9–12 July 2017; pp. 1–6. [CrossRef]