

Article

Additive and Non-Additive Effects on the Control of Key Agronomic Traits in Popcorn Lines under Contrasting Phosphorus Conditions

Talles de Oliveira Santos ^{1,*}, Fábio Tomaz de Oliveira ¹, Antônio Teixeira do Amaral Junior ^{1,*}, Janeo Eustáquio de Almeida Filho ², Rosimeire Barboza Bispo ¹, Marta Simone Mendonça de Freitas ³, José Francisco Teixeira do Amaral ⁴, Samuel Henrique Kamphorst ¹, Valter Jário de Lima ¹, Flávia Nicácio Viana ¹, Guilherme Ferreira Pena ¹, Pedro Henrique Araújo Diniz Santos ¹, Wallace de Paula Bernado ¹, Messias Gonzaga Pereira ¹, Jurandi Gonçalves de Oliveira ¹, Ricardo Enrique Bressan-Smith ¹ and Roberto dos Santos Trindade ⁵

- ¹ Plant Genetic Breeding Laboratory, Center for Agricultural Sciences and Technologies (CCTA), Universidade Estadual do Norte Fluminense Darcy Ribeiro (UENF), Campos dos Goytacazes 28013-602, RJ, Brazil
- ² Bayer, Estrada da Invernadinha, 2000, Coxilha 99145-000, RS, Brazil
- ³ Plant Science Laboratory, Center for Agricultural Sciences and Technologies (CCTA), Universidade Estadual do Norte Fluminense Darcy Ribeiro (UENF), Campos dos Goytacazes 28013-602, RJ, Brazil
- ⁴ Department of Rural Engineering, Center for Agronomic Sciences and Engineering, Universidade Federal do Espírito Santo (UFES), Alegre 29500-000, ES, Brazil
- ⁵ National Research Center for Maize and Sorghum, Brazilian Agricultural Research Corporation, MG-424 Highway, Km 45, Sete Lagoas 35701-970, MG, Brazil
- * Correspondence: tallesdeoliveira@live.com (T.d.O.S.); amaraljr@uenf.br (A.T.d.A.J.)

Abstract: Phosphorus is a non-renewable natural resource that will run out of reserves in the upcoming decades, making it essential to understanding the inheritance of nutrient use efficiency for selecting superior genotypes. This study investigated the additive and non-additive effects of commercially relevant traits for the popcorn crop (grain yield—GY, popping expansion—PE, and expanded popcorn volume per hectare—PV) in different conditions of phosphorus (P) availability in two locations in Rio de Janeiro State, Brazil. Six S₇ lines previously selected for P use—L59, L70, and P7, efficient and responsive; and L54, L75, and L80, inefficient and non-responsive—were used as testers in crosses with 15 progenies from the fifth cycle of intrapopulation recurrent selection of UENF-14, with adaptation to the North and Northwest regions of Rio de Janeiro State. Using the Griffing diallel analysis, P use efficiency was predominantly additive in the expression of PE, and non-additive effects were prominent for GY and PV. For obtaining genotypes that are efficient for phosphorus use, it is recommended that heterosis with parents that provide additive gene accumulation for PE be explored.

Keywords: abiotic stress; genetic control; Griffing diallel analysis; Zea mays var. everta

1. Introduction

Phosphorus (P) is the second most consumed nutrient in agriculture, surpassed only by nitrogen, and is limiting for agricultural productivity worldwide [1]. Despite playing a crucial role in crop productivity, its soil reserves (organic and inorganic forms) have limited supply to the plants because of its fixation and formation of complexes with other soil nutrients [2,3].

Maize (*Zea mays*) is one of the most widely cultivated species of commercial interest, both as a staple food and for industrial use, in tropical and temperate climatic soils in the world. Under cultivation, especially in acidic and alkaline soils, large amounts of P fertilizer are applied to maize fields to maximize yields. The consequence is high amounts of high-cost phosphate fertilizers being applied to P-deficient soils to achieve maximum yields to guarantee food security for the growing world population, which will hit 10 billion inhabitants by 2050 [4]. Therefore, to meet this demand, the global production of phosphate



Citation: Santos, T.d.O.; de Oliveira, F.T.; Amaral Junior, A.T.d.; de Almeida Filho, J.E.; Bispo, R.B.; de Freitas, M.S.M.; Amaral, J.F.T.d.; Kamphorst, S.H.; de Lima, V.J.; Viana, F.N.; et al. Additive and Non-Additive Effects on the Control of Key Agronomic Traits in Popcorn Lines under Contrasting Phosphorus Conditions. *Plants* **2022**, *11*, 2216. https://doi.org/10.3390/ plants11172216

Academic Editor: Przemysław Barłóg

Received: 26 July 2022 Accepted: 23 August 2022 Published: 26 August 2022

Publisher's Note: MDPI stays neutral with regard to jurisdictional claims in published maps and institutional affiliations.



Copyright: © 2022 by the authors. Licensee MDPI, Basel, Switzerland. This article is an open access article distributed under the terms and conditions of the Creative Commons Attribution (CC BY) license (https:// creativecommons.org/licenses/by/ 4.0/).



fertilizers will require a significant increase in phosphate extraction in the next decades. This is, however, a non-renewable resource that is likely to become scarcer as its use becomes more frequent [5].

Accordingly, promoting phosphorus use efficiency in crop plants is key to sustainable agricultural development; this is especially important in tropical and subtropical regions, where there is greater loss of the nutrient due to high temperatures and heavy rainfall, together with the fixation of the nutrient by iron and aluminum oxides in the soil, resulting in the loss of about 70–80% of the nutrient applied to crops [6–8].

Phosphorus deficiency in soil leads to physiological and biochemical disturbances in plants. As a result, they show a reduction in leaf area, height, dry matter, and major metabolic activities [9]. This is because phosphorus plays a fundamental part in the production of energy and enzyme activation, in addition to being a structural element of nucleic acids and phospholipids and participating in processes such as cell division [8]. P deficiency generates significant impacts on commercially important crops, among them popcorn (*Zea mays everta*), causing large losses in yields.

The knowledge of the genetic basis regarding agronomic traits of interest is extremely relevant for plant breeding programs that seek to increase crop yield in areas where there is low soil-nutrient availability by means of generating superior hybrids and segregants for limiting conditions [10]. To this end, diallel crosses are widely used in cultivated species to provide genetic information by estimating the combining abilities of the parents and hybrids [11]. This strategy enables the estimation of the existence of additive effects from the parents and non-additive effects in crosses [12]. Diallel analysis, however, may become impractical depending on the number of lines to be used, requiring large experimental areas and labor in manual crosses. To solve this problem, the testcross method proposed by Davis [13] has been used as an option, allowing the evaluation of many lines in crosses with testers. By doing so, lines with inferior agronomic performance may be eliminated. As a result, the crosses show the most promising lines, thus making the procedure more effective [14].

Previous studies carried out for popcorn have proven the genetic action of the main traits of economic importance in the crop. In environments with adequate water and nutrient supply [15–17] and under water-deficit conditions [18,19] as well as P and N stress [10,20,21], additive genetic action prevails for grain popping expansion, while non-additive action has been the most important in the expression of grain yield under water stress [14,18,19]. These results are also consistent with studies conducted with biotic stressors [22–26].

Despite the relevance, only one research paper has been developed so far [10] toward understanding the influence of additive and non-additive effects on popcorn, a crop that earns about USD 1 billion annually in the United States. Given this, this study was considered relevant to contributing to filling the current gaps in knowledge regarding the genetic control of economically important traits for popcorn under phosphorus-limiting conditions. Therefore, the general and specific combining abilities and the genetic merit of 90 testcross hybrids of popcorn were estimated, and inferences were made about their additive and non-additive gene effects on the key agronomic traits of the crop. The goal was to propose breeding strategies for popcorn to develop cultivars adapted to phosphoruslimiting conditions as an option for leveraging Brazilian agribusiness.

2. Results

2.1. Genetic Variability for Agronomic Traits Evaluated under Contrasting Phosphorus Conditions in Both Environments

A significant difference between the genotypes (G) at a 1% probability level ($p \le 0.01$) was detected using the F test for all the traits (grain yield—GY, popping expansion—PE, and expanded popcorn volume—PV) for both levels of phosphorus availability, in Campos dos Goytacazes and Itaocara. The source of variation in phosphorus availability (P) and the G × P interaction also exhibited significant effects ($p \le 0.01$) for all the traits evaluated in the two locations studied (Table 1).

		Mean Squares										
SV	DF	Camp	os dos Goyta	cazes	Itaocara							
		GY	PE	PV	GY	PE	PV					
Block/Phosphorus	4	554,624.5	9.5	529.0	103,022.6	3.3	116.5					
Genotype (G)	89	954,080.6 **	69.6 **	1101.1 **	992,731.8 **	87.40 **	1414.1 **					
GCAI	14	1,672,189.3 **	247.9 **	2585.7 **	2,244,297.7 *	314.3 **	4149.6 **					
GCA II	5	4,395,517.2 *	279.9 **	2618.4 ^{ns}	4,047,292.2 *	398.7 **	5616.3 *					
SCA	70	564,640.9 **	18.9 **	695.8 **	524,233.5 *	19.8 ^{ns}	566.9 ^{ns}					
Phosphorus (P)	1	36,456,840.8 **	246.3 **	37,105.2 **	17,515,196.9 **	255.7 **	27,642.8 **					
Ġ × P	89	330,925.0 **	14.6 **	317.0 **	423,063.8 **	16.7 **	509.3 **					
$GCAI \times P$	14	439,193.5 **	33.0 **	287.6 ^{ns}	423,063.9 **	13.9 **	848.3 **					
$GCA II \times P$	5	684,529.0 **	20.6 *	956.3 **	845,321.8 **	8.8 **	868.8 **					
$SCA \times P$	70	284,013.2 **	10.5 **	277.2 **	727,343.1 **	17.8 **	415.9 **					
Residue	356	178,327.5	7.0	179.3	209,610.6	2.8	171.1					
Mean		2514.8	27.6	69.6	3143.7	26.2	82.4					
CVe (%)		16.8	9.6	19.2	14.6	6.4	15.9					

Table 1. Summary of the analysis of variance, of the general combining ability (GCA), and of the specific combining ability (SCA) for the agronomic traits evaluated in testcrosses under contrasting conditions of phosphorus in soil in Campos dos Goytacazes and Itaocara.

** and *—significant at 1% and 5% level probability using the F test; and ^{ns}—not significant at 5% probability using the F test; SV—source of variation; DF—degree of freedom; CVe (%)—experimental coefficient of variation; PE—popping expansion; GY—grain yield; and PV—expanded popcorn volume per hectare.

Regarding the effects of the general combining ability of the progenies (GCA I) and the testers (GCA II), the estimates were significant for all traits except for PV in Campos dos Goytacazes. Analyzing the mean square values for specific combining ability (SCA), it was observed that, for the GY, PE, and PV traits, there were highly significant values ($p \le 0.01$) in Campos dos Goytacazes. In Itaocara, there was only significance for GY at a 5% probability level (Table 1).

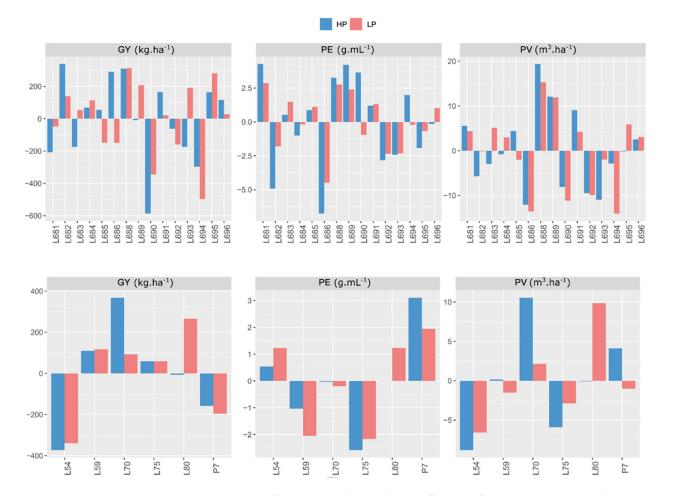
There was high significance for the GY and PE traits in Campos dos Goytacazes and for GY, PE, and PV in Itaocara regarding the progeny interaction with phosphorus availability (GCA I \times P). The tester interactions with phosphorus levels (GCA II \times A) and between specific combining ability and phosphorus levels (SCA \times P) were found to be significant for all the traits evaluated.

2.2. General Combining Ability Effects

General combining ability (GCA) estimates provide information about the additive effects of genes for the traits studied. From this, it may be stated that lines L682, L688, and L686, in Campos dos Goytacazes, showed the three highest values—338.431, 310.452, and 290.454, respectively—for GY in the environment without induced stress. In turn, for the low-phosphorus environment, the most positive values were assigned to the genotypes L688, L695, and L689 (313.311, 280.976, and 207.294, respectively) (Figure 1).

Considering the testers in question for GY, three—L70, L59, and L75—in the environment with high phosphorus levels and four—L80, L59, L70, and L75—in the environment with low phosphorus levels displayed positive deviations. Three of the best lines used as testers—L70, L59, and L75—presented positive values in both phosphorus conditions, and L59 was the tester that showed the lowest variation when comparing 367 to 739, ranking well in both high and low soil-phosphorus conditions in the Campos dos Goytacazes environment (Figure 1).

For the general combining ability effect for the PE trait, eight lines at the optimal phosphorus level and seven lines at the low phosphorus level showed positive values for PE, especially for L681, L689, and L690 at the optimal level and L681, L688, and L689 at the low P level (Figure 1). Lines L681 and L689 demonstrated the highest effects of GCA and the lowest variations when both environments were analyzed. Favorable performance was seen for the P7 and L54 lines in the environment with high phosphorus levels when evaluating the testers for PE. As for the phosphorus-deficient environment, the testers with



positive values were P7, L80, and L54. Thus, the tester P7 achieved good performance regardless of the environmental conditions.

Figure 1. Estimates of general combining ability effects (\hat{gi}) for three traits evaluated in 21 popcorn parents in a partial diallel scheme in Campos dos Goytacazes. HP—high phosphorus level; LP—low phosphorus level; PE—popping expansion; GY—grain yield; and PV—popcorn expanded volume per hectare; (–) signal indicating negative values.

For the PV trait, the GCA estimates identified six lines—L688, L689, L691, L681, L685, and L696—with positive values in the environment with optimal phosphorus availability. On the other hand, in the environment with a low supply of the nutrient for this same trait, eight lines—L688, L689, L695, L683, L681, L691, L696, and L684—showed positive values. In the simultaneous analysis of the environments, the lines with the best results were L688 and L689, respectively. Additionally, considering the PV, of the six testers, three—L70, P7, and L59—expressed positive results in the environment with high phosphorus levels. In the environment with stress, only two testers—L80 and L70—had positive values. Among the genotypes with good results, tester line L70, from the BRS Angela population, showed positive values for PV at both phosphorus levels in Campos dos Goytacazes (Figure 1).

The general combining ability effects for GY in Itaocara indicated that lines L694, L689, L682, L684, L686, L688, L690, and L683 had positive deviations from the mean in the environment with fertilizer recommendations. Under the nutrient-deficiency restriction, the best lines were L689, L694, L685, L688, L693, L682, L684, and L685. Given the best performances, lines L694, L689, L682, L684, and L688 were in both study environments. Thus, it should be stressed that lines L694 and L689 had the best positions in the ranking (Figure 2).

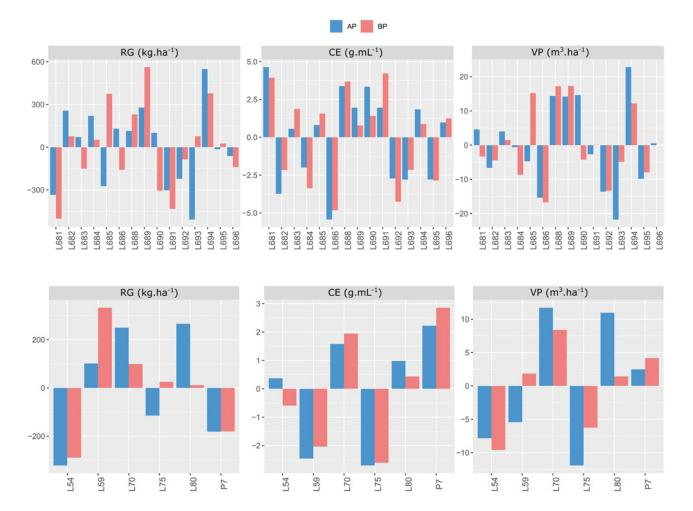


Figure 2. Estimates of general combining ability effects ($\hat{g}i$) for three traits evaluated in 21 popcorn parents in a partial diallel scheme in Itaocara. HP—high phosphorus level; LP—low phosphorus level; PE—popping expansion; GY—grain yield; and PV—popcorn expanded volume per hectare; (–) signal indicating negative values.

As for the \hat{gi} effects of the testers for GY in Itaocara, three lines—L80, L70, and L59 showed positive values in the environment with satisfactory fertilization, while in the environment with induced stress, four genotypes—L59, L70, L75, and L80—were seen as the most relevant. It should be observed that, when analyzing the ranking of the two environments, tester L70 remained stable, ranking second, surpassed only by lines L80 and L59 in the environment with fertilizer recommendation and phosphorus restriction, respectively (Figure 2).

The evaluations conducted in Itaocara showed the following hierarchical ranking of the lines with positive values for the PE trait in the environment where phosphorus was applied: L681, L688, L690, L689, L691, L694, L696, L685, and L683. For low levels of phosphorus in the soil, however, there were changes in the performances of the lines, which began to be arranged according to the ranking of best performances, as follows: L691, L681, L688, L683, L685, L690, L696, L694, and L689 (Figure 2). Regardless of the interaction with the phosphorus levels, the genotypes expressing positive performance were the same. It is worth noting, however, that changes were caused in the ranking of the best genotypes, and that lines L681 and L688 displayed good stability, maintaining high positive values. Regarding the effect of the six testers studied, it may be stated that there was no change resulting from the environments, especially for P7, L70, and L80, in the expression of positive values (Figure 2).

The evaluations performed in Itaocara indicated that, for the trait of popcorn expanded volume per hectare (PV), lines L694, L690, L688, L688, L689, L681, L683, and L696; and L689, L688, L685, L694, L683, L691, and L696, were the most prominent in environments with optimal and low phosphorus levels, respectively. Among these, lines L694, L688, and L689 expressed positive values higher than 12.201 in a range from -21.73 to 22.80. This confirms the good performance of these lines when considering the effects of the general combining ability of the S₇ progenies (Figure 2). The PV trait also allowed for discrimination of the testers L70, L80, and P7 in the environment with a phosphorus supply. As for the nutrient-deficient environment, the genotypes that expressed the highest positive values were: L70, P7, L59, and L80. Tester L70 showed good performance in both environments, with positive values of 11.713 and 8.391, respectively, when evaluated in Itaocara (Figure 2).

Considering the set of traits evaluated for $\hat{g}i$, the lines with the best performance for GY and PE in the environment with high phosphorus availability in Campos dos Goytacazes were: L682, L688, and L686; and L681, L689, and L688, respectively. For the PV variable, the genotypes with the highest positive values were: L688, L689, L691, and L681. Of special relevance is the phenotypic plasticity of line L688, which exhibited positive values for all the variables, suggesting that there is a range of favorable alleles in this parent.

The best lines for GY in the stressed environment were L688, L695, and L689, and for PE, L681, L688, and L689. It is emphasized that lines L688, L689, and L695 ranked highest for PV. Particularly noteworthy is the good positive deviation performance of L688 and L689 in the nutrient-deficient environment, confirming the presence of favorable alleles for phosphorus use efficiency in the parents from the UENF-14 population (Figures 1 and 2).

When the set of testers was evaluated, it can be seen that, for GY and PE, the genotypes L70 and L59, and P7 and L54, respectively, had good performances in the environment with the optimal phosphorus level in Campos dos Goytacazes. Regarding the PV trait, the most prominent genotypes were L70, P7, and L59, as they showed the highest positive values. In the environment with low phosphorus levels, a change in the performance of the testers was observed, in which the highest positive values were seen for lines L80, L59, and L70 relative to the GY trait. The most relevant genotypes for PE were P7, L80, and L54. The PV allowed tester lines L80 and L70 to stand out in presenting the highest positive values.

When comparing the individual values of GY and PE for the PV trait in relation to the experiments carried out in Itaocara, the genotypes L694, L690, and L688 gave the best performances. The order of the most positive values for variables GY and PE was attributed to lines: L694, L689, L682; and L681, L688, L690, respectively. Based on the considerations, line L688 showed good performance for both PV and PE and is considered a promising genotype. Regarding the environment with low phosphorus levels, the lines with the best performances were L689, L694, and L685 for GY; and L691, L681, and L688 for PE. Considering the PV, the genotypes with the highest positive values were L689, L688, and L685 (Figures 1 and 2).

Upon analyzing the testers when grown in Itaocara, differences in performance could also be identified. The most prominent positive values were found in L80, L70, and L59 for GY; and in P7, L70, and L80 for PE in the environment with the proper adjustments for phosphorus. Considerations carried out for PV allowed us to indicate the parents L70, L80, and P7 as the most promising. For the nutrient-deficient condition, the variable PV enabled us to distinguish lines L70, P7, and L59 as having the most positive values. For GY and PE, the genotypes L59, L70, and L75; and P7, L70, and L80, respectively, were the most relevant in this same environment.

2.3. Genetic Merit of Hybrids

Specific combining ability effects (SCA— \hat{s}_{ij}) are the result of the presence of dominance gene effects. The effects of \hat{s}_{ij} for GY in Campos dos Goytacazes showed 46 hybrids with positive variances, suggesting that the dominance gene effects prevail, which expressed amplitudes from 2.289 to 616.921 in the environment with phosphorus supplementation. The three hybrid combinations that exhibited the highest heterosis, considering \hat{s}_{ij} for this

21.73%, 17.39%, and 17.39%, respectively (Figure 3). L684xL75 L691xL70 L688xL80 1000 L682xL70 L696xL75_L695xL80 L682xL59 L681xL75 L693xL70 696x1 59 L689xP7 85xL80 .695xL59 L692xL80 L689xL59 L689x 1 683xl 54 L683xL70 500 L686xL80 L695xP7 L686xL54 1 689xl 70 L682xL80 L688xL70 L693xL80 L693xP7 L692xL59 1 693 L688xP7 L695xL70 GY Low P L 695xL 75 L684xP7 L693xL59 L691xL75 L681xL80 L683xL59 L688xL59_L685xL75 L694x L690xL80 0 8xI 54 692x17 681xl 54 L686xL75 1 684x1 8 L690xL54 L685xL59 L691xL80-L696xL80 L694xP L685xL70 L694xL80 L691xP7 682xP 684xLL5681xL59-L696xP L683xL80 L684xL59 L686xL59 L682xL75 L690xL70 L689xL54 L681xP7 L691xL54 L68 1xL70 L691xL59 L686xL70 L696xL70 -500 L696xL54 L685xP7 L693xL54 L692xL54 1 695xI 54 L692xL70 L694xL75 L685xL54 - • •L682xL54 L690xL75 L689xL75 L692xP7 L694xL70 L690xP7 L686xP7 -1000 L694xL54 -500 500 0 GY High P

> **Figure 3.** Estimates of the genotypic value (\hat{s}_{ij}) of hybrids for grain yield (GY) in diallel hybrids of popcorn evaluated under high and low phosphorus availability in Campos dos Goytacazes. (-) signal indicating negative values.

> On the other hand, in the environment with induced stress, the number of genotypes with positive values for \hat{s}_{ii} was significantly reduced. Among the 90 hybrids tested, only 37 crosses expressed positive magnitudes, which ranged from 2.601 to 1189.951. The most vigorous genotypes for \hat{s}_{ij} were L684 \times L75, L691 \times L70, and L686 \times L54. As for the highest percentages of crosses with positive estimates in this case, they occurred with the testers L80 and L59, with values of 21.62% and 18.91%, respectively (Figure 3).

> Therefore, the selection of parents based on additive genetic merit in Campos dos Goytacazes enabled the identification of genotypes with genetic potential to be phenotypically superior for each environment. In the experiment with fertilizer adjustments, the highest genetic merits were expressed in the combinations L88 \times L70, L682 \times L59, and L696 \times L70, whereas in the nutrient-deficient environment, the hybrids L684 \times L75, L691 \times L70, and L688 \times L70 expressed the highest genetic merits, exhibiting good allelic complementation (Figure 3).

> The experiments conducted in Itaocara showed that the effects of \hat{s}_{ij} enabled 49 hybrids to be discriminated, with heterosis values estimated from 22.423 to 631.804 in the environment with fertilization recommended for the popcorn crop. This selection indicated the crosses with the highest dominance gene effects, with the hybrids L691 \times L59, L685 \times P7, and $L692 \times L70$ standing out as having the best performances. Regarding the estimates of the general combining ability, the testers L80, L70 and L59 showed positive values, being in the formation of the best genotypes. Among them, line L59 was the most frequent, present in 20% of the best hybrid combinations (Figure 4).

trait, were L691 \times P7, L686 \times L80, and L689 \times L59. Among the testers, the parents L75, L54, and L80 were involved in most crosses with positive SCA values, with magnitudes of

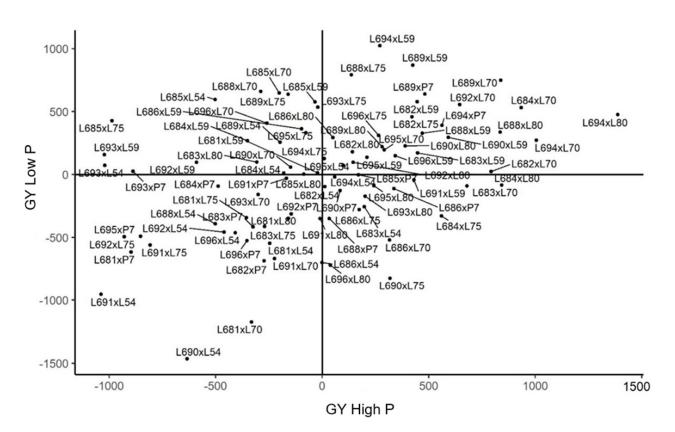


Figure 4. Estimates of the genotypic value (\hat{s}_{ij}) for grain yield (GY) in diallel hybrids of popcorn evaluated under high and low phosphorus availability in Itaocara. (–) signal indicating negative values.

In the experiments for GY carried out in Itaocara, there was no considerable reduction in the number of genotypes obtained in the environment with nutrient reduction. Thus, from 90 combinations, 51.10% of the crosses had positive values. Among them, three hybrids (L691 × P7, L692 × L70, and L688 × L75) stood out with high estimates of \hat{s}_{ij} , and the greatest dominance gene effect was shown by the combination L691 × P7, representing high allelic complementation in the parents. The most frequent tester in the crosses was line L80, as it participated in nine positive crosses, accounting for approximately 20% of the positive combinations in Itaocara. Analyzing the $\hat{g}i$ estimates of this tester, the additive effect of the genes is evident, since it showed positive estimates and high magnitudes in the nutrient-deficient environment (Figure 4).

From the estimates of additive genetic merit, it was observed, in the experiments conducted in Itaocara, that the values of GY emphasized the hybrids $L694 \times L59$, $L689 \times L59$, and $L88 \times L75$ as having the highest estimates of heterosis when grown in an environment with nutrient stress. In the environments with added phosphorus, the best allelic complementation was found in $L694 \times L80$ and $L694 \times L70$ (Figure 4).

In relation to the PE variable, the evaluations conducted in Campos dos Goytacazes under conditions with phosphorus supplementation made it possible to point out the testers L59 and L70 due to their positive SCA values and the highest frequencies in the formation of hybrids with positive estimates of \hat{s}_{ij} , corresponding to 20% of the crosses. These parents, however, showed no additive gene effects for their \hat{g}_i estimates. Additionally, for PE, 50% of the hybrid combinations showed positive magnitudes of \hat{s}_{ij} . However, the values showed a low range, varying from 0.166 to 3.534. The hybrids that exhibited the highest heterosis for SCA were L684 × L75, L691 × L75, and L684 × L54, respectively (Figure 5).

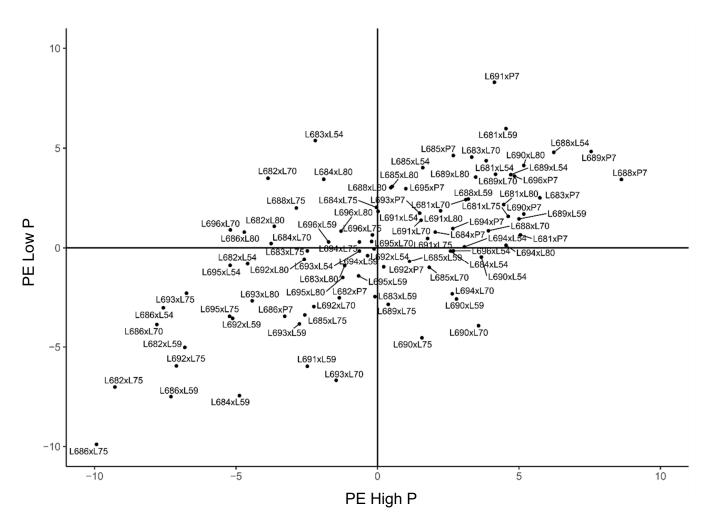


Figure 5. Estimates of the genotypic value (\hat{s}_{ij}) for popping expansion (PE) in diallel hybrids of popcorn evaluated under high and low phosphorus availability in Campos dos Goytacazes. (–) signal indicating negative values.

In the low-phosphorus environment, it was possible not only to obtain 47 hybrids with high gene complementation, in which the SCA estimates ranged from 0.053 to 5.483, but also to detect that the crosses $L682 \times L70$, $L681 \times L59$, and $L691 \times P7$ had the highest SCA values. In terms of tester performance, line L59 had the greatest participation in the formation of superior hybrids, being the source of 21.27% of the best combinations (Figure 5).

When the genetic merit of the hybrids for PE was evaluated in both growing conditions in Campos dos Goytacazes, it was found that the hybrid combinations with the highest genetic merit were L691 \times P7, L683 \times L54, and L681 \times L59 in a low-phosphorus environment, and L688 \times P7, L689 \times P7, and L688 \times L54 in an environment with phosphorus supplementation (Figure 5).

In Itaocara, the experiments for PE inferred that the tester P7 had the highest percentages of allelic complementation in the crosses, with high estimates of \hat{s}_{ij} for 22% of the hybrid combinations in the phosphorus supply condition, and 20.90% in the nutrientdeficient environment. Thus, based on the combining abilities, it can be stated that the tester P7 has genes favorable for phosphorus use efficiency, and also expresses more pronounced genetic divergence than the other parents (Figure 6).

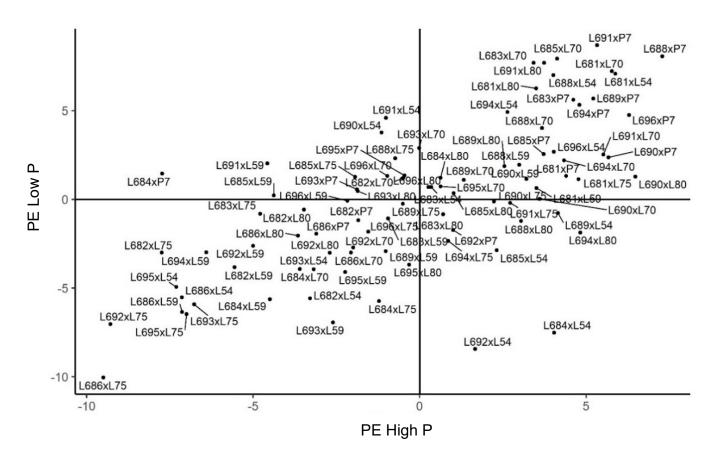


Figure 6. Estimates of the genotypic value (\hat{s}_{ij}) for popping expansion (PE) in diallel hybrids of popcorn evaluated under high and low phosphorus availability in Itaocara. (–) signal indicating negative values.

Fifty percent of the 90 hybrids evaluated for \hat{s}_{ij} displayed crosses with dominance gene effects in the environment with optimal phosphorus availability, whose combinations with the highest expressions of heterosis were: L684 × L54, L692 × L54, and L684 × L7. As for the environment with low phosphorus level, 47.80% of the combinations exhibited positive values. Of these, the hybrids that performed best were L694 × L54, L685 × L70, and L684 × L80, with the highest values of the specific combining ability effects (Figure 6).

Regarding the genetic merit of the hybrids tested in the environments, it was found that the combination L688 × P7 presented favorable alleles for the highest expression of PE, in addition to having good phenotypic plasticity, since it ranked well in both growing conditions. Among the hybrids with the best performance in the environment with phosphorus supplementation, the following combinations can be considered: L688 × P7, L696 × P7, and L690 × L80. As for the environment without a phosphate fertilizer supply, the hybrids ranking highest were L91 × P7, L685 × L70, and L688 × P7 (Figure 6). The good performance of the tester P7, which was in the best hybrid combinations and expressed the highest $\hat{g}i$ estimates in both high and low P level environments, should again be noted.

In the evaluation of PV in Campos dos Goytacazes, 56.70% of the combinations were found to have positive estimates of \hat{s}_{ij} in the environment with phosphorus supplementation. The combinations L689 × L59, L691 × P7, and L686 × L80 expressed the highest estimates of dominance gene effects. Such results corroborate the effects seen for GY when its SCA was evaluated. This result is understandable, since PV is a combination of GY and PE (Figure 7).

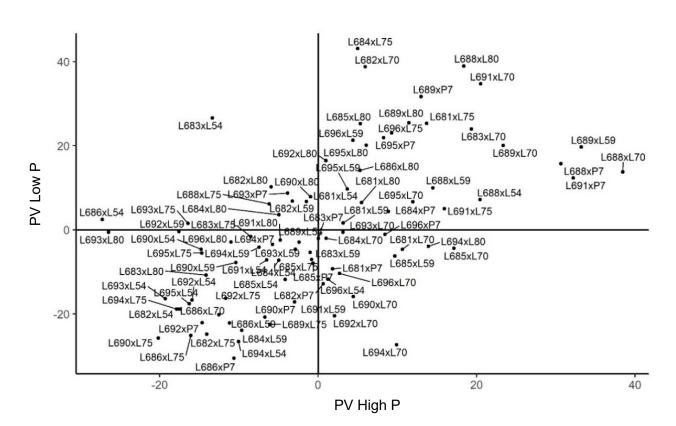


Figure 7. Estimates of the genotypic value (\hat{s}_{ij}) for expanded popcorn volume per hectare (PV) in diallel hybrids of popcorn evaluated under high and low phosphorus availability in Campos dos Goytacazes. (–) signal indicating negative values.

Regarding the best tester for this index, line L70 provided the highest heterosis in the crosses, totaling 21.56% of the combinations with positive values. This tester, along with line L80, showed the highest additive gene effects of \hat{g}_i for this trait. In the environment without the nutrient supplementation of phosphorus, the most frequent tester in the crosses with good allelic complementation was the parent L80 when evaluating its SCA estimates, which comprised 25% of the crosses with higher magnitudes of SCA. This result corresponds with the additive gene effects assigned to this genotype when its \hat{g}_i estimate was analyzed. As for the hybrids with the highest SCA estimates, they were L684 × L75, L682 × L70, and L691 × L70, respectively, when considering the 36 crosses with the highest magnitudes of dominance effect (Figure 7).

The genetic merit of the hybrids was also quantified for the PV index of plants grown in both environments in Campos dos Goytacazes. The evaluations indicated that the most vigorous combinations corresponded to $L684 \times L75$, $L682 \times L70$, and $L688 \times L80$, in the nutrient-stressed environment, and $L688 \times L70$, $L689 \times L59$, and $L691 \times P7$, in the experiment with a phosphorus supply. It should be noted that line L688 and tester L70 exhibited excellent performances per se when analyzing their respective general combining abilities, corroborating the prevalence of additive gene effects in both gene conformations (Figure 7).

The PV supercharacter also allowed for the discrimination of the behavior of the 90 hybrids evaluated in Itaocara. The combinations $L694 \times L80$, $L684 \times L75$, and $L685 \times P7$ stood out with the highest heterosis in a set of 49 hybrids, for which there was a prevalence of dominance gene effects in the environment with phosphorus supplementation. The most heterotic hybrid—L694 × L80—is assumed to have the highest divergence among the parents (Figure 8).

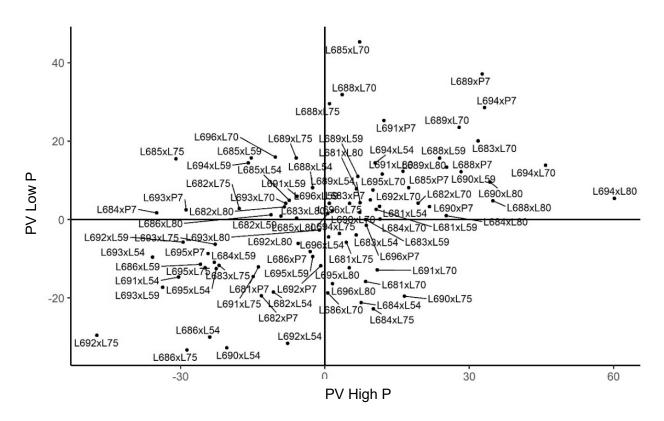


Figure 8. Estimates of the genotypic value (\hat{s}_{ij}) for expanded popcorn volume per hectare (PV) in diallel hybrids of popcorn evaluated under high and low phosphorus availability in Itaocara. (–) signal indicating negative values.

In the low-phosphorus environment, 47 hybrids expressed dominance gene effects, with their amplitudes ranging from 0.255 to 21.709 for estimates of \hat{s}_{ij} . After selecting the hybrids with positive values, the ones with the highest heterosis were determined: L685 × L70, L691 × P7, and L688 × L75, respectively. It should be mentioned that tester L70, which comprised the best hybrid, was also found in a greater number of positive combinations for both environments (Figure 8). Therefore, it may be assumed that the higher frequency of this parent may be related to the additive gene effects attributed to it when considering its \hat{g}_i estimate.

The evaluation of the combining abilities for PV allowed us to know the genetic merit of the hybrids when grown in Itaocara. This analysis pointed out that the combinations $L694 \times L80$, $L694 \times L70$, and $L688 \times L80$ had the best performances for the high-phosphorusavailability conditions. Hybrids $L685 \times L70$, $L689 \times P7$, and $L688 \times L70$ were also identified as the ones with the best performance in the low-phosphorus environment. Moreover, using the evaluations conducted for PV, it could be verified that there was a predominance of the L70 and L80 testers in the low- and high-nutrient-availability environments. Additionally, the combinations $L689 \times P7$ and $L694 \times P7$ presented the greatest phenotypic plasticity since their recommendations may be made in either an environment with low or high phosphorus levels (Figure 8).

3. Discussion

The genetic variability among the lines under study due to the significant differences among the genotypes for the traits investigated—GY, PE, and PV—in Campos dos Goytacazes and Itaocara is evident (Table 1). Furthermore, the source of variation in phosphorus (P) availability also had significant effects for all the traits; this suggests that the dose of phosphorus applied to the soil was adequate to provide a distinction between the environments and enable correct differentiation of the efficient genotypes from the inefficient ones in phosphorus use in Campos dos Goytacazes and in Itaocara. This points out that the line classification differed between the two growing conditions (high and low phosphorus levels in the soil), indicating a specific P-related effect. This provides strong evidence that there was significant variation in the ability of the material investigated to explore P in its environment, a prerequisite for selection-based breeding. However, screening this performance is not informative with respect to the number of genes underlying the variation observed, but encourages further research focusing on QTL analysis to provide more information on the genetic architecture of variation in response to different P levels in soil [27].

In addition to this, genetic variability in germplasm collections is an essential factor in obtaining genetic gains in breeding programs. Due to the high consumption of phosphate fertilizers—which may lead to a shortage of P reserves within a few decades—and the need to develop sustainable agriculture, these genotypes have become important sources of tolerance for breeding programs of popcorn to obtain gains in efficiency and responsiveness in phosphorus use. Gerhardt et al. [10] also reported genetic variability for agronomic traits when evaluating popcorn hybrids and lines at contrasting phosphorus levels in soil.

The G \times P interaction, in turn, was significant for all the traits, suggesting a dissimilar response of the popcorn hybrids under different phosphorus-availability conditions (Table 1). This interaction may provide changes in the classification of hybrids between the experiments with high and low phosphorus levels. In this regard, Vencovsky and Barriga [28] recommend that the practice of genotype selection should be environment-specific, that is, each environment should have a set of distinct or partially distinct genotypes. Thus, selection should not be made based on average performance, as favorable alleles that control the expression of the character under stress differ, at least partially, from favorable alleles that control the same character under optimal conditions [29].

Significance in the estimates for all variables, except for PV, was observed in Campos dos Goytacazes when the effects of the source genotype variation were unfolded into general combining ability (GCA) and specific combining ability (SCA). This demonstrates that by exhibiting significance for GCA and SCA, GY and PE showed variability resulting from additive and non-additive effects in controlling gene expression. The significance of variation attributed to the additive effects proves that there are promising parents to be used, mainly in intrapopulation breeding programs, as this variation is very useful in pre-breeding to incorporate exotic germplasms into adapted populations or to adapt populations to abiotic stressors (Table 1). The magnitude of the additive variance expressed by the mean squares of the GCA of the progenies and the testers indicates the existence of significant additive effects of the genes [28].

Regarding the effects of specific combining ability—highly significant for the variables GY, PE, and PV ($p \le 0.01$) in Campos dos Goytacazes—it may be assumed to be the gene action of dominance in the expression of PE, which is a trait known to be governed by additive effects, as reported by Dofing et al. [30], Pacheco et al. [31], Larish and Brewbaker [32], and Pereira and Amaral Júnior [15]. As for Itaocara, there was only significance for GY at a 5% probability level (Table 1). This indicates that non-additive gene effects also exert an influence on these traits and suggests possible allelic complementation between the parents at the respective loci, with some degree of dominance. This possibility for PE gene expression agrees with more recent results obtained by Coan et al. [33], who support the existence of mixed inheritance in the expression of this trait.

In view of the significant progeny interaction with contrasting phosphorus levels (GCA I \times P) for the traits GY and PE in Campos dos Goytacazes, and for the traits GY, PE and PV in Itaocara, it may be assumed that the additive gene effects between the lines provided differences. In this case, then, selection for each level of phosphorus is recommended, as already mentioned. The tester interaction with phosphorus levels (GCA II \times P), also significant for all the traits evaluated, suggests that selection should be made for each phosphorus level. Gerhardt et al. [10], likewise, found significance for the interaction between popcorn progenies and contrasting environments in using phosphorus.

From the results, considering the significant interaction between specific combining ability and phosphorus levels (SCA \times P), it can be noticed that the classification of SCA

effects differed between environments. The results at each fertilization level should, thus, be considered to allow for the effective selection of hybrids that are efficient and responsive to phosphorus use.

As for the experimental precision expressed by the coefficient of experimental variation (CVe), the values found for all the traits were less than 20%, suggesting excellent experimental precision [34]. These results agree with the estimates found by Santos et al. [35] (2017) and Gerhardt et al. [10] in experiments with abiotic stressors in popcorn.

According to Sprague and Tatum [36], informed by Inocente et al. [37], the GCA corresponds to the average behavior of a line in a series of hybrid combinations, and is expressed by the $\hat{g}i$ estimate. For Cruz and Vencovsky [38], a low value of $\hat{g}i$ suggests that the average of the hybrids in which line *i* participates does not differ much from the overall average of the diallel, meaning that when there are high values, positive or negative, parent *i* is superior or inferior to the other parents in the diallel when compared to the average of their hybrids. Thus, the estimates of the $\hat{g}i$ effects for the variables analyzed have values with signs ranging from negative to positive as a function of the performance of the parent. Accordingly, Cruz and Vencovsky [38] and Scapim et al. [39] affirm that the line with the highest frequency of favorable alleles will express a higher $\hat{g}i$.

Based on these references and considering the $\hat{g}i$ estimates, it is observed that, in Campos dos Goytacazes, lines L682, L688, and L686 had the three highest values—338.431, 310.452, and 290.454, respectively—in the environment with adequate phosphorus availability, and, in the environment with low phosphorus levels, the most positive values were assigned to the genotypes L688 (313.311), L695 (280.976), and L689 (207.294) (Figure 1).

Line L688 was not affected by a substantial reduction in phosphorus in the soil; thus, its high combining ability and phenotypic stability are relevant for programs aimed at increasing GY. Scapim et al. [39] reported the use of popcorn populations with high GCA estimates to form 211 varieties with high GY and PE, supporting the relevance of working with parents with high $\hat{g}i$ estimates for these traits, which are both of major relevance for popcorn trading.

Regarding the testers, for GY, under optimal phosphorus supply conditions, three lines showed positive deviations (L70, L59, and L75) and four stood out for the environment with induced stress (L80, L59, L70 and L75). Among the best lines used as testers, three—L70, L59, and L75—had positive values in both conditions of phosphorus availability. It should be emphasized that tester L59 had the least variation (367 and 739), ranking well in both phosphorus conditions in the soil, in Campos dos Goytacazes. This good performance may be associated with its genealogy (Beija-flor: UFV) and adaptation to a temperate/tropical climate, a factor correlated with the presence of favorable alleles in a good parent (Figure 1).

For PE, eight lines under optimal conditions of phosphorus availability and seven lines under limiting conditions of the nutrient showed positive values for $\hat{g}i$ estimates in Campos dos Goytacazes. There is agreement in the prominence of lines L681, L689, L690, L681, L688, and L689 (Figure 1) in both conditions of phosphorus availability; however, lines L681, and L689 had the greatest $\hat{g}i$ effects and least variation between the two environments. Therefore, it may be recommended that these parents obtain lines with good PE, since $\hat{g}i$ is the estimator that indicates the parents with the best average performance in crosses. These lines, thus, have the highest concentrations of favorable alleles for traits predominantly influenced by additive gene action.

As for the testers that were outstanding in environments with high (P7 and L54) and low (P7, L80, and L54) phosphorus levels, P7 showed the best performance regardless of phosphorus availability in the soil; this represents a line of interest to be included in crosses aimed at obtaining superior hybrids in relation to efficiency and responsiveness in phosphorus use.

Kamphorst et al. [40] further reported that line P7 showed high GY grain yield averages when grown in a water-stressed environment, and were considered agronomically efficient in water use. This suggests that this line has mechanisms to withstand adverse situations imposed by abiotic stress. Santos et al. [20] also described the relevance of P7 for GY and PE traits under optimal and low soil-nitrogen-availability conditions from a panel of ten popcorn lines evaluated in Campos dos Goytacazes and Itaocara. When evaluating 25 popcorn lines under high and low P conditions in soil, Gerhardt et al. [10] pointed out that, because of high $\hat{g}i$ estimates for GY and PE, line P7 has high potential for obtaining superior hybrids in terms of efficiency and responsiveness in phosphorus use.

In Campos dos Goytacazes, six lines distinguished themselves, for PV, by having positive values of $\hat{g}i$ estimates in the environment with high phosphorus levels—L688, L689, L691, L681, L685, and L696—and, in limiting conditions of the nutrient, eight lines stood out with positive values, namely: L688, L689, L695, L683, L681, L691, L696, and L684. When both environments were analyzed, it was noted that the lines with the best performance were L688 and L689, respectively (Figure 1). This coincidence of results corroborates the good performance of these genotypes and the substantial incidence of favorable alleles for phosphorus efficiency and use in the lines derived from the UENF-14 population (Table 1). The PV trait is considered a supercharacter that is intended to simulate a selection index, which enables concomitant gains for the two main traits of economic importance—GY and PE expansion—for the popcorn crop [41].

Still considering the PV, among the testers investigated, lines L70, P7, and L59 prevailed in the environment of high phosphorus levels in the soil, having shown positive $\hat{g}i$ results, whereas in phosphorus-limiting conditions, only two stood out—L80 and L70. Among the genotypes with good results, tester line L70, from the BRS Angela population, distinguished itself by having positive values for PV at both phosphorus levels in Campos dos Goytacazes (Figure 1). These results agree with the work of Schmitt et al. [42], who reported the good performance of the parent L70 in presenting a positive $\hat{g}i$ estimate for PE.

As for the effects of GCA for GY, in Itaocara, eight lines were highlighted based on $\hat{g}i$ estimates in the environment with high phosphorus level. Similarly, in low P conditions, eight lines also stood out. Considering both conditions, however, five lines distinguished themselves in both environments by presenting positive deviations, as follows: L694, L689, L682, L684, and L688. Within them, lines L694 and L689 were highlighted in the ranking, in that order (Figure 2).

When it comes to the \hat{gi} effects of the testers, still for GY in Itaocara under high phosphorus conditions, three lines were prominent, and four genotypes were superior under P-deficient conditions in the soil. When analyzing both conditions of phosphorus availability, tester L70—which has adaptations to tropical environments—displayed greater stability, only surpassed by lines L80 and L59—adapted to temperate and tropical climates which were superior, respectively, in high- and low-P environments. This suggests good adaptation of these genotypes to the conditions studied for GY. By evaluating 15 populations of popcorn from different Latin-American countries under water-stress conditions, Santos et al. [43] related the importance of varieties with temperate and tropical climatic adaptations. Thus, according to the authors, the relevance of these materials in studies with popcorn to obtain superior genotypes is reinforced. Gerhardt et al. [10] pointed out, in a previous study, line L59 as being efficient and responsive in the use of phosphorus. Therefore, it is a genotype that expresses superior yields to the averages in environments of high and low phosphorus levels.

In this context, it is verified that, for the best S_7 progenies, as well as for the testers, the $\hat{g}i$ estimates for PE were negative. This is due to the negative genetic correlation between GY and PE, a phenomenon already reported in other research conducted in the popcorn crop [15,16,30,43–47]. This correlation, therefore, makes it difficult to obtain genotypes with high GY and high popping expansion concomitantly [15,48,49].

By analyzing the results of the $\hat{g}i$ estimates for PE in Itaocara, even with the complex interaction, the best-performing genotypes, under optimal phosphorus conditions in the soil, were also better under limiting conditions. In this case, there were only differences in the ranking order, indicating that the change in the crop environment caused alterations in the performance of the genotypes under different P conditions. As stated before, when the interaction is of the complex type, it makes it difficult to indicate genotypes for a group

of environments, requiring the breeder to recommend appropriate genotypes for specific conditions. The performance of lines L681 and L688 proved to be encouraging for this study, since they showed good phenotypic plasticity for the trait in question, ranking well in both environments, regardless of the P supply. Regarding the testers, the positive results of lines P7, L70, and L80 in both environments distinguish them as potential candidates for obtaining superior hybrids in both environments.

With regard to the $\hat{g}i$ effects for PV in Itaocara, lines L694, L688, and L689 were superior to the others as they showed positive values under optimal phosphorus conditions and when under nutrient stress, not exhibiting significant differences in performance, and keeping the positive values for $\hat{g}i$. For the testers, L70 showed the same behavior, performing well under both phosphorus-availability conditions.

Given these considerations, it may be stated that the UENF-14 popcorn population has a high frequency of alleles favorable for the efficiency of phosphorus use in the soil. This assertion is supported by the good performance of lines L688 and L689, which showed good general combining ability and high GY, as well as high popping expansion, suggesting that there is a distinct heterotic pattern. Thus, lines L688 and L689 and testers P7 and L59 are highly recommended for use in future hybrid combinations aimed at increasing GY and PE in environments with low soil-phosphorus levels in breeding programs focusing on more sustainable agriculture.

By considering the merit of the hybrids for the GY and PV traits together, it was assumed that the L688 \times L70 cross had higher heterosis when evaluated in environments with high P levels in the soil. In the environment with stress induction, heterosis was more evident in the genotype L684 \times L75. Therefore, the interaction of these genotypes with the environments provided relative superiority compared to the others, suggesting that there are favorable alleles in these hybrid combinations.

For the traits PE and PV together, changes in the ranking of the crosses were observed, highlighting the superiority of the genotype L689 \times L59, which showed the highest heterosis in the environment with high phosphorus levels. Thus, the hybrid combination L689 \times P7 may be considered the most relevant one for the low-phosphorus environment in the experiments in Campos dos Goytacazes. As for Itaocara, the hybrid combinations with the highest popping expansion were L694 \times L80 in the environment with added phosphorus, and L685 \times L70 in the environment with low phosphorus levels. In relation to the testers, lines P7 and L54 showed additive genetic effects for GCA in the deficient environments, increasing popping expansion. The other testers distinguished themselves through their good allelic complementation in the crosses in which they participated.

When considering GY and PV traits together in Itaocara, the hybrid L694 × L80 was chosen as the most prominent for the environment with fertilizer recommendation for popcorn. For the low-phosphorus environment, the combination with the highest heterosis was L685 × L70; this hybrid also showed positive a magnitude of \hat{s}_{ij} when its SCA was evaluated.

More generally, the genotypes utilized present genetic potential for obtaining hybrids with high heterosis for efficiency and responsiveness in phosphorus use. Considering the prevailing gene effects of the GY, PE, and PV traits in the contrasting environments, the hybrid combinations that displayed promising results for efficiency and responsiveness in phosphorus use were L688 \times L70, L694 \times L80, L688 \times L70; L694 \times L80, L689 \times L59, L694 \times L80; and L689 \times P7, and L689 \times L59, respectively.

From the information obtained by means of the combining ability and having the most promising combinations, the parents from the UENF-14 population with the best performance—L688, L694, and L689—may be selected as standards for the creation of a new heterotic group and as testers of new lines from this heterotic group. Thus, this new heterotic group should be maintained and used separately for the generation of variability within the group, and for the selection of new lines.

Accordingly, the implementation of a procedure called "line recycle", originating from the UENF-14 population, is also proposed; this will form new biparental populations directly or via backcrossing, in which the elite lines L688, L694, and L689 from the UENF

popcorn breeding program will be crossed among themselves, in subsequent cycles, within this same heterotic group. Thus, new lines will be obtained with superior traits to their parents because of the increased frequency of favorable alleles and the consequent higher level of heterosis when crossed to form a heterotic group.

In conclusion, to meet the agroeconomic aspects of the North and Northwest regions of Rio de Janeiro State—which tend to expand—on the basis of the combining ability and of the presence of favorable alleles, we propose obtaining a triple hybrid derived from a simple hybrid from parents originating from the heterotic group of the UENF-14 population—L688 × L689, for example, whose parents showed high GCA; this will be used as the female parent in a cross with the L80 line. Such a line has been demonstrated to be sufficiently vigorous to ensure good pollination and, consequently, satisfactory GY in female plants.

4. Materials and Methods

4.1. Plant Material, Experimental Design, and Environmental Conditions

Six S₇ lines from the Germplasm Bank of the *Universidade Estadual do Norte Fluminense Darcy Ribeiro* (UENF)—previously classified by Gerhardt et al. [50] regarding P use—were used as testers, of which three (L59, L70, and P7) were efficient and responsive and three (L54, L75, and L80) were inefficient and non-responsive. They were used as testers in crosses with 15 other progenies (L681, L682, L683, L684, L685, L686, L688, L689, L690, L691, L692, L693, L694, L695, and L696) (Table 2) from the UENF-14 open-pollinated variety. This population was selected after five cycles of intrapopulation recurrent selection, adapted to the soil and climate conditions of the North and Northwest regions of Rio de Janeiro State [51]. Ninety testcrosses were generated from the crosses in a partial diallel scheme of the six testers with the 15 UENF-14 progenies.

Table 2. Description of the 21 popcorn genotypes from the Active Germplasm Bank of UENF used in the experiments in the North and Northwest regions of Rio de Janeiro State, Brazil.

Te	ester	G	enealogy		Cl	imate Adapta	tion	Classification Regarding P Use				
	L59 L70	,	a-Flor: UFV gela: EMBR		Te	mperate/Trop Tropical	vical	Efficient and Responsive Efficient and Responsive				
I	P7 154 175 180	Beij Vi	brido Zaeli a-flor: UFV çosa: UFV çosa: UFV		Te Te	mperate/trop mperate/trop mperate/trop mperate/trop	vical vical	Efficient and responsive Inefficient and non-responsive Inefficient and non-responsive Inefficient and non-responsive				
IRS P	IRS Progenies Genealogy and Climate Adaptation		IRS P	rogenies	Genealo Climate Ac		IRS P	rogenies	Genealogy and Climate Adaptation			
1	L681	UENF-14	Tropical	6	L686	UENF-14	Tropical	11	L692	UENF-14	Tropical	
2	L682	UENF-14	Tropical	7	L688	UENF-14	Tropical	12	L693	UENF-14	Tropical	
3	L683	UENF-14	Tropical	8	L689	UENF-14	Tropical	13	L694	UENF-14	Tropical	
4	L684	UENF-14	Tropical	9	L690	UENF-14	Tropical	14	L695	UENF-14	Tropical	
5	L685	UENF-14	Tropical	10	L691	UENF-14	Tropical	15	L696	UENF-14	Tropical	

UFV—Universidade Federal de Viçosa; UENF—Universidade Estadual do Norte Fluminense Darcy Ribeiro; EMBRAPA—Brazilian Agricultural Research Corporation; and IRS—Intrapopulation Recurrent Selection.

The experiments were conducted in a randomized block design with replication arrangements within sets. Five sets of 18 treatments (15 progenies plus three controls: UENF N 01, UENF N 02, and UENF HS 03) in each set were utilized, with three replications. These experiments were carried out during the harvest period, between October 2019 and March 2020, in two locations and under two contrasting conditions with respect to phosphorus availability (high and low phosphorus). The sites were the Experimental Station of the Colégio Estadual Agrícola Antônio Sarlo, in the municipality of Campos dos Goytacazes (latitude: 21°42′48″ S, longitude: 41°20′38″ W, 14 m above sea level), and the Experimental Station of Ilha do Pomba, in the municipality of Itaocara (latitude: 21°38′50″ S, longitude: 42°03′46″ W, 58 m above sea level); these correspond, respectively, to the Northern and

Northwestern regions of Rio de Janeiro State. The climate in Campos dos Goytacazes and Itaocara is classified as humid tropical (Aw), with hot summers and mild winters, with rainfall tending to be concentrated in the summer months.

Sowing was performed according to the conventional planting system, with a stand of 15 plants per plot, or 55,555 plants per hectare. Each experimental plot consisted of a 3.00 m row with 0.90 m spacing between rows and 0.20 m spacing between plants.

Prior to the experiments, soil chemical analysis was conducted to characterize the environments in terms of nutrient availability from samples collected in the 0–10 and 10–20 cm layers, forming a sample composed of ten subsamples (Table 3). The available P content was determined using the Mehlich-1 extractor. According to the clay soil content of Campos dos Goytacazes and Itaocara, the phosphorus levels were classified as low [52] (Ribeiro et al., 1999).

Table 3. Chemical and particle-size analysis of the soil at 0–10 and 10–20 cm depths in Campos dos Goytacazes and Itaocara.

Local	Soil Layer	pН	Р	К	Ca	Mg	Al	Na	С	ОМ	CEC	BS	V	Clay
		H_2O	mg/dm ³	3	mmol _c /dm ³			g/dm ³		mmol _c /dm ³		%	g/dm ³	
Campos dos Goytacazes	0–10 cm 10–20 cm	5.7 5.4	4.0 3.0	3.4 2.3	14.6 14.4	8.3 6.7	0.0 0.9	1.3 1.2	7.6 7.2	13.1 12.4	48.9 44.5	27.6 24.6	56.0 55.0	305.0
Itaocara	0–10 cm 10–20 cm	5.2 5.3	5.0 3.0	1.2 0.7	38.9 36.2	30.0 31.0	1.2 1.4	0.6 0.4	14.9 11.0	25.7 19.0	103.8 96.2	70.7 68.3	68.0 71.0	140.0

Two doses of this fertilizer were used to simulate contrasting environments and to stimulate the genotypes to express the genes responsible for phosphorus efficiency and responsiveness. In the environment with high phosphorus availability, 30 kg ha⁻¹ of N (in the form of urea), 85 kg ha⁻¹ of P₂O₅ (triple superphosphate), and 40 kg ha⁻¹ of K₂O (potassium chloride) were applied. For the environment with low phosphorus availability, 30 kg ha⁻¹ of N, 0 kg ha⁻¹ of P₂O₅, and 40 kg ha⁻¹ of K₂O were used, which means the fertilizer in the stressed environment did not contain phosphorus. Topdressing fertilization was performed in partial applications in both environments when the plants reached the phenological stage of four (V4) and six (V6) fully expanded leaves at a concentration of 100 kg ha⁻¹ of N (in the form of urea). The other phytosanitary treatments were performed according to the recommendation for the crop in the North and Northwest regions of Rio de Janeiro State [53]. The experiments received additional irrigation whenever necessary to avoid water stress.

4.2. Evaluated Traits

The following traits were evaluated: (i) Grain yield (GY)—expressed by the average grain yield of the experimental unit in grams per plot, adjusted to 13% moisture and extrapolated to kg ha⁻¹. (ii) Popping expansion (PE)—obtained using the ratio between the expanded popcorn volume and the mass of 30 g, expressed in mL g⁻¹, utilizing the average of two samples per plot. Popping was conducted in a microwave oven, with 1200 Watts of power for 2 min, and the expanded popcorn volume was quantified in a 2000 mL beaker. The resulting value was divided by the initial weight of the 30 g grain, and the final result expressed in mL g⁻¹. (iii) Expanded popcorn volume per hectare (PV), determined using the product between GY and PE, with the final value divided by 1000 and expressed in m³ ha⁻¹.

4.3. Data Analysis

Adjustments of the set effects for all the hybrids were made according to the average of the controls common to all the sets before conducting the analysis of variance. We estimated the average of the controls for each set (ACS) and the general average of the controls (GAC); using the GAC/ACS relationship, the adjustment factor for each set was obtained, following the procedure used by Ribeiro et al. [54] and Guimarães et al. [55].

After these adjustments, the analyses were performed following the randomized block model. At first, the individual analyses of variance were conducted considering the environments with high and low phosphorus, according to the following statistical model: $Y_{ij} = m + B_j + G_i + e_{ij}$, in which Y_{ij} is the observation of the i-th genotype in the j-th block; m is the general constant; B_j is the effect of the j-th block; G_i is the effect of the i-th genotype; and e_{ij} is the experimental error associated with the observation Y_{ij} , which is normally and independently distributed (NID—0, σ^2).

Subsequently, a joint analysis of variance was conducted to determine possible interactions between the genotypes and the levels of phosphorus in each location. The joint analysis of variance was conducted following the statistical model: $Y_{ijk} = m + B/A_{jk} + A_j + G_i + GA_{ij} + e_{ijk}$, in which Y_{ijk} is the observation of the i-th genotype in the j-th block in the k-th block; m is the general constant; B/A_{jk} is the effect of the k-th block in the j-th environment; A_j is the fixed effect of the j-th environment (P level); G_i is the fixed effect of the i-th genotype; GA_{ij} is the fixed effect of the interaction between the i-th genotype and the j-th environment; e_{ijk} is the experimental error associated with the observation Y_{ijk} with NID (0, σ^2).

Based on the averages of the 90 testcross hybrids, a diallel analysis was carried out in line with the methodology suggested by Griffing [56], adapted to partial diallels, as follows: $Y_{ij} = m + g_i + g_j + s_{ij} + a_k + ga_{ik} + ga_{jk} + sa_{ij} + e_{(k)ij}$, in which Y_{ij} : The average value of the hybrid combination, testers (g_i), and lines (g_j); m: The overall average of the hybrid combinations; g_i : The general combining ability (GCA) effect of group i (progenies); g_j : The GCA effect of group j (testers); s_{ij} : The specific combining ability (SCA) effect for the crosses between parents of the orders i and j; a_k : The effect of the environments k; ga_{ik} and ga_{jk} : The interaction effects between the GCA associated with the i-th and j-th parents in the environments k; sa_{ij} : The interaction effect of SCA associated with parents i and j and environments k; and $e_{(k)ij}$: The average experimental error.

The statistical analyses were conducted using the software GENES (v.1, Universidade Federal de Viçosa, MG, Brazil) [57].

5. Conclusions

Phosphorus use efficiency is mostly dependent on additive gene effects in the expression of popping expansion, and conversely, dominance gene effects in the expression of GY and PV.

The best strategy to obtain efficient and responsive genotypes in phosphorus use involves the exploration of heterosis, with parents that provide an accumulation of additive genes for popping expansion.

Lines L688 and L689 and testers P7 and L59 showed additive gene effects and are highly recommended for use in future hybrid combinations looking to increase GY and PE in environments with low soil-phosphorus levels.

The genetic merit of the hybrids enabled us to know the combinations with the highest dominance gene effects for efficiency and responsiveness in phosphorus use for the traits GY, PE, and PV, as follows: L688 × L70, L694 × L80, L688 × L70; L694 × L80, L689 × L59, L694 × L80; L689 × P7, and L689 × L59, in that order.

Due to the good performance of the parents originating from the UENF-14 population, L688, L694, and L689 are selected as the standards for forming a new heterotic group and for "line recycle", creating new biparental populations.

The production of a triple hybrid by crossing the simple hybrid $L688 \times L689$ —from the UENF-14 heterotic group—with the L80 line—from the Viçosa: UFV genealogy—is a good alternative for meeting the needs of the North and Northwest regions of Rio de Janeiro State and for achieving sustainable agriculture.

Author Contributions: Conceptualization, A.T.d.A.J., J.E.d.A.F., J.F.T.d.A., P.H.A.D.S. and M.G.P., methodology, T.d.O.S., F.T.d.O., M.S.M.d.F., J.F.T.d.A., S.H.K., V.J.d.L., F.N.V., G.F.P. and P.H.A.D.S.; software, T.d.O.S., F.T.d.O., J.E.d.A.F., S.H.K., V.J.d.L., F.N.V., G.F.P. and P.H.A.D.S.; validation, T.d.O.S., F.T.d.O., A.T.d.A.J., J.E.d.A.F., R.B.B., M.S.M.d.F., J.F.T.d.A., W.d.P.B., M.G.P., J.G.d.O. and R.E.B.-S.; formal analysis, T.d.O.S., F.T.d.O., R.B.B., M.S.M.d.F., J.F.T.d.A., W.d.P.B., J.G.d.O. and R.E.B.-

S.; investigation, T.d.O.S., F.T.d.O., A.T.d.A.J., J.E.d.A.F., R.B.B., M.S.M.d.F., J.F.T.d.A., S.H.K., V.J.d.L., F.N.V., G.F.P., P.H.A.D.S., W.d.P.B., M.G.P., J.G.d.O., R.E.B.-S. and R.d.S.T.; resources, A.T.d.A.J., J.E.d.A.F., P.H.A.D.S. and M.G.P.; data curation, T.d.O.S., F.T.d.O., A.T.d.A.J., S.H.K., V.J.d.L., F.N.V., G.F.P., P.H.A.D.S., W.d.P.B., M.G.P., J.G.d.O., R.E.B.-S. and R.d.S.T.; writing—original draft preparation, T.d.O.S., F.T.d.O., A.T.d.A.J., J.E.d.A.F., R.B.B., M.S.M.d.F., J.F.T.d.A., S.H.K., V.J.d.L., F.N.V., G.F.P., P.H.A.D.S., W.d.P.B., M.G.P., J.G.d.O., R.E.B.-S. and R.d.S.T.; writing—review and editing, T.d.O.S., F.T.d.O., A.T.d.A.J., J.E.d.A.F., R.B.B., M.S.M.d.F., J.F.T.d.A., S.H.K., V.J.d.L., F.N.V., G.F.P., P.H.A.D.S., W.d.P.B., M.G.P., J.G.d.O., R.E.B.-S. and R.d.S.T.; writing—review and editing, T.d.O.S., F.T.d.O., A.T.d.A.J., J.E.d.A.F., R.B.B., M.S.M.d.F., J.F.T.d.A., S.H.K., V.J.d.L., F.N.V., G.F.P., P.H.A.D.S., W.d.P.B., M.G.P., J.G.d.O., R.E.B.-S. and R.d.S.T.; writing—review and editing, T.d.O.S., F.T.d.O., A.T.d.A.J., J.E.d.A.F., R.B.B., M.S.M.d.F., J.F.T.d.A., S.H.K., V.J.d.L., F.N.V., G.F.P., P.H.A.D.S., W.d.P.B., M.G.P., J.G.d.O., R.E.B.-S. and R.d.S.T.; visualization, T.d.O.S., A.T.d.A.J., J.E.d.A.F., M.G.P., J.G.d.O., R.E.B.-S. and R.d.S.T.; supervision, A.T.d.A.J., J.E.d.A.F., M.S.M.d.F., J.F.T.d.A., M.G.P., J.G.d.O., R.E.B.-S. and R.d.S.T.; project administration, A.T.d.A.J.; funding acquisition, A.T.d.A.J. and M.G.P. All authors have read and agreed to the published version of the manuscript.

Funding: This research was funded by the Coordenação de Aperfeiçoamento de Pessoal de Nível Superior (Capes, Brazil), grant number 001, and by the Fundação de Amparo à Pesquisa do Estado do Rio de Janeiro (FAPERJ, Brazil).

Institutional Review Board Statement: Not applicable.

Informed Consent Statement: Not applicable.

Data Availability Statement: Not applicable.

Conflicts of Interest: The authors declare no conflict of interest.

References

- 1. Zeng, Q.; Mei, T.; Delgado-Baquerizo, M.; Wang, M.; Tan, W. Suppressed phosphorus-mineralizing bacteria after three decades of fertilization. *Agric. Ecosyst. Environ.* **2021**, *323*, 107679. [CrossRef]
- Collavino, M.M.; Sansberro, P.A.; Mroginski, L.A.; Aguilar, O.M. Comparison of in vitro solubilization activity of diverse phosphate-solubilizing bacteria native to acid soil and their ability to promote *Phaseolus vulgaris* growth. *Biol. Fertil. Soils* 2010, 46, 727–738. [CrossRef]
- Wahid, F.; Sharif, M.; Fahad, S.; Ali, A.; Adnan, M.; Rafiullah; Saud, S.; Danish, S.; Ali, M.A.; Ahmed, N.; et al. Mycorrhiza and Phosphate Solubilizing Bacteria: Potential Bioagents for Sustainable Phosphorus Management in Agriculture. *Phyton* 2022, 92, 257–278. [CrossRef]
- Hickey, L.T.; Hafeez, A.N.; Robinson, H.; Jackson, S.A.; Leal-Bertioli, S.C.M.; Tester, M.; Gao, C.; Godwin, I.D.; Hayes, B.J.; Wulff, B.B.H. Breeding crops to feed 10 billion. *Nat. Biotechnol.* 2019, 37, 744–754. [CrossRef]
- 5. Duboc, O.; Hernandez-Mora, A.; Wenzel, W.W.; Santner, J. Improving the prediction of fertilizer phosphorus availability to plants with simple, but non-standardized extraction techniques. *Sci. Total Environ.* **2021**, *806*, 150486. [CrossRef]
- 6. López-Arredondo, D.L.; Leyva-González, M.A.; González-Morales, S.I.; López-Bucio, J.; Herrera-Estrella, L. Phosphate nutrition: Improving low-phosphate tolerance in crops. *Annu. Rev. Plant Biol.* **2014**, *65*, 95–123. [CrossRef]
- Barros, V.M.D.S.; Martins, L.D.; Rodrigues, W.N.; Ferreira, D.S.; Christo, B.F.; do Amaral, J.F.T.; Tomaz, M.A. Combined doses of nitrogen and phosphorus in conilon coffee plants: Changes in absorption, translocation and use in plant compartments. *J. Plant Nutr.* 2021, 45, 346–357. [CrossRef]
- 8. Lee, J.-I.; Kim, J.-M.; Yoo, S.-C.; Jho, E.H.; Lee, C.-G.; Park, S.-J. Restoring phosphorus from water to soil: Using calcined eggshells for P adsorption and subsequent application of the adsorbent as a P fertilizer. *Chemosphere* **2021**, *287*, 132267. [CrossRef]
- Meng, X.; Chen, W.-W.; Wang, Y.-Y.; Huang, Z.-R.; Ye, X.; Chen, L.-S.; Yang, L.-T. Effects of phosphorus deficiency on the absorption of mineral nutrients, photosynthetic system performance and antioxidant metabolism in *Citrus grandis*. *PLoS ONE* 2021, 16, e0246944. [CrossRef]
- Gerhardt, I.F.S.; do Amaral, A.T., Jr.; Pena, G.F.; Guimarães, L.J.M.; de Lima, V.J.; Vivas, M.; Santos, P.H.A.D.; Ferreira, F.R.A.; Freitas, M.S.M.; Kamphorst, S.H. Genetic effects on the efficiency and responsiveness to phosphorus use in popcorn as estimated by diallel analysis. *PLoS ONE* 2019, 14, e0216980. [CrossRef]
- Cruz, C.D.; Carneiro, P.C.S.; Regazzi, A.J. Modelos Biométricos Aplicados ao Melhoramento Genético, 3rd ed.; Editora UFV: Viçosa, Brazil, 2014; p. 668.
- 12. Hallauer, A.R.; Carena, M.J.; Miranda Filho, J.D. Quantitative Genetics in Maize Breeding; Springer: New York, NY, USA, 2010; p. 664.
- 13. Davis, R.L. Report of the plant breeder. In *Rio de Piedras: Agricultural Experiment Station University;* Annual Report; Agricultural Experiment Station University: Davis, CA, USA, 1927; pp. 14–15.
- 14. De Lima, V.J.; do Amaral, A.T., Jr.; Kamphorst, S.H.; Bispo, R.B.; Leite, J.T.; de Oliveira Santos, T.; Schmitt, K.F.M.; Chaves, M.M.; de Oliveira, U.A.; Santos, P.H.A.D.; et al. Combined Dominance and Additive Gene Effects in Trait Inheritance of Drought-Stressed and Full Irrigated Popcorn. *Agronomy* **2019**, *9*, 782. [CrossRef]
- 15. Pereira, M.G.; do Amaral, A.T., Jr. Estimation of Genetic Components in Popcorn Based on the Nested Design. *Crop Breed. Appl. Biotechnol.* **2001**, *1*, 3–10. [CrossRef]

- 16. Daros, Z.A.; Lone, A.A.; Alie, B.A.; Ahangar, M.A.; Ali, G.; Abidi, I.; Gazal, A.; Lone, R.A. Combining ability analysis for yield and yield contributing traits in Popcorn (*Zea mays everta* L.) under temperate conditions. *J. Pharm. Phytochem.* **2018**, *7*, 361–366.
- Schwantes, I.A.; do Amaral, A.T., Jr.; Filho, J.E.A.; Vivas, M.; Cabral, P.D.S.; Guimarães, A.G.; Silva, F.H.L.; Santos, P.H.A.D.; Pereira, M.G.; Viana, A.P.; et al. Genomic selection helps accelerate popcorn population breeding. *Crop Sci.* 2020, 60, 1373–1385. [CrossRef]
- Kamphorst, S.H.; do Amaral, A.T., Jr.; de Lima, V.J.; Carena, M.J.; Azeredo, V.C.; Mafra, G.S.; Santos, P.H.A.D.; Leite, J.T.; Schmitt, K.F.M.; dos Santos, D.R., Jr.; et al. Driving Sustainable Popcorn Breeding for Drought Tolerance in Brazil. *Front. Plant Sci.* 2021, 12, 732285. [CrossRef]
- Kamphorst, S.H.; do Amaral, A.T., Jr.; Vergara-Diaz, O.; Gracia-Romero, A.; Fernandez-Gallego, J.A.; Chang-Espino, M.C.; Buchaillot, M.L.; Rezzouk, F.Z.; Lima, V.J.; Serret, M.; et al. Heterosis and reciprocal effects for physiological and morphological traits of popcorn plants under different water conditions. *Agric. Water Manag.* 2022, 261, 107371. [CrossRef]
- Dos Santos, A.; do Amaral, A.T., Jr.; Fritsche-Neto, R.; Kamphorst, S.H.; Ferreira, F.R.A.; Amaral, J.F.T.; Vivas, J.M.S.; Santos, P.H.A.D.; de Lima, V.J.; Khan, S.; et al. Relative importance of gene effects for nitrogen-use efficiency in popcorn. *PLoS ONE* 2019, 14, e0222726. [CrossRef]
- Dos Santos, A.; do Amaral, A.T., Jr.; Kamphorst, S.H.; Gonçalves, G.M.B.; Santos, P.H.A.D.; Vivas, J.M.S.; Mafra, G.S.; Khan, S.; de Oliveira, F.T.; Schmitt, K.F.M.; et al. Evaluation of Popcorn Hybrids for Nitrogen Use Efficiency and Responsiveness. *Agronomy* 2020, 10, 485. [CrossRef]
- 22. Schwantes, I.A.; do Amaral, A.T., Jr.; Gerhardt, I.F.S.; Vivas, M.; Silva, F.H.D.L.E.; Kamphorst, S.H. Diallel analysis of resistance to Fusarium ear rot in Brazilian popcorn genotypes. *Trop. Plant Pathol.* **2017**, *42*, 70–75. [CrossRef]
- 23. Mafra, G.S.; do Amaral, A.T., Jr.; Vivas, M.; Santos, J.S.D.; Guimarães, A.G.; Pena, G.F. The combining ability of popcorn S7 lines for *Puccinia polysora* resistance purposes. *Bragantia* **2018**, *77*, 519–526. [CrossRef]
- Do Amaral, A.T., Jr.; do Poltronieri, T.P.S.; dos Santos, P.H.D.; Vivas, M.; Gerhardt, I.F.S.; Carvalho, B.M.; Freitas, C.S.; Silveira, S.F. Reaction of popcorn lines (S7) cultivated in distinct phosphorus levels to *Bipolaris maydis* infection. *Summa Phytopathol.* 2019, 45, 18–22. [CrossRef]
- Kurosawa, R.D.N.F.; do Amaral, A.T., Jr.; Vivas, J.M.S.; Vivas, M.; Kamphorst, S.H.; de Lima, V.J.; de Almeida, R.N. Selection of popcorn hybrids resistant to southern corn leaf blight grown in distinct N availability. *Eur. J. Plant Pathol.* 2020, 158, 485–493. [CrossRef]
- Kurosawa, R.D.N.F.; do Amaral, A.T., Jr.; do Vivas, M.; de Almeida, R.N.; Vivas, J.M.S.; de Lima, V.J.; da Silveira, S.F. Diallel analysis for resistance to northern leaf blight in popcorn under contrasting nitrogen availability. *Agron. J.* 2021, *113*, 1029–1038. [CrossRef]
- Calderón-Vázquez, C.L.; Sawers, R.J.; Herrera-Estrella, L. Phosphate Deprivation in Maize: Genetics and Genomics. *Plant Physiol.* 2011, 156, 1067–1077. [CrossRef] [PubMed]
- 28. Vencovsky, R.; Barriga, P. Genética Biométrica no Fitomelhoramento; Sociedade Brasileira de Genética: Ribeirao Preto, Brazil, 1992; p. 496.
- 29. Fritsche-Neto, R.; Miranda, G.V.; de Lima, R.O.; de Souza, L.V.; da Silva, J. Herança de caracteres associados à eficiência de utilização do fósforo em milho. *Pesq. Agropec. Bras.* 2010, 45, 465–471. [CrossRef]
- 30. Dofing, S.M.; D'Croz-Mason, N.; Thomas-Compton, M.A. Inheritance of Expansion Volume and Yield in Two Popcorn × Dent Corn Crosses. *Crop Sci.* **1991**, *31*, 715–718. [CrossRef]
- Pacheco, C.A.; Meirelles, W.F.; Magalhães, J.V.; Guimarães, L.J.M.; Silva, A.R.; Ferreira Mendes, F.; Schaffert, R.E. Inheritanceand Breeding strategies for phosphorus efficiency in tropical maize (*Zea mays L.*). *Maydica* 2010, 55, 1–15.
- 32. Larish, L.L.B.; Brewbaker, J.L. Diallel analyses of temperate and tropical popcorns. Maydica 1999, 44, 279–284.
- 33. Coan, M.M.D.; Barth, R.J.P.; Kuki, M.C.; do Amaral, A.T.D., Jr.; Figueiredo, A.S.T.; Scapim, C.A.; Warburton, M. Inheritance study for popping expansion in popcorn vs. flint corn genotypes. *Agron. J.* **2019**, *111*, 1–10. [CrossRef]
- 34. Scapim, C.A.; Carvalho, C.G.P.; Cruz, C.D. Uma proposta de classificação dos coeficientes de variação para a cultura do milho. *Pesq. Agropec. Bras.* **1995**, *30*, 683–686.
- 35. Dos Santos, A.; do Amaral, A.T.D., Jr.; Kurosawa, R.D.N.F.; Gerhardt, I.F.S.; Neto, R.F. GGE Biplot projection in discriminating the efficiency of popcorn lines to use nitrogen. *Ciência e Agrotecnologia* **2017**, *41*, 22–31. [CrossRef]
- Sprague, G.F.; Tatum, L.A. General vs. Specific combining ability in single crosses of corn. J. Am. Soc. Agron. 1942, 34, 923–932.
 [CrossRef]
- Inocente, G.; Garbuglio, D.D.; Ruas, P.M. Multilayer perceptron applied to genotypes classification in diallel studies. *Sci. Agricola* 2022, 79, e20200365. [CrossRef]
- 38. Cruz, C.D.; Vencovsky, R. Comparação de alguns métodos de análise dialélica. Rev. Bras. Genét. 1989, 12, 425–438.
- 39. Scapim, C.A.; Pacheco, C.A.P.; Tonet, A.; Braccini, A.D.L.E.; Pinto, R.J.B. Análise Dialélica e Heterose de Populações de Milho-Pipoca. *Bragantia* **2002**, *61*, 219–230. [CrossRef]
- Kamphorst, S.H.; de Lima, V.; do Amaral, A.T.D., Jr.; Schmitt, K.F.M.; Leite, J.T.; Carvalho, C.M.; Silva, R.R.M.; Xavier, K.B.; Ferreira, F.R.A.; Santos, P.H.A.D.; et al. Popcorn breeding for water-stress tolerance or for agronomic water-use efficiency? *Genet. Mol. Res.* 2018, *17*, 1–18. [CrossRef]
- Do Amaral, A.T.D., Jr.; dos Santos, A.; Gerhardt, I.F.S.; Kurosawa, R.N.F.; Moreira, N.F.; Pereira, M.G.; Gravina, G.D.A.; Silva, F.D.L. Proposal of a super trait for the optimum selection of popcorn progenies based on path analysis. *Genet. Mol. Res.* 2016, 15, 1–9. [CrossRef]

- Schmitt, K.F.M.; Lima, V.J.; do Amaral, A.T.D., Jr.; Santos, J.S.; Mafra, G.S.; Vivas, M.; Kamphorst, S.H.; Souza, Y.P.; Oliveira, F.T.; Ferreira, F.R.A.; et al. Combining ability of popcorn lines for resistance to the fungus *Puccinia polysora (Pucciniaceae)*. *Genet. Mol. Res.* 2019, *18*, 1–11. [CrossRef]
- Santos, T.D.O.; do Amaral, A.T.D., Jr.; Bispo, R.B.; de Lima, V.J.; Kamphorst, S.H.; Leite, J.T.; dos Santos Júnior, D.R.; Santos, P.H.A.D.; de Oliveira, U.A.; Schmitt, K.F.M.; et al. Phenotyping Latin American Open-Pollinated Varieties of Popcorn for Environments with Low Water Availability. *Plants* 2021, 10, 1211. [CrossRef]
- 44. Willier, G. Factors affecting the popping quality of popcorn. J. Agric. Res. 1927, 35, 615–624.
- 45. Hallauer, A.R. Specialty Corns, 2nd ed.; CRC Press: Boca Raton, FL, USA, 2001; p. 496.
- 46. Daros, M.; do Amaral, A.T.D., Jr.; Pereira, M.G.; Santos, F.S.; Gabriel, A.P.C.; Scapim, C.A.; Silvério, D.P.F., Jr. Recurrent selection in inbred popcorn families. *Sci. Agricola* 2004, *61*, 609–614. [CrossRef]
- Rangel, R.M.; do Amaral, A.T.D., Jr.; Gonçalves, L.S.A.; Freitas, S.P., Jr. Análise biométrica de ganhos por seleção em população de milho-pipoca de quinto ciclo de seleção recorrente. *Rev. Ciência Agronômica* 2011, 42, 473–481. [CrossRef]
- Zinsly, J.R.; Machado, J.A. Milho-pipoca. In Melhoramento e Produção do Milho, 2nd ed.; Paterniani, E., Viégas, G.P., Eds.; Fundação Cargill: Campinas, Brazil, 1987; pp. 413–421.
- De Andrade, R.A.; Cruz, C.D.; Scapim, C.A.; Silverio, L.; Pinto, R.J.B.; Tonet, A. Análise dialélica da capacidade combinatória de variedades de milho-pipoca. Acta Scientiarum. Agron. 2008, 24, 1197–1204. [CrossRef]
- Gerhardt, I.F.S.; do Amaral, A.T.D., Jr.; Guimarães, L.J.M.; Schwantes, I.A.; Santos, A.; Kamphorst, S.H.; de Lima, V.J.; Poblete, F.M.; Myers, G.O. Intraspecific variability of popcorn S7 lines for phosphorus efficiency in the soil. *Genet. Mol. Res.* 2017, 16, gmr16039763. [CrossRef] [PubMed]
- 51. Do Amaral, A.T.D., Jr.; Goncalves, L.S.A.; Freitas, S.D.P., Jr.; Candido, L.S.; Vittorazzi, C.; Pena, G.F.; Ribeiro, R.M.; Silva, T.R.D.C.; Pereira, M.G.; Scapim, C.A.; et al. UENF 14: A new popcorn cultivar. *Crop Breed. Appl. Biotechnol.* **2013**, *13*, 218–220. [CrossRef]
- 52. Ribeiro, A.C.; Guimarães, P.T.G.; Alvarez, V.H.A. *Recomendações Para o Uso de Corretivos e Fertilizantes em Minas Gerais:* 5° *Aproximação*; Comissão de Fertilidade do Solo do Estado de Minas Gerais: Viçosa, Brazil, 1999; p. 195.
- Vitorazzi, C.; do Amaral, A.T.D., Jr.; Candido, L.S.; Freitas, I.L.J.; Silva, T.R.C. Arranjo populacional para a variedade UENF-14 de milho-pipoca. *Rev. Bras. Milho Sorgo* 2017, 16, 401–413. [CrossRef]
- Ribeiro, R.M.; do Amaral, A.T.D., Jr.; Pena, G.F.; Vivas, M.; Kurosawa, R.F.N.; Goncalves, L.S.A. Effect of recurrent selection on the variability of the UENF-14 popcorn population. *Crop Breed. Appl. Biotechnol.* 2016, 16, 123–131. [CrossRef]
- Guimarães, A.G.; do Amaral, A.T.D., Jr.; Pena, G.F.; Filho, J.E.A.; Pereira, M.G.; Santos, P.H.A.D. Genetic gains in the popcorn population UENF-14: Developing the ninth generation of intrapopulation recurrent selection. *Rev. Caatinga* 2019, 32, 625–633. [CrossRef]
- 56. Griffing, B. Concept of general and specific Combining ability in relation to diallel crossing systems. *Aust. J. Biol. Sci.* **1956**, *9*, 463–493. [CrossRef]
- 57. Cruz, C.D. GENES—A software package for analysis in experimental statistics and quantitative genetics. *Acta Sci. Agron.* **2013**, 35, 271–276. [CrossRef]