



Article

Exploring the Spatial Distribution Characteristics of Emotions of Weibo Users in Wuhan Waterfront Based on Gender Differences Using Social Media Texts

Yue Ma, Changlong Ling and Jing Wu *

School of Urban Design, Wuhan University, Wuhan 430072, China; 2017301530085@whu.edu.cn (Y.M.); 2016301530065@whu.edu.cn (C.L.)

* Correspondence: jing.wu@whu.edu.cn; Tel.: +17771876667

Received: 22 May 2020; Accepted: 15 July 2020; Published: 22 July 2020



Abstract: The benefits of the natural environment in urban space have been explored in numerous studies. However, only a few statistics and studies have been conducted on the correlation between emotion and urban waterfront space, especially considering gender differences. Taking Wuhan city as an example, this study puts forward a new approach and perspective. Text emotion analysis is combined with the spatial analysis technique based on big data of social media. Based on the emotions of the public of different genders in urban space, suggestions are provided for urban planning and development from the perspective of POI (Point of Interest). The main steps are: (1) Analyzing the emotional score of Weibo texts published by citizens in the waterfront area of 21 lakes in Wuhan City; (2) exploring the public emotion characteristics of different genders in the urban waterfront; (3) classifying the waterfront according to the emotional response (score) of the public of different genders; (4) exploring the relationship between different POI types and waterfront types and proposing planning suggestions. The results of this study provide evidence for gender differences and spatial distribution of public emotions in the Wuhan waterfront area. It can help decision-makers to judge the prior protection and development direction of waterfront space, thus demonstrating the feasibility of this approach.

Keywords: waterfronts; gender differences; emotions; social media; big data

1. Introduction

Waterfront refers to the land or buildings adjacent to rivers, lakes, and oceans in a city, specifically the part of the town adjacent to the water body [1]. Waterfront is defined as an area of water interaction between urban development and the needs of the city and its residents, and is considered an essential part of the urban public space system [2,3]. The open waterfront space between the land and the water can enhance the accessibility and intimacy between people and nature [4]. A waterfront functions similarly to a park, but it has unique charm [4]. In the modern development of Chinese towns, the rapid development of cities caused the destruction of various waterfront areas [5,6]. Subsequent waterfront development often causes social, economic, and environmental problems [7–11]. Thus, since the 1980s, waterfront areas have become the focus of intensified planning intervention and urban renewal [3]. Urban waterfront is currently one of the most sensitive areas in urban ecological environment and lifestyle [12]. In recent years, researchers have come to realize the need to protect green sanctuaries because of numerous unhealthy living conditions in cities [13–20].

Emotion is a complex multidimensional feature, which reflects people's personality and behavioral characteristics [21]. People use various forms of communication to convey their emotions to others [21]. Most of the early studies have collected data through social surveys, which have a limited sample

size and long research timeline [22,23]. However, given the development of science and technology, people began to share their opinions and observations, including their emotions, through different types of social media [24,25]. Social media data samples are rich and timely, and they can also be used to track users' movements [26,27]. Attempts to apply new technologies to make the thinking and practice of urban planning more scientific have been going on since the last century [28–31]. Recent studies have also explored the feasibility of using social media data to study health issues, revealing the value of social networks in mental health research [32–34]. Given the advancement of technology and social networks, social media can provide more diverse data (e.g., text, images, audio, and video). Text is still the most common form of communication in social networks [21]. Scholars have conducted detailed studies on the sentiment analysis in various forms of text, including the evolution of emotions, models, and detection methods [35–39]. Different methods have also been proposed and applied in detailed investigations [40–43]. They proposed new perspectives to dig out rich information about psychology, emotion and perception, which is mostly based on computer analysis technology including deep learning, natural language processing and artificial intelligence assisted analysis.

The important influence of urban space on human cognition has been explored in the field of urban planning [44–48]. Simultaneously, the interaction between cognition and emotion has become an important topic in the fields of biology and medicine [49–54]. Considerable research on urban public space and users' emotional health is focused on parks and green areas, whereas only few studies have explored the relation between waterfront and human emotions [55–58]. Waterfront in a city plays an important role in public health. Specifically, waterfronts provide physical training opportunities that support and promote public health through communication opportunities for interaction, can improve mood and reduce an individual's stress level and anxiety, and have a positive effect on mental health [59–62]. Urban space can affect citizens' emotions, so it is very necessary to consider citizens' emotional factors in urban planning and design as feedback [63]. The design of cities requires cognition—mental processes that include planning, decision-making, problem-solving and learning. There is substantial experimental evidence that all of these processes have a large emotional component [64–66].

At the same time, studies have shown that there are gender differences in human emotions. Specifically, women are more likely to be affected by mood disorders [67–69]. Moreover, stronger emotion-specific physiological responses have been observed with women when processing different emotions [70,71]. By contrast, men have been observed to have better cognitive control over negative emotions [72], and they are also likely to use cognitive control strategies to combat negative effects [73]. Based on the above two points, it is valuable to analyze the gender difference of users' emotions in urban public spaces such as waterfronts.

Emotional information of how people perceive their surroundings in the city can build a vital base for innovative urban planning. Taking Wuhan as an example, this paper provides a human-centered approach that combines textual emotion analysis with spatial analysis techniques based on based on big data of social media. This paper pays attention to gender differences and the public sentiment towards urban waterfront space, and provides suggestions for urban waterfront planning and development from the perspective of POI (Point of Interest). In GIS and internet electronic map, a POI can be a house, a shop, a post box, a bus stop, etc. The methodology used in our approach comprises four steps: (1) Using an expanded dictionary of emotions to analyze the emotional score of Weibo texts published by citizens in waterfront areas of 21 lakes in Wuhan City; (2) exploring the public emotion characteristics of different genders in the urban waterfront; (3) classifying the waterfront according to the emotional response (score) of the public of different genders; (4) exploring the relationship between different POI types and waterfront types based on linear regression and geographical weighted regression. In contrast to previous approaches, which have relied on methods from a single discipline like GIScience, computational linguistics (CL), sociology, or computer science (CS), we propose a trans-disciplinary method. This paper is structured as follows: After this introduction, the second part describes the basic natural and social background of the study area, the data content, and preprocessing

process used in this study. The third part introduces the method of scoring the sentiment of Weibo texts in this study and the geographic weighted regression (GWR) and multiple linear regression methods used in the subsequent analyses. Results, discussions, and conclusion are presented in the next three sections.

2. Materials

2.1. Study Area

Wuhan (113°41′–115°05′ E, 29°58′–31°22′ N) is the central city of Central China (Figure 1), the largest city in the middle reaches of the Yangtze River and the most populous city in Central China [74]. The total land area of Wuhan is 8,589.15 km², with a permanent population of 59.17 million in 2018 [75]. Wuhan is traversed by the world's third largest river, the Yangtze River, and its largest tributary, the Han River, and is geographically divided into three towns: Wuchang, Hankou, and Hanyang [76]. The rivers in the city are intertwined, and the water area accounts for a quarter of the city's total area [77]. According to the "Wuhan City Lake Protection Regulations" issued by the Wuhan Municipal Water Affairs Bureau, Wuhan City has a total of 166 lakes. Among them, Tangxun Lake with an area of 47.6 km² is currently the largest urban lake in China [78].

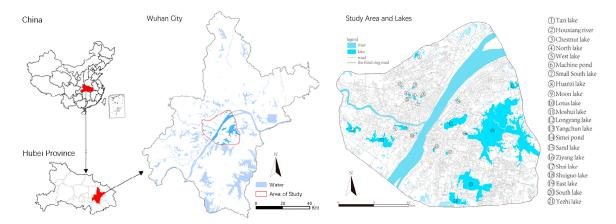


Figure 1. Location of Wuhan city and the study area lakes.

Wuhan has three ring roads, and the Third Ring Road is basically the boundary between the city and the suburbs [79]. The Third Ring Road has a total length of 91 km and surrounds the entire downtown area. The urban development within the Third Ring Road has brought a relatively high degree of maturity and the rapid development in the economic, cultural, and other fields. Similarly, the geographic location of Weibo data is mainly distributed within the Third Ring Road. Therefore, the study area in this study is a buffer zone of 21 major lakes in the Third Ring Road (Figure 1).

2.2. Data Sources and Preprocessing

The social media dataset used in this study is obtained from Sina Weibo. Sina Weibo is a platform for the sharing, dissemination, and access of information based on user relationships, launched by Sina.com. This online platform accounts for 57% of the total number of Chinese Weibo (including Tencent weibo, Netease weibo, Sohu weibo, etc.) users and 87% of the total number of Chinese Weibo activities, making it one of the most visited websites in Mainland China [1]. The rest of the references to Weibo in this paper are to Sina Weibo. Users can publish information through web pages, pages, external programs, and mobile phone text messages or MMS to achieve instant sharing. The Weibo dataset used in this study includes the text content posted by the user, the geographic location (i.e., longitude and latitude) of the user at the time of publishing, the time of publication, and the gender of the user. For space reasons, the following figure shows some of the raw data

(Figure 2). The data has covered the Wuhan area from 1 January to 31 December of 2018 and contains 997,832 texts, including 343,973 texts from male users and 653,859 texts from female users.

Text	■ Latitude	longitude -	Time	■ Gender
In educating children, parents should not only take unilateral responsibility, but	30.007839	113.864571	Thu Jan 04 08:03:57 +0800 2018	f
The oranges are gone.	30.72418	114.124107	Mon Jan 01 10:10:09 +0800 2018	m
After many years, I experienced the feeling of Spring Festival transportation at the	31.0210	113.7383	Mon Jan 01 16:01:12 +0800 2018	m
I love everything that is incomplete\Time in amber,pale fire\I've been halfway	30.69691678	113.9168479	Mon Jan 01 17:31:51 +0800 2018	f
2018	30.74845	114.118111	Mon Jan 01 13:06:47 +0800 2018	f
Hello! 2018	30.646202	113.827179	Mon Jan 01 20:45:48 +0800 2018	f
My mother won't let me feed the stray cats. They know but they don't care.	30.64652	113.827316	Mon Jan 01 22:52:26 +0800 2018	m
By accident, we drove into Jingde Temple through the back door.	30.75441	114.141052	Mon Jan 01 19:13:16 +0800 2018	m
[Love you] [Love you]	30.31838	114.047287	Tue Jan 02 19:03:58 +0800 2018	m
The world won't care about your self-esteem. The world will only care about your	31.24448	113.988678	Thu Jan 11 22:17:56 +0800 2018	m

Note: 1. The information contained in the data is content that users voluntarily fill out or publish on Sina Weibo and make available to all other users

- The data obtained by us are only used in this study and strictly protected during the study, without privacy disclosure to other individuals and organizations.
 - 3. Participants with views on data acquisition and analysis in this study may contact the authors for processing.

Figure 2. Part of the original data display.

The POI data was obtained in 2018 through Python programming calls to the Open API (Application Programming Interface) from the online mapping service Amap (http://lbs.amap.com/) with a total of 250,000 pieces. An API is a set of routines that make an application accessible based on some piece of software or hardware. Due to the limitation of data on Sina.com, the position coordinates of text data are either incomplete or beyond the boundary of Wuhan, and thus need to be cleaned and preprocessed. After processing, the complete and effective Weibo text data within the Third Ring Road is selected and distinguished according to gender attributes, with a total of 651,177 papers. According to the previous research results on the waterfront buffer zone in Wuhan City [80], the area of the 21 main lakes along the third ring road extending 1000 m outward is selected as the waterfront area in this study. All references to "buffer" in this study refer to this range. The buffer has a total of 266,294 Weibo text data, which include 87,861 males and 178,433 females. These data are visualized using ArcGIS 10.5 (Figure 3). Simultaneously, the same method is used to intercept the POI data in the buffer. After cleaning and finishing, 90,000 POI data are obtained. According to their attributes, these POI data are divided into five categories: shopping, leisure, infrastructure, culture, and restaurant.

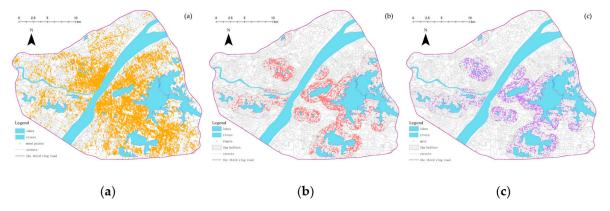


Figure 3. Visualization results of Weibo points. (a) the display of all data in the Wuhan Third ring Road, (b) Display of female data in the lake buffer zone in the Third Ring Road, (c) Display of male data in the lake buffer zone in the Third Ring Road.

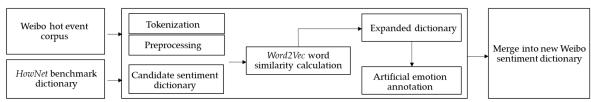
3. Methods

3.1. Sentiment Analysis of Weibo Text

3.1.1. Extended Weibo Text Emotion Dictionary

Different from ordinary spoken, written, and natural languages, Weibo texts contain considerable online vocabulary and network symbols, such as hyperlinks, popular words, multiple symbols, spaces, hashtags, and mentions of other users. These words increase the difficulty of Weibo sentiment analysis, and the existing common dictionaries are still lacking in these aspects.

In terms of Chinese sentiment dictionary resources, *HowNet* is a relatively comprehensive knowledge base in China. Given the help of *HowNet*, scholars have tried to build emotional dictionaries in specific fields. In the sentiment analysis task, the sentiment information expressed by sentiment words is extremely important for accurately determining the sentiment polarity of a sentence. To make full use of the sentiment information of a sentence, this study calculates the sentiment score according to the frequency of sentiment words in documents of different polarities using a more suitable and targeted dictionary. First, based on *HowNet* Dictionary [81], social emotion categories are determined based on existing social emotion-related literature and analysis goals. Moreover, existing emotional dictionaries are integrated, typical Weibo emotion words are supplemented, and a small-scale benchmark emotion dictionary is established. Second, the deep learning tool *Word2Vec* is used to analyze the corpus of social hot events and comments on the Weibo platform and expand the benchmark dictionary in an incremental manner. The construction process is shown in Figure 4.



Note: HowNet is an existing dictionary developed by CNKI; Word2Vec is a deep learning tool that can analyze text corpora.

Figure 4. Flow chart of the incremental expansion of the reference dictionary.

Point-to-point mutual information (PMI) is a common information measurement method. PMI is mainly used to calculate the semantic similarity among words [82]. The main principle is to count the probability of two words appearing in the text simultaneously. The higher the probability is, the higher the correlation. The PMI calculation method is as follows:

$$PMI(word1, word2) = log_2 \frac{N \times df(word1\&word2)}{df(word1) \times df(word2)}$$
(1)

where N represents the total number of documents in the corpus, df(word1), df(word2) is the frequency of documents where word1 and word2 appear in the corpus, and df(word1&word2) refers to word1 and word2 in the corpus where the frequency of the documents appear.

The PMI method is introduced into SO to capture sentiment words. The basic idea of the SO-PMI algorithm based on mutual information among points is explained as follows. First, sets of commendatory and derogatory words are selected as reference words, assuming that *Pwords* and *Nwords* are used to represent these two sets of words. These emotional words must be extremely evident and highly representative in the field. If the mutual information between the points of word1 and *Pwords* is subtracted from the mutual information between points of word1 and *Pwords*, a difference

will be obtained, and the emotional tendency of word1 can be judged according to such difference. The calculation method of SO-PMI is as follows:

$$SOPMI(word1) = \sum_{Pword \in Pwords} PMI(word1, Pword) \\ - \sum_{Nword \in Nwords} PMI(word1, Nword).$$
 (2)

Generally, 0 is used as the neutral sentiment word of the SO-PMI algorithm. The positive and negative values are set as positive and negative words, respectively.

Given the existence of a large number of network terms in Weibo, this study conducts artificial emotion annotations on the commonly used words, emotion symbols, and emoticons in these network terms. Moreover, this study merges the marked emotion words with the *HowNet* emotion dictionary, which lead to 4968 emotional words.

3.1.2. Scoring of Sentiment Words in Weibo Texts

To eliminate errors and improve the efficiency of word segmentation, filtering the text is necessary. Regular expression operations in Python ("re" module) remove these types of interference information. The short script of Python 3.5 is utilized to clean and preprocess the Weibo text, and the corresponding word segmentation tool is applied to intercept the words.

Based on the extended microblog sentiment dictionary obtained through the above method, the specific sentiment value is calculated on the collected microblog text. First, text preprocessing is performed on a single microblog. A punctuation mark is used as a segmentation mark to divide the single microblog into n sentences, and the emotion words in each sentence are extracted. The processing in the following two steps is based on clauses. The second step refers to the search for sentiment words in the sentiment vocabulary list. Based on each sentiment word, degree adverbs and negative words are searched in turn, and the corresponding score calculation is conducted. Second, the total score of each sentiment word in the clause is calculated. The third step is where the sentences are being judged as to whether they are exclamatory sentences, rhetorical sentences, or sentences with emoji. If one of the above conditions are identified, the clause adds or subtracts the corresponding weight based on the original score. Finally, the scores of all clauses of the microblog are accumulated to obtain the final score of the microblog. The flow chart can be expressed as Figure 5.

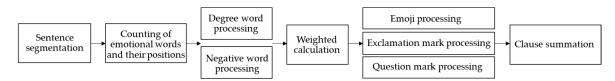


Figure 5. Flow chart of Weibo text scoring.

A Weibo text (i.e., plain text) can be divided into three categories according to its elements: text, punctuation, and emoji. Text is the core of sentiment analysis. Emotional text can be divided into adjectives, adverbs, negative words, and interrogative words. Different vocabularies have distinct emotional tendencies [83]. The specific weight is determined as shown in Table 1.

For the use of punctuation marks, this study mainly records the use of exclamation marks and greetings. The exclamation mark "!" is also known as the sentiment sign, which is mainly used at the end of exclamatory sentences to express strong feelings. Exclamatory sentences in the Weibo messages are mostly the enhancement of the emotion expressed by the users, and the degree of their emotional tendency has undergone change. Exclamatory sentences are usually attached to the emotional polarity of the sentiment sentence in which it can belong, and it can be a deeper degree of positive or negative emotions. Most of the rhetorical questions in Weibo messages have a strong emotional color and are expressing negative emotions, mostly for questions about an event, product, a person, or an organization. The tone used in these expressions is relatively strong. Therefore, when the Weibo

message does not contain the presence of emotional words, the emotional tendency can be obtained by judging whether the interrogative sentence is a rhetorical sentence.

Ite	Item		Examples
Negativ	Negative Words		No, not, none, nobody, little, few
	Extreme	2	Extremely, most, very much, probably, absolutely,
Adverbs	High	1.75	Pretty, very, particularly, quite, really, too,
Adverbs	Medium	1.5	More, seemingly, still, further, full,
	Low	0.5	Moderately, slightly, a bit, somewhat, just,
	Very pos.	2	(Haha), (loving), (yeah), (awesome), (applaud),
Emoji	Positive	1	(Red envelope), (money), (shake hands), (kiss),
Ellioji	Negative	-1	(Sleepy), (hen), (grievance), (fist), (sweat), (sweat),
	Very neg.	-2	(Crazy), (anger), (sad), (disappointed), (despise),
Rhetorica	Rhetorical question		Why??, don't??, so that??, even if??,

Table 1. Emotional text weights.

This study sets the weight of exclamatory sentences containing emotional words to enhance the relationship. To some extent, emotional words are the sign of exclamatory sentences. Simple processing can be performed by setting the weight of "!" to 2. When specifically dealing with exclamatory sentences, read first the feature word w in the string 1S after text preprocessing, and then determine whether w is "!". If w is not "!", then the next feature word 1w of the feature word w must be read. If w is "!", then the nearest sentiment word is searched forward. If the sentiment word exists, its weight is multiplied by the weight of "!". If no sentiment words exist, directly continue the subsequent processing. The processing of rhetorical questions is the same as that of exclamatory sentences. The existence of rhetorical questions is marked by "?". First, find "?", and then according to "?"find whether rhetorical marker words exist. The existence of rhetorical marker words proves the existence of a rhetorical question. Then, read the weight of "?". Otherwise directly continue the subsequent processing. In this study, the weight of "?" is set to -2, specifically when a rhetorical question exists, the weight is directly -2.

3.1.3. Weibo Text Sentiment Weighting Calculation

Some Weibo messages have emotion words and emojis, and they may also contain various modifiers or even mood sentences. Therefore, to simplify the calculation and shorten the time overhead, emoticons can be incorporated into the Weibo sentiment dictionary according to their sentiment polarity. After preprocessing the text of the microblog text, the feature items of different polar categories are identified first through the constructed microblog emotional, negative word, degree adverb, and rhetorical question mark vocabularies for corresponding processing. The total weight value of each feature item in Weibo is calculated to obtain the sentiment tendency value of the entire message, and then judge its sentiment tendency.

Given that each obtained Weibo message is a short text message no longer than 140 words, so each sentence of the microblog message D_j is divided into n sentences: S_1, S_2, \ldots, S_n using sentence units as punctuation marks. Then extract the sentiment word w_i in each sentence. If the adverb of degree w_a or negative word w_b modifies the sentiment word w_i or the sentence is an exclamatory sentence containing sentiment words, the algorithm is:

$$M_{w_i} = R_{w_a} (or R_{w_b}) \times S_{w_i}$$
(3)

where R_{w_a} represents the weight of the degree adverb or exclamation mark, R_{w_b} represents the weight of the negative word, and S_{w_i} represents the weight of the emotion word w_i in the text.

In each Weibo text, sentence S_i contains k sentiment words w_1, w_2, \ldots, w_k , and the overall sentiment value is:

$$Value(D_j) = \sum_{i=1}^{n} \sum_{i=1}^{k} M_{w_i}$$

$$\tag{4}$$

Consistent with the sentiment dictionary, 0 is set as the central sentiment value as follows:

$$Value(D_j) \begin{cases} > 0; \ positive \ mood \\ = 0; \ neutral \ mood \\ < 0; \ nagetive \ mood \end{cases}$$
 (5)

Given that the adjustable parameter is set, the user's emotional tendency score is mapped to the (-6, 6) interval to facilitate the calculation as follows:

$$Score(D_j) = \frac{\mu \times 12 \times Value(D_j)}{Value(D_j)_{max} - Value(D_j)_{min}}$$
(6)

where $Score(D_j)$ represents the sentiment score of the user's microblog text; and μ is an adjustable parameter, which can adjust the importance of the sentiment score of different polarities.

3.2. GWR

By considering their spatial correlation and difference in specific values and more accurately characterizing their relationship with spatial differentiation, GWR methods are introduced to measure the correlation across different levels of emotional values.

Fortheringham et al. have proposed the GWR Model based on the summary of local regression analysis and variable parameter research, drawing on the idea of local smoothing [84].

Similar to general regression analysis, GWR defines a research area. Using different spatial positions of each element is important to calculate the attenuation function, which is a continuous function. Given this attenuation function, when the spatial position of each element and the value of the element are introduced into this function, a weight value can be obtained. This value can be integrated into the regression equation. In space, the GWR model is expressed as follows:

$$y_i = \beta_0 + \sum_{k=1}^p \beta_k(u_i, v_i) x_{ik} + \varepsilon_i \ i = 1, 2, \dots, n,$$
 (7)

where β_0 is a constant term, (u_i, v_i) is the sampling point i coordinate, and $\beta_k(u_i, v_i)$ is the characteristic elastic coefficient at the sampling point i. For any point (u_i, v_i) in the study area, the estimation uses weighted least squares. This study uses the most commonly used Gauss function as the estimation weight function and the cross determination method to the bandwidth between the weight and the distance.

3.3. Multiple Linear Regression

In the classical regression model, ordinary least squares (OLS) are often used to perform best-fit analysis and prediction on known data to establish the quantitative relationship of multiple factors. The general form of the multiple linear regression model is as follows:

$$\overline{y} = \sum w_i x_i + b, \tag{8}$$

where x_i (i = 1, 2, ..., d) is the dependent variable, w_i (i = 1, 2, ..., k) is the partial regression coefficient, and b is the intercept.

When multiple linear regression equations or regression coefficients are established, they can be interpreted as "the dependent variable affected differently by different independent variables" or "the component of the dependent variable on different independent variables and constants." In this way, the differences in the distribution of men's and women's emotions in the lakeside districts can be verified.

We provide a relatively new perspective to conduct research in urban-environmental emotional feedback. To dig out the mood characteristics, the Weibo texts are scored by a newly-proposed method, which needs a new mood word dictionary and scoring standards. Then, with some statistical methods, the quantity distribution and spatial distribution can be visualized to grab their characteristics. After that, the OLS method and GWR method are simultaneously adopted to verify the gender differences with POIs added. The flow chart is shown in Figure 6.

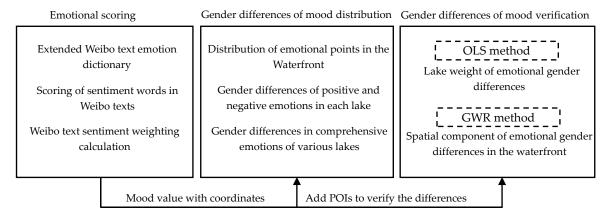


Figure 6. Flow chart of method application.

4. Results

4.1. Distribution of Emotional Points in the Waterfront

4.1.1. Score Distribution of Emotional Points

To investigate the distribution characteristics of emotions in the waterfront, this study has scored the preprocessed Weibo texts. Each piece of text is presented as a point on the map according to its geographic coordinates, and it is scored according to the sentiment of the text content. In this way, each point has a sentiment score, which is called an emotional point in this study. A positive emotion score indicates that the emotion of the text content is positive. The larger the score is, the more positive the emotion. A negative emotion score indicates that the text content is negative. The greater the absolute value of the score is, the more negative the emotion. The scores of emotional points in the buffer zone are counted (Table 2). The statistical results show that the sentiment points of men and women in the buffer zone are distributed between -3 and 4. The data is normally distributed. Both genders have more positive emotional points than negative emotional points, and the number of emotional points in the range of 0–1 is the largest.

	table 2. values of mood points.										
Value	-3~-2	-2~-1	-1~0	0	0~1	1~2	2~3	3~4	Sum		
Male	4	57	13,246	1645	55,337	16,852	718	2	87,861		
Female	4	257	29,049	1938	110,900	34,528	1755	2	178,434		
Sum	8	314	42,295	3583	166,237	51,380	2473	4	_		

Table 2. Values of mood points

The relative deviation is also used to calculate the gender difference in the distribution of sentiment points in different score segments (Table 3). Given that the number of microblog texts published by

men in the source data is lower than that of women, the ratio of the number of female emotional points to the number of male emotional points in each score segment is greater than or equal to one. Except for the score bands with the smallest amount of data from -3 to -2, the gender differences in the remaining score bands are all greater than 0.3. The ratio of female emotional points is compared with male emotional points. Likewise, the ratio of the total number of female emotions is compared with the total number of male emotional points (average) in each score segment (Figure 7). Figure 7 shows that the ratio of female to male emotions in the range of -2.8 to -1 and 2.2 to 3.2 is significantly different from the average. It indicates that compared with other levels of emotions, the gender differences in the slight positive emotions displayed by users in the waterfront area through Weibo texts are relatively subtle.

Mood Value	Mood Value Female			ale	Female/m	Female/male 2.8		
-3~-2.5	3~-2.5 1 50%		1	50%	1	0		
-2.5~-2	3	50%	3	50%	1	0		
$-2 \sim -1.5$	13	244 81.88%	3	18.75%	4.33	0.63		
-1.5~-1	244		54	18.12%	4.52	0.64		
$-1 \sim -0.5$	4248		1576	27.06%	2.70	0.46		
-0.5~0	24,801	68%	11,670	32%	2.13	0.36		
0-0.5	58,132	66.91%	28,754	33.09%	2.02	0.34		
0.5-1	53,046	66.45%	26,780	33.55%	1.98	0.33		
1-1.5	27,446	66.36%	13,916	33.64%	1.97	0.33		
1.5-2	8634	66.82%	4287	33.18%	2.01	0.34		
2-2.5	1807	69.74%	784	30.26%	2.30	0.39		
2.5-3	57	66.28%	29	33.72%	1.97	0.33		

Table 3. Proportion of the distribution of sentiment points in different scores.

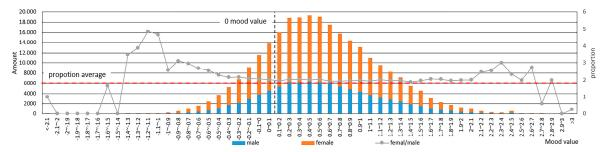


Figure 7. Emotional point ratios of women and men in different scores.

4.1.2. Spatial Distribution of Emotional Points

Using the geographic coordinate information of emotional points, their spatial distribution is further explored. As shown in the spatial distribution map of emotional points of both genders, no big difference is observed in the overall distribution of emotional points of men and women. More distributions exist in the buffer zone of western lakes in Hankou and Wuchang, and relatively less in other regions.

Hot spot analysis is also conducted on emotional points with score values and geographic coordinates (Figure 8). According to the scores of each emotional point and its surrounding emotional points, a statistically significant Z score is calculated. The higher the positive Z score is, the closer the clustering of high values (hot spots). By contrast, the lower the negative Z score is, the closer the clustering of low values (cold spots). The calculation results show that there are differences in the distribution of hot clusters of male and female emotions. Women's positive emotional hot spots are also clustered around the lake in the south of Wuchang. Women's negative emotional hot spots are clustered in the buffer zone of Hankou and Southern Wuchang. Men's emotional hot spots, however, were not clustered in these areas.

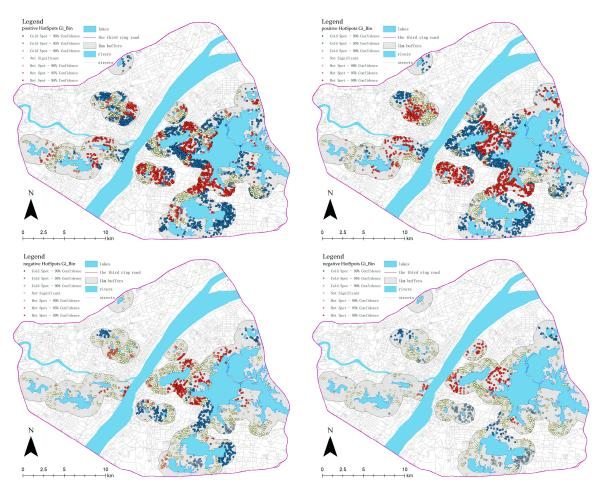


Figure 8. Analysis of hot spots of positive and negative emotions of different genders.

4.2. Gender Differences of Positive and Negative Emotions in Each Lake

Given the further development of this study, the positive and negative values of emotion points of different genders are separately calculated to obtain the average score and produce the absolute value, which is also called the lakes positive/negative emotion scores. The calculation results are sorted statistically. The results show that differences are observed in the positive and negative emotional scores of different genders in each lake.

The rankings of each lake's emotion score among users regardless of gender are compared with one another (Table 4). The ranking of positive sentiment scores shows that there were significant differences in the ranking of the lakes by gender. In the buffer zones of Fruit Lake, Longyang Lake, North Lake, West Lake, and Machine Pond, a significant difference exists in the degree of positive emotions expressed by men and women through microblog texts. In the buffer zone of Small South Lake and Machine Pond, a clear difference exists between the degree of negative emotions expressed by men and women through microblog texts. Around other lakes, the intensity of positive and negative emotions expressed by men and women through Weibo texts is similar.

Lakes	Female Positive Rank	Male Positive Rank	Lakes	Female Negative Rank	Male Negative Rank
Fruit Lake	1	17	Shai Lake	1	5
Sand Lake	2	1	Houxiang River	2	2
Ziyang Lake	3	2	Yangchun Lake	3	3
Shai Lake	4	3	South Lake	4	4
Longyang Lake	5	14	Moshui Lake	5	8
Moon Lake	6	5	Yezhi Lake	6	6
Moshui Lake	7	7	Ziyang Lake	7	13
East Lake	8	10	East Lake	8	10
Huanzi Lake	9	9	Fruit Lake	9	11
Simei Pond	10	15	Huanzi Lake	10	7
North Lake	11	4	Small South Lake	11	1
Yangchun Lake	12	11	Chestnut Lake	12	17
Chestnut Lake	13	13	Sand Lake	13	12
West Lake	14	6	Tazi Lake	14	19
Machine Pond	15	8	North Lake	15	14
Small South Lake	16	12	Simei Pond	16	21
Lotus Lake	17	16	Moon Lake	17	15
South Lake	18	18	Lotus Lake	18	20
Yezhi Lake	19	19	West Lake	19	16
Houxiang River	20	20	Machine Pond	20	9
Tazi Lake	21	21	Longyang Lake	21	18

Table 4. Emotional score ranking of each lake.

4.3. Gender Differences in Comprehensive Emotions of Various Lakes

As the research scale further advances to the microcosm, the positive and negative emotion scores of both genders in each lake is normalized, and a comparative analysis is conducted to obtain the comprehensive emotional state of each lake (Figure 9). Among users, regardless of gender, some lakes have large differences in positive and negative emotion scores, and the positive or negative emotion scores are much higher than the other emotions. The sentiment expressed by the corresponding microblog users in the lake buffer through the text is obviously biased toward positive or negative. The difference between the positive and negative sentiment scores of some lakes is small, indicating that the emotions expressed by the microblog users in the lake buffer are contradictory, or that the positive and negative emotions are balanced.

There are different ways of categorizing emotions, the most basic of which is based on its bipolarity into positive and negative emotions. Further, some existing classifications such as Max Entropy [85] and SVMs [86] can prove that distinguishing between neutral classes can help improve the overall accuracy of the classification algorithm. Based on this, the difference between the positive and negative emotions of each lake under both genders is compared with the average of the difference, and the lakes were divided into three categories. The lakes with a difference between positive and negative sentiment scores higher than the mean and positive sentiment scores higher than negative sentiment scores are called PLs (Positive Lakes). By contrast, the lakes with negative sentiment scores higher than positive sentiment scores are called as NLs (Negative Lakes). Lakes with a regional mean of positive and negative sentiment score differences are called BLs (Balanced Lakes).

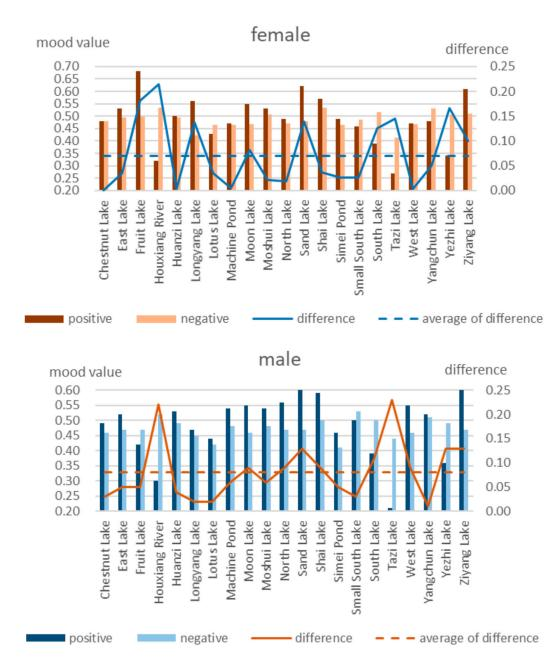


Figure 9. Comparative analysis of positive and negative emotions.

According to statistics, five out of 21 lakes have different attributes between male and female users (Table 5). In other words, in terms of comprehensive emotions, lakes with gender differences account for 23.8%. In these 21 lakes, no positive and negative attributes of the same lake have been observed under both genders. Within the scope of this research, a gender difference exists in the emotions expressed by users in the waterfront area through microblog texts, but no complete opposition of comprehensive emotions is observed. The lakes with negative attributes in male and female users are completely the same. In the waterfront area, the negative emotions expressed by users through microblog texts are smaller than the gender difference between positive and balanced emotions.

Lakes	Female Attribute	Male Attribute	Whether the Attribute Is the Same
Chestnut Lake	BL	BL	Y
East Lake	BL	BL	Y
Fruit Lake	PL	BL	N
Houxiang River	NL	NL	Y
Huanzi Lake	BL	BL	Y
Longyang Lake	PL	BL	N
Lotus Lake	BL	BL	Y
Machine Pond	BL	BL	Y
Moon Lake	PL	PL	Y
Moshui Lake	BL	BL	Y
North Lake	BL	PL	N
Sand Lake	PL	PL	Y
Shai Lake	BL	PL	N
Simei Pond	BL	BL	Y
Small South Lake	BL	BL	Y
South Lake	NL	NL	Y
Tazi Lake	NL	NL	Y
West Lake	BL	PL	N
Yangchun Lake	BL	BL	Y
Yezhi Lake	NL	NL	Y
Ziyang Lake	PL	PL	Y

Table 5. Emotional attributes of different lakes under different genders.

4.4. Verification of the Differences in the Performances of Men and Women's Emotions in the Waterfront through POIs

4.4.1. Method Comparison

The OLS method and GWR method were constructed by combining the Weibo text mood values as dependent variables and using the five kinds of POIs as explanatory variables, to describe the difference between men's and women's emotions with POI changes.

The entire comparison structure is that the OLS method is used to illustrate the gender differences from 21 lakes and their lakeside areas while the GWR method is from the maximum 71 official statistical units to eliminate errors in overlapping areas. Or rather, in this research, the OLS focused more on the overall characteristics, but the GWR was able to reflect more detailed spatial characteristics.

As for the method itself, OLS is to find the best function match for data by minimizing the sum of squares of errors. It reflects the quantitative relationship between the explanatory variable and the explained variable, but only the point-to-point characteristic relationship. By considering the relationship between the emotional value and POI as a whole, OLS is used to verify the gender difference in the distribution of emotional values around the entire lake. GWR explores the spatial variation and related driving factors of the research object at a certain scale by establishing a local regression equation at each point in the spatial range, and can be used to predict future results. It is based on the OLS method itself, adding the difference in the amount of space to the overall quantitative characteristics, which can reflect the difference between the variables on the geographic unit. Because it takes into account the local effects of spatial objects, its advantage is higher accuracy. Using the GWR method to analyze the relationship between emotional value and POI for the smallest statistical unit in the lakeside district, the spatial difference in emotional gender distribution can be depicted.

4.4.2. Lake Weight of Emotional Gender Differences

Similar to Weibo sentiment big data, POI data reflects the urban area function in an extremely deep manner. POI data can thoroughly describe the characteristics and changes of urban function in the time and space dimensions. The POIs used in this study are included in the 2018 POI big data

collected through Gaode maps. The total number of records located in the Third Ring Road of Wuhan is 250,000 records, and approximately 90,000 records are located in the 1 km buffer zone of 21 lakes in the main city. Five categories, namely, shopping, leisure, infrastructure, culture, and restaurant, are selected according to the attributes of POIs to verify the difference in POI components of the waterfront mood. Assuming female positive and negative emotions, male positive and negative emotions can be expressed as the difference in the number of different POIs. The independent variables are sho, lei, inf, cul, and res, which represent shopping, leisure, infrastructure, culture, and restaurant. Using the method in Section 3.3, OLS can be used to estimate the "weight" of lake emotions expressed on POI. The collinearity test of five types of POI has found that in the regression of lakes, the variance expansion factor among some variables is significantly too large and a significant collinearity characteristic exists. The method used to calculate the dependency between the two is shown in Table 6.

According to the parameters in the table, the adjusted R² of the 11 models are 0.871, 0.896, 0.842, 0.877, 0.917, 0.960, 0.973, 0.791, 0.876, 0.897, and 0.929, which are all greater than 0.7. The DW values of the multiple regression model are 2.336, 2.314, 2.603, 2.680, 1.863, 2.141, and 2.068, indicating that the model fits well. Model2, model4, model7, and model11 are used to reflect the components of the four groups of emotions on POIs, which have high reliabilities of prediction and can reflect the significant differences in emotions expressed on POIs.

In positive emotions, the POI component of both sexes can be expressed in culture and restaurant. The culture coefficient is positive and promotes the emotion value, whereas the restaurant coefficient is negative and inhibits the emotion value. Male emotions are more likely to be expressed in culture, whereas female emotions are more likely to be expressed in restaurant. This finding means that men's positive emotions are more likely to get better because of culture, and women's emotions are less likely to get worse because of restaurant. In negative emotions, men's emotions are expressed in culture, leisure, and shopping, whereas women's emotions are expressed in culture, restaurant, leisure, and infrastructure. Culture and infrastructure coefficients are positive values, whereas others are negative values. This finding indicates that women's negative emotional sources are more concentrated on POIs, emotional changes are more likely to be inflated due to a specific POI, and cultural facility emotions have evident catalytic effect.

ISPRS Int. J. Geo-Inf. **2020**, 9, 465

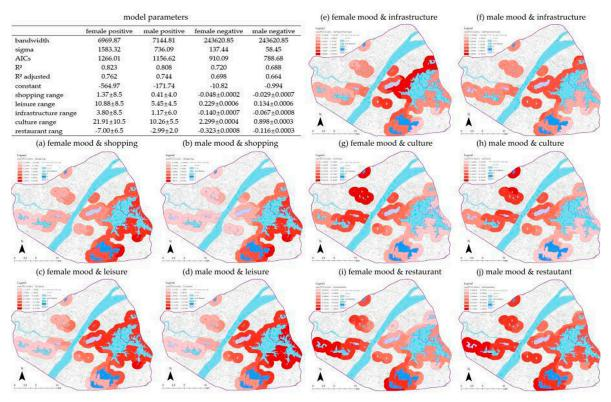
Table 6. Multiple linear regression parameter table.

	Female Positive		Male Positive		Female Negative			Male Negative			
	Model1	Model2	Model3	Model4	Model5	Model6	Model7	Model8	Model9	Model10	Model11
R ²	0.878	0.907	0.850	0.899	0.921	0.964	0.977	0.801	0.888	0.913	0.943
R ² adj.	0.871	0.896	0.842	0.887	0.917	0.960	0.973	0.791	0.876	0.897	0.929
DW		2.336		2.314		2.603	2.680		1.863	2.141	2.068
cons.	-4957.8	22,121,277.8	22,122,343.8	2.1	2,212,349.6	2,212,226.1	221,263.8	2,212,125.8	65.3	71.9	47.8
	22.97 ***	32.76 ***	11.06 ***	17.30 ***	1.56 ***	2.81 ***	2.77 **	0.657 ***	1.17 ***	1.52 ***	1.73 ***
cul.	(1.97)	(4.51)	(1.07)	(2.30)	(0.11)	(0.28)	(0.23)	(0.08)	(0.15)	(0.21)	(0.19)
		22,125.50 **		22,123.50 ***					22,120.285 **	22,120.23 ***	22,120.44 ***
res.		(2.33)		(1.19)					(0.08)	(0.07)	(0.10)
1 .						22,122.21 ***	22,121.70 ***			22,120.804 **	22,121.43 **
lei.						(0.476)	(0.42)			(0.37)	(0.38)
,							22,120.13 **				
sho.							(0.04)				
											0.61 **
inf.											(0.21)

Note: 1. ** represents p value < 0.05, *** represents p value < 0.001. 2. Standard error coefficients in parentheses.

4.4.3. Spatial Component of Emotional Gender Differences in the Waterfront

The emotions of men and women in different waterfront areas have different sensitivities to different POIs and show more distinctive characteristics. Performing the GWR calculation using the method in Section 3.3 shows that the five types of POI have no significant collinearity on the refined waterfront area and can be used simultaneously. Positive emotions can show more obvious gender differences in POI weight (Figure 10).



Note: To eliminate the influence of different emotional points, the coefficients of male are expanded to 2.033 times (i.e., the ratio of emotional points).

Figure 10. Geographic weighted regression (GWR) positive emotion parameter map ((**a**–**j**) stand for the GWR relationship between mood value and POIs over different gender).

The regression coefficients of the model regression are 0.823, and the adjusted R^2 of 0.808 are 0.762 and 0.744, which are all greater than 0.7. The model regression fitting effect is better and has a higher degree of credibility.

In general, a significant difference exists in the geographical distribution of POI components between male and female emotions. Female emotions are more sensitive and flexible, whereas males are relatively calm. The partial regression coefficients of the five types of POI for women are (-0.39, 9.95), (-1.47, 18.83), (-9.79, 12.28), (11.66, 32.96), and (-9.64, -1.37), whereas those for men are (-0.58, 8.54), (-1.70, 19.76), (-11.54, 8.24), (12.20, 29.58), and (-8.32, -2.46) (i.e., the redder the color in the picture, the greater the value). The female interval is often larger than the male interval, showing a larger range of change, more advantages in the maximum and minimum values, and more variability and ups and downs of emotion. By contrast, the performance of male emotion is relatively weaker, more concentrated in a certain range, and further reflects the stability and peace of emotion.

Judging from the weight of emotions in different POIs, the spatial differences in the emotional components of men and women have converged, showing strong anisotropy and trend consistency. In terms of shopping factors, the influence from the southeast side of East Lake is high, and the change to the Tazi Lake is low. In particular, in Hankou North Lake, West Lake, Machine Lake,

Small South Lake, Houxiang River, Chestnut Lake, Wuchang Sand Lake, and other surroundings, women's emotions seem to "have a greater shopping preference" and are more prone to emotional fluctuations for shopping facilities. For the leisure factor, the emotional component at the location of East Lake has a large value, whereas Longyang Lake-Moshui Lake has a small value. The male emotional component significantly increases in South Lake. This finding indicates that male emotions are more concerned about the leisure facility and shows the sensitivity of female emotions in South Lake. Regarding the infrastructure factors, the difference in the weights of gender emotions is evident. In East, Fruit, and Shai Lakes, women's emotions are significantly higher than those of men. This finding means that in these lakes, women's emotions are more likely to be affected by infrastructure than those of men. Regarding the cultural factor, whether it is in trend or range, the weights of the two genders have a great degree of consistency, indicating that culture is important to emotional influence. Similarly, the positive emotions of men and women reflect a slight difference in restaurant. In the surroundings of East, Fruit, and Sand Lakes, the influence of restaurant factors on female emotions is significantly higher than on those of men. This finding indicates that female emotions are more likely to be produced by restaurants around East Lake, and changes in women's emotions may have something to do with East Lake as a scenic tourist area.

However, the POI component (i.e., coefficient value) of men and women's negative emotions is highly concentrated near the mean, and only a slight change in gender is observed.

The above verification process can explain that "a difference exists between men and women's emotions in the waterfront." Emotional fluctuations of men and women have a greater correlation with the number of POI facilities in the waterfront. In the analysis where POIs are used as the independent variable, the weight of POI on emotions is significantly associated with gender differentiation, wherein gender factors greatly affect the generation, dissolution, and change of emotions.

5. Discussion

Research on analyzing emotions and public space through social media data is emerging in the context of other cities around the world. Lim et al. have explored the social media text sentiment in Melbourne's green spaces [87]. Richard A. Plunz et al. have explored the emotional state of social media texts in Central Park in New York City [88]. Schwartz et al. have explored the negative emotions of social media users in San Francisco City Park by tracking the same users inside and outside the park [89]. However, existing studies have focused on green spaces in urban areas, paid little attention to the waterfronts in cities, and used short research periods or small numbers of data sets. Our study takes Wuhan city as an example and puts forward a people-oriented approach and perspective. Combining multiple disciplines based on the public's emotion towards the urban environment, this study proposes suggestions for the planning and development of urban waterfront space. The research results in Wuhan city demonstrate the feasibility of this approach. Besides, Wuhan is a metropolis with developed transportation and a dense population. There are many lakes and abundant water resources in the city. These representative characteristics enable the research results of Wuhan to be extended to similar cities.

This study has used iconic vocabulary and symbols to score emotions in Weibo text. However, this kind of tool cannot fully and accurately identify the emotions expressed by users. Future research can improve methods to accurately capture emotional goals and determine how people feel about various topics, people, events, places, and objects. Weibo users do not represent all actual waterfront tourists. Social media data using geolocation must not replace traditional survey methods, but can be regarded as a powerful complementary tool provided by modern technology. The accuracy of user positioning is limited by the GPS accuracy of mobile devices, and the nature of 2D geographic data may cause measurement errors when determining the actual location of the users. For example, a user may be in an underground subway station or sitting in a waterfront area.

Finally, the influence of gender on public emotion is discussed to focus on individual differences in the study. In fact, there are, however, many individual factors that affect the public's emotional response to urban space, such as age, occupation, income and so on. We chose to study the gender

difference, but the influence of other factors cannot be ignored. In the follow-up research, we will further improve our approach and idea to quantitatively explore the influence of other factors and the relationship between each factor. We hope that this kind of research will enable planners to focus on individual differences in the public and make urban planning more sophisticated and humane.

6. Conclusions

Recall that the main novel contributions of this paper are a new approach and perspective combining textual emotion analysis and spatial analysis based on big data of social media. Moreover, in this process, attention is paid to the gender difference in the public's feelings towards urban space. The approach we provide consists of four steps: (1) Emotional ratings are given to microblog texts published by citizens in the study area; (2) exploring the emotional characteristics of the public of different genders in the urban waterfront; (3) classifying waterfront according to the emotional response of the public of different genders; (4) exploring the relationship between different types of POI and various types of waterfront, so as to make planning suggestions. The results can be used in the domain of urban planning for decision support and the evaluation of ongoing planning processes.

The study in Wuhan city proves the feasibility of the approach. The results show that there are differences in the score and spatial distribution of the public's emotions in the waterfront space in Wuhan. And the distribution of POI is associated with this change in public sentiment. Taking Wuhan as an example, the preliminary proposal is to improve the environmental quality of lakes and balance the layout of POI. To be specific, to improve the positive emotions of men in Wuhan waterfront space, attention can be paid to the construction of culture facilities, while the reduction in the negative emotions of women can be started from the restaurant facilities. Spatially, the impact of each POI is different, and more targeted suggestions can be put forward. For example, for shopping facilities, the construction of shopping facilities on the southeast side of East Lake has a greater impact on public emotion, while the construction of shopping facilities on Tazi Lake has a smaller impact. In particular, in the surrounding areas of North Lake, West Lake, Machine Lake, Small South Lake, Houxiang River, Chestnut Lake and Sand Lake, the construction of shopping facilities is more likely to make women have emotion swings. These results of this study can be used for further discussion by urban planning managers and decision makers.

The innovation and uniqueness of our approach is fourfold: First, the concept improves previous research in that it proposes a trans-disciplinary approach combining methods from GIScience, CL and urban sociology by merging the concepts of semantic, geographic and gender difference. Second, using social media data provides the public emotions in near real time in an urban context. Social media data is continuous 24/7, which provides a conscious stream of information and a collective depiction of the social response to specific situations and environments [84]. Therefore, contrary to the traditional practice of focusing on specific problems at specific timelines, social media data can be used as a tool to assist overall design decision-making and planning. These data also represent the users' cognition. Thus, these data have helped the continuous progress in the understanding of human interaction with the environment. Third, our approach focuses on gender differences among the public. Focusing on individual differences among the public can help to identify the seemingly invisible urban problems. Moreover, this will provide support for the future development direction of more humanized and detailed urban planning. Fourth, unlike other research efforts, our approach offers direct feedback to real-world processes in urban management and planning, and will help to detect previously unseen urban patterns. Finally, this approach of combining textual emotion analysis with spatial techniques is generic so that it is usable in other areas like public health, traffic analysis and management, public safety, tourism, etc.

Author Contributions: Conceptualization, Jing Wu; Data curation, Jing Wu and Yue Ma; Formal analysis, Yue Ma; Funding acquisition, Jing Wu; Methodology, Jing Wu; Yue Ma and Changlong Ling; Resources, Changlong Ling; Software, Yue Ma and Changlong Ling; Supervision, Jing Wu; Validation, Yue Ma; Visualization, Yue Ma and

Changlong Ling; Writing—Original draft, Yue Ma and Changlong Ling; Writing—Review & editing, Jing Wu. All authors have read and agreed to the published version of the manuscript.

Funding: This research was funded by National Natural Science Foundation of China: 51808409; Natural Science Foundation of Hubei Province: 2019CFB477; Fundamental Research Funds for the Central Universities (Interdisciplinary Project): 2042019kf0211.

Conflicts of Interest: The authors declare no conflict of interest.

References

- 1. Wu, J.; Li, J.; Ma, Y. Exploring the relationship between potential and actual of urban waterfront spaces in Wuhan based on social networks. *Sustainability* **2019**, *11*, 3298. [CrossRef]
- 2. Hermida, M.A.; Cabrera-Jara, N.; Osorio, P.; Cabrera, S. Methodology for the assessment of connectivity and comfort of urban rivers. *Cities* **2019**, *95*, 102376. [CrossRef]
- 3. Rigby, D.; Breen, A. The New Waterfront a Worldwide Urban Success Story; McGraw-Hill: Singapore, 1996.
- 4. Gong, M.; Ren, M.; Dai, Q.; Luo, X. Aging-Suitability of Urban Waterfront Open Spaces in Gongchen Bridge Section of the Grand Canal. *Sustainability* **2019**, *11*, 6095. [CrossRef]
- 5. Da, T.; Xu, Y. Evaluation on connectivity of urban waterfront redevelopment under hesitant fuzzy linguistic environment. *Ocean Coast. Manag.* **2016**, *132*, 101–110. [CrossRef]
- 6. Sairinen, R.; Kumpulainen, S. Assessing social impacts in urban waterfront regeneration. *Environ. Impact Assess. Rev.* **2006**, *26*, 120–135. [CrossRef]
- 7. Ali, S.M.; Nawawi, A.H. The Social Impact of Urban Waterfront Landscapes: Malaysian Perspectives. In Proceedings of the REAL CORP 2009, Sitges, Spain, 22–25 April 2009.
- 8. Romero, V.P.; Maffei, L.; Brambilla, G.; Ciaburro, G. Modelling the soundscape quality of urban waterfronts by artificial neural networks. *Appl. Acoust.* **2016**, *111*, 121–128. [CrossRef]
- 9. Shafaghat, A.; Keyvanfar, A.; Manteghi, G.; Lamit, H.B. Environmental-conscious factors affecting street microclimate and individuals' respiratory health in tropical coastal cities. *Sustain. Cities Soc.* **2016**, 21, 35–50. [CrossRef]
- 10. Shafaghat, A.; Manteghi, G.; Keyvanfar, A.; Lamit, H.B.; Saito, K.; Ossen, D.R. Street geometry factors influence urban microclimate in tropical coastal cities: A review. *Environ. Clim. Technol.* **2016**, *17*, 61–75. [CrossRef]
- 11. Wong, T.-C. Revitalising Singapore's central city through gentrification: The role of waterfront housing. *Urban Policy Res.* **2006**, 24, 181–199. [CrossRef]
- 12. Wang, Y.; Wang, G. The Researches on Sustainable Development of Urban Waterfront. In Proceedings of the 2008 International Conference on Management Science and Engineering, Long Beach, CA, USA, 10–12 September 2008; pp. 10–12.
- 13. Che, Y.; Yang, K.; Chen, T.; Xu, Q. Assessing a riverfront rehabilitation project using the comprehensive index of public accessibility. *Ecol. Eng.* **2012**, *40*, 80–87. [CrossRef]
- 14. Cabezas, A.; Comín, F.A. Carbon and nitrogen accretion in the topsoil of the Middle Ebro River Floodplains (NE Spain): Implications for their ecological restoration. *Ecol. Eng.* **2010**, *36*, 640–652. [CrossRef]
- 15. Hillman, M.; Brierley, G. A critical review of catchment-scale stream rehabilitation programmes. *Prog. Phys. Geogr.* **2005**, 29, 50–76. [CrossRef]
- 16. Kohlmann, B.; Mitsch, W.J.; Hansen, D.O. Ecological management and sustainable development in the humid tropics of Costa Rica. *Ecol. Eng.* **2008**, *34*, 254–266. [CrossRef]
- 17. Larson, M.G.; Booth, D.B.; Morley, S.A. Effectiveness of large woody debris in stream rehabilitation projects in urban basins. *Ecol. Eng.* **2001**, *18*, 211–226. [CrossRef]
- 18. Pei, Y.; Tian, Z.; Yang, Z.; Zhang, K. Housing development as an application of ecological engineering on streamside. *Ecol. Eng.* **2009**, *35*, 1190–1199. [CrossRef]
- 19. Buijs, A.E. Public support for river restoration. A mixed-method study into local residents' support for and framing of river management and ecological restoration in the Dutch floodplains. *J. Environ. Manag.* **2009**, *90*, 2680–2689. [CrossRef]
- 20. Bash, J.S.; Ryan, C.M. Stream restoration and enhancement projects: Is anyone monitoring? *Environ. Manag.* **2002**, *29*, 877–885. [CrossRef]

- 21. Sailunaz, K.; Alhajj, R. Emotion and sentiment analysis from Twitter text. *J. Comput. Sci.* **2019**, *36*, 101003. [CrossRef]
- 22. Ciuccarelli, P.; Lupi, G.; Simeone, L. *Visualizing the Data City: Social Media as a Source of Knowledge for Urban Planning and Management*; Springer Science & Business Media: Berlin, Germany, 2014.
- 23. Fujisaka, T.; Lee, R.; Sumiya, K. Discovery of user behavior patterns from geo-tagged micro-blogs. In Proceedings of the 4th International Conference on Uniquitous Information Management and Communication, Suwon, Korea, 14 January 2010; pp. 1–10.
- 24. Guo, Y.; Goh, D.H.-L. "I Have AIDS": Content analysis of postings in HIV/AIDS support group on a Chinese microblog. *Comput. Hum. Behav.* **2014**, *34*, 219–226. [CrossRef]
- 25. Han, G.; Wang, W. Mapping user relationships for health information diffusion on microblogging in China: A social network analysis of Sina Weibo. *Asian J. Commun.* **2015**, *25*, 65–83. [CrossRef]
- 26. Haeusler, M. Enabling low cost human presence tracking. In Proceedings of the International Conference of the Association for Computer-Aided Architectural Design Research in Asia CAADRIA, Melbourne, ON, Australia, 30 March 2016; pp. 45–54.
- 27. Wu, J.; Li, J.; Ma, Y. A Comparative Study of Spatial and Temporal Preferences for Waterfronts in Wuhan based on Gender Differences in Check-In Behavior. *ISPRS Int. J. Geo-Inf.* **2019**, *8*, 413. [CrossRef]
- 28. Fairfield, J.D. The scientific management of urban space: Professional city planning and the legacy of progressive reform. *J. Urban Hist.* **1994**, *20*, 179–204. [CrossRef]
- 29. Ford, G.B. The city scientific. *Eng. Rec.* **1913**, *67*, 551–552.
- 30. LeGates, R.; Tate, N.J.; Kingston, R. Spatial thinking and scientific urban planning. *Environ. Plan. B Plan. Des.* **2009**, *36*, 763–768. [CrossRef]
- 31. Light, J.S. From Warfare to Welfare: Defense Intellectuals and Urban Problems in Cold War America; JHU Press: Baltimore, MD, USA, 2003.
- 32. Liang, X.; Gu, S.; Deng, J.; Gao, Z.; Zhang, Z.; Shen, D. Investigation of college students' mental health status via semantic analysis of Sina microblog. *Wuhan Univ. J. Nat. Sci.* **2015**, 20, 159–164. [CrossRef]
- 33. Moreno, M.A.; Christakis, D.A.; Egan, K.G.; Jelenchick, L.A.; Cox, E.; Young, H.; Villiard, H.; Becker, T. A pilot evaluation of associations between displayed depression references on Facebook and self-reported depression using a clinical scale. *J. Behav. Health Serv. Res.* 2012, 39, 295–304. [CrossRef] [PubMed]
- 34. Tian, X.; Yu, G.; He, F. An analysis of sleep complaints on Sina Weibo. *Comput. Hum. Behav.* **2016**, *62*, 230–235. [CrossRef]
- 35. Yadollahi, A.; Shahraki, A.G.; Zaiane, O.R. Current state of text sentiment analysis from opinion to emotion mining. *ACM Comput. Surv. (CSUR)* **2017**, *50*, 1–33. [CrossRef]
- 36. Tripathi, V.; Joshi, A.; Bhattacharyya, P. Emotion analysis from text: A survey. *Center Indian Language Technol. Surveys* **2016**.
- 37. Sailunaz, K.; Dhaliwal, M.; Rokne, J.; Alhajj, R. Emotion detection from text and speech: A survey. *Soc. Netw. Anal. Min.* **2018**, *8*, 28. [CrossRef]
- 38. Hernandez, M.; Pontes, J.d.J.A. Proceedings of the Workshop on Natural Language Processing in the 5th Information Systems Research Working Days (JISIC). In Proceedings of the Workshop on 4Natural Language Processing in the 5th Information Systems Research Working Days (JISIC), Quito, Ecuador, 20–24 October 2014.
- 39. Chopade, C.R. Text based emotion recognition: A survey. Int. J. Sci. Res. 2015, 4, 409-414.
- 40. Binali, H.; Wu, C.; Potdar, V. Computational approaches for emotion detection in text. In Proceedings of the 4th IEEE International Conference on Digital Ecosystems and Technologies, Dubai, UAE, 13–16 April 2010; pp. 172–177.
- 41. Shivhare, S.N.; Khethawat, S. Emotion detection from text. arXiv 2012, arXiv:1205.4944.
- 42. Jain, V.K.; Kumar, S.; Fernandes, S.L. Extraction of emotions from multilingual text using intelligent text processing and computational linguistics. *J. Comput. Sci.* **2017**, *21*, 316–326. [CrossRef]
- 43. Kao, E.C.-C.; Liu, C.-C.; Yang, T.-H.; Hsieh, C.-T.; Soo, V.-W. Towards text-based emotion detection a survey and possible improvements. Proceedings of 2009 International Conference on Information Management and Engineering, Kuala Lumpur, Malaysia, 3–5 April 2009; pp. 70–74.
- 44. Cassarino, M.; O'Sullivan, V.; Kenny, R.A.; Setti, A. Environment and cognitive aging: A cross-sectional study of place of residence and cognitive performance in the Irish longitudinal study on aging. *Neuropsychology* **2016**, *30*, 543. [CrossRef]

- 45. Xiang, Y.; Zare, H.; Guan, C.; Gaskin, D. The impact of rural-urban community settings on cognitive decline: Results from a nationally-representative sample of seniors in China. *BMC Geriatr.* **2018**, *18*, 323. [CrossRef]
- 46. Crowe, M.; Andel, R.; Wadley, V.G.; Okonkwo, O.C.; Sawyer, P.; Allman, R.M. Life-space and cognitive decline in a community-based sample of African American and Caucasian older adults. *J. Gerontol. Ser. A Biol. Sci. Med. Sci.* 2008, 63, 1241–1245. [CrossRef]
- 47. Luo, Y.; Zhang, L.; Pan, X. Neighborhood Environments and Cognitive Decline Among Middle-Aged and Older People in China. *J. Gerontol. Ser. B* **2019**, 74, e60–e71. [CrossRef]
- 48. Xu, H.; Ostbye, T.; Vorderstrasse, A.A.; Dupre, M.E.; Wu, B. Place of residence and cognitive function among the adult population in India. *Neuroepidemiology* **2018**, *50*, 119–127. [CrossRef]
- 49. Ochsner, K.N.; Gross, J.J. The cognitive control of emotion. Trends Cogn. Sci. 2005, 9, 242–249. [CrossRef]
- 50. Gray, J.R. Emotional modulation of cognitive control: Approach—withdrawal states double-dissociate spatial from verbal two-back task performance. *J. Exp. Psychol. Gen.* **2001**, *130*, 436. [CrossRef]
- 51. Vuilleumier, P. How brains beware: Neural mechanisms of emotional attention. *Trends Cogn. Sci.* **2005**, *9*, 585–594. [CrossRef]
- 52. Gray, J.R.; Braver, T.S.; Raichle, M.E. Integration of emotion and cognition in the lateral prefrontal cortex. *Proc. Natl. Acad. Sci. USA* **2002**, *99*, 4115–4120. [CrossRef]
- 53. Taylor, J.G.; Fragopanagos, N.F. The interaction of attention and emotion. *Neural Netw.* **2005**, *18*, 353–369. [CrossRef] [PubMed]
- 54. Critchley, H.D. Neural mechanisms of autonomic, affective, and cognitive integration. *J. Comp. Neurol.* **2005**, *493*, 154–166. [CrossRef]
- 55. Grahn, P.; Stigsdotter, U.A. Landscape planning and stress. Urban For. Urban Green. 2003, 2, 1–18. [CrossRef]
- 56. Stigsdotter, U.K.; Ekholm, O.; Schipperijn, J.; Toftager, M.; Kamper-Jørgensen, F.; Randrup, T.B. Health promoting outdoor environments-Associations between green space, and health, health-related quality of life and stress based on a Danish national representative survey. *Scand. J. Public Health* **2010**, *38*, 411–417. [CrossRef] [PubMed]
- 57. Thompson, C.W.; Roe, J.; Aspinall, P.; Mitchell, R.; Clow, A.; Miller, D. More green space is linked to less stress in deprived communities: Evidence from salivary cortisol patterns. *Landsc. Urban Plan.* **2012**, 105, 221–229. [CrossRef]
- 58. Ulrich, R. View through a window may influence recovery. Science 1984, 224, 224–225. [CrossRef] [PubMed]
- 59. Braubach, M.; Egorov, A.; Mudu, P.; Wolf, T.; Thompson, C.W.; Martuzzi, M. Effects of urban green space on environmental health, equity and resilience. In *Nature-Based Solutions to Climate Change Adaptation in Urban Areas*; Springer: Cham, Switzerland, 2017; pp. 187–205.
- 60. Goonetilleke, A.; Yigitcanlar, T.; Ayoko, G.A.; Egodawatta, P. Sustainable Urban Water Environment: Climate, Pollution and Adaptation; Edward Elgar: Cheltenham, UK, 2014.
- 61. Lee, A.C.K.; Jordan, H.C.; Horsley, J. Value of urban green spaces in promoting healthy living and wellbeing: Prospects for planning. *Risk Manag. Healthc. Policy* **2015**, *8*, 131. [CrossRef]
- 62. Rostami, R.; Lamit, H.; Khoshnava, S.M.; Rostami, R.; Rosley, M.S.F. Sustainable cities and the contribution of historical urban green spaces: A case study of historical persian gardens. *Sustainability* **2015**, 7, 13290–13316. [CrossRef]
- 63. Resch, B.; Summa, A.; Sagl, G.; Zeile, P.; Exner, J.-P. Urban emotions—Geo-semantic emotion extraction from technical sensors, human sensors and crowdsourced data. In *Progress in Location-Based Services* 2014; Springer: Cham, Switzerland, 2015; pp. 199–212.
- 64. Thagard, P.; Schröder, T. Emotions as semantic pointers: Constructive neural mechanisms. In *The Psychological Construction of Emotions*; Guilford: New York, NY, USA, 2014.
- 65. Thagard, P.; Aubie, B. Emotional consciousness: A neural model of how cognitive appraisal and somatic perception interact to produce qualitative experience. *Conscious. Cogn.* **2008**, *17*, 811–834. [CrossRef] [PubMed]
- 66. Thagard, P. Hot Thought: Mechanisms and Applications of Emotional Cognition; MIT Press: Cambridge, MA, USA, 2006.
- 67. Kuehner, C. Gender differences in unipolar depression: An update of epidemiological findings and possible explanations. *Acta Psychiatr. Scand.* **2003**, *108*, 163–174. [CrossRef]
- 68. Pigott, T.A. Gender differences in the epidemiology and treatment of anxiety disorders. *J. Clin. Psychiatry* **1999**, *60*, 4–15. [PubMed]

- 69. Sloan, D.M.; Kornstein, S.G. Gender differences in depression and response to antidepressant treatment. *Psychiatr. Clin. N. Am.* **2003**, *26*, 581–594. [CrossRef]
- 70. Kring, A.M.; Gordon, A.H. Sex differences in emotion: Expression, experience, and physiology. *J. Personal. Soc. Psychol.* **1998**, 74, 686. [CrossRef]
- 71. Labouvie-Vief, G.; Lumley, M.A.; Jain, E.; Heinze, H. Age and gender differences in cardiac reactivity and subjective emotion responses to emotional autobiographical memories. *Emotion* **2003**, *3*, 115. [CrossRef]
- 72. Birditt, K.S.; Fingerman, K.L. Age and gender differences in adults' descriptions of emotional reactions to interpersonal problems. *J. Gerontol. Ser. B Psychol. Sci. Soc. Sci.* **2003**, *58*, P237–P245. [CrossRef]
- 73. Thayer, R.E.; Newman, J.R.; McClain, T.M. Self-regulation of mood: Strategies for changing a bad mood, raising energy, and reducing tension. *J. Personal. Soc. Psychol.* **1994**, *67*, 910. [CrossRef]
- 74. Liu, L.; Peng, Z.; Wu, H.; Jiao, H.; Yu, Y.; Zhao, J. Fast identification of urban sprawl based on K-means clustering with population density and local spatial entropy. *Sustainability* **2018**, *10*, 2683. [CrossRef]
- 75. Wuhan Municipal Bureau of Statistics. *Wuhan Statistical Yearbook (2018)*; China Statistics Press: Beijing, China, 2018; Volume 8.
- 76. Hu, Q.; Wu, W.; Xia, T.; Yu, Q.; Yang, P.; Li, Z.; Song, Q. Exploring the use of Google Earth imagery and object-based methods in land use/cover mapping. *Remote Sens.* **2013**, *5*, 6026–6042. [CrossRef]
- 77. Du, Y.; Zhang, Y.; Ling, F.; Wang, Q.; Li, W.; Li, X. Water bodies' mapping from Sentinel-2 imagery with modified normalized difference water index at 10-m spatial resolution produced by sharpening the SWIR band. *Remote Sens.* **2016**, *8*, 354. [CrossRef]
- 78. Duan, G.; Niu, R. Lake area analysis using exponential smoothing model and long time-series landsat images in Wuhan, China. *Sustainability* **2018**, *10*, 149. [CrossRef]
- 79. Xu, G.; Jiao, L.; Zhao, S.; Yuan, M.; Li, X.; Han, Y.; Zhang, B.; Dong, T. Examining the impacts of land use on air quality from a spatio-temporal perspective in Wuhan, China. *Atmosphere* **2016**, *7*, 62. [CrossRef]
- 80. Liu, W. Research on the Recognition and Spatial Regulation Strategy of Urban Waterfront Buffer Zone with the Case of Wuhan. Ph.D. Thesis, Huazhong University of Science and Technology, Wuhan, China, 10 June 2016.
- 81. Zhang, S.Q.; Zhou, W.; Ouyang, C.P.; Rao, J.; Liu, Z.M.; Yang, X.H. Sentiment Analysis of Micro Blog Based on the Main Sentence and Syntactic Dependencies. *J. Univ. South. China (Sci. Technol.)* **2015**, 23, 109–114.
- 82. Turney, P.D.; Littman, M.L. Measuring praise and criticism: Inference of semantic orientation from association. *ACM Trans. Inf. Syst. (TOIS)* **2003**, 21, 315–346. [CrossRef]
- 83. Lin, H.; Guo, S. On the Characteristics, Range and Classification of Adverbs of Degree. *J. Shanxi Univ.* **2003**, *26*, 71–74.
- 84. Fotheringham, A.S.; Brunsdon, C. Local forms of spatial analysis. Geogr. Anal. 1999, 31, 340–358. [CrossRef]
- 85. Hamed, A.; Qiu, R.; Li, D. The importance of neutral class in sentiment analysis of Arabic tweets. *Int. J. Comput. Sci. Inform. Technol.* **2016**, *8*, 17–31.
- 86. Koppel, M.; Schler, J. The importance of neutral examples for learning sentiment. *Comput. Intell.* **2006**, 22, 100–109. [CrossRef]
- 87. Lim, K.H.; Lee, K.E.; Kendal, D.; Rashidi, L.; Naghizade, E.; Winter, S.; Vasardani, M. The grass is greener on the other side: Understanding the effects of green spaces on Twitter user sentiments. In Proceedings of the Companion the Web Conference, Lyon, France, 23–27 April 2018; pp. 275–282.
- 88. Plunz, R.A.; Zhou, Y.; Vintimilla, M.I.C.; Mckeown, K.; Yu, T.; Uguccioni, L.; Sutto, M.P. Twitter sentiment in New York City parks as measure of well-being. *Landsc. Urban Plan.* **2019**, *189*, 235–246. [CrossRef]
- 89. Schwartz, A.J.; Dodds, P.S.; O'Neil-Dunne, J.P.; Danforth, C.M.; Ricketts, T.H. Exposure to urban parks improves affect and reduces negativity on Twitter. *arXiv* **2018**, arXiv:1807.07982.



© 2020 by the authors. Licensee MDPI, Basel, Switzerland. This article is an open access article distributed under the terms and conditions of the Creative Commons Attribution (CC BY) license (http://creativecommons.org/licenses/by/4.0/).