

Article

Intravenous Colistin Monotherapy versus Combination Therapy against Carbapenem-Resistant Gram-Negative Bacteria Infections: Meta-Analysis of Randomized Controlled Trials

I-Ling Cheng¹, Yu-Hung Chen¹, Chih-Cheng Lai² and Hung-Jen Tang^{3,*}

- ¹ Department of Pharmacy, Chi Mei Medical Center, Liouying, Tainan 73657, Taiwan; bokey1010@gmail.com (I.-L.C.); her0windqoo@gmail.com (Y.-H.C.)
- ² Department of Intensive Care Medicine Chi Mei Medical Center, Liouying, Tainan 73657, Taiwan; dtmed141@gmail.com
- ³ Department of Medicine, Chi Mei Medical Center, Tainan 71004, Taiwan
- * Correspondence: 8409d1@gmail.com; Tel.: +886-6-2812811 (ext. 52606); Fax: +886-6-2832057

Received: 24 July 2018; Accepted: 9 August 2018; Published: 10 August 2018



Abstract: This meta-analysis aims to compare intravenous colistin monotherapy and colistin-based combination therapy against carbapenem-resistant gram-negative bacteria (GNB) infections. PubMed, Embase, and Cochrane databases were searched up to July 2018. Only randomized controlled trials (RCTs) evaluating colistin alone and colistin-based combination therapy in the treatment of carbapenem-resistant GNB infections were included. The primary outcome was all-cause mortality. Five RCTs including 791 patients were included. Overall, colistin monotherapy was associated with a risk ratio (RR) of 1.03 (95% confidence interval (CI), 0.89–1.20, $I^2 = 0\%$) for all-cause mortality compared with colistin-based combination therapy. The non-significant difference was also detected in infection-related mortality (RR, 1.23, 95% CI, 0.91–1.67, $I^2 = 0\%$) and microbiologic response (RR, 0.86, 95% CI, 0.72–1.04, $I^2 = 62\%$). In addition, no significant difference was observed in the subgroup analysis—high or low dose, with or without a loading dose, carbapenem-resistant Acinetobacter baumannii infections, and in combination with rifampicin. Finally, colistin monotherapy was not associated with lower nephrotoxicity than colistin combination therapy (RR, 0.98; 95% CI, 0.84-1.21, $I^2 = 0\%$). Based on the analysis of the five RCTs, no differences were found between colistin monotherapy and colistin-based combination therapy against carbapenem-resistant GNB infections, especially for A. baumannii infections.

Keywords: colistin; monotherapy; combination therapy; carbapenem-resistant bacteria

1. Introduction

Carbapenem-resistance among gram-negative bacteria (GNB), including *Acinetobacter baumannii*, *Pseudomonas aeruginosa*, and Enterobacteriaceae, has significantly increased all over the world and poses a significant threat to public health [1–3]. Most importantly, the infections, such as ventilator-associated pneumonia (VAP), bloodstream infection (BSI), and complicated intra-abdominal infection (IAI) caused by carbapenem-resistant bacteria, are associated with high morbidity and mortality [4–6]. However, infections caused by these carbapenem-resistant bacteria are difficult to treat due to compromised treatment options.

Although colistin is an old antibiotic, it remains as one of the limitedly available options against carbapenem-resistant bacteria. In addition, several ways including loading dose [7], higher maintenance dose [8], adjunct local administration [9], and combination therapy are proposed



to enhance its activity. Regarding combination therapy, several in vitro studies [10–12] have shown the synergy or additive effects of colistin plus sulbactam, fosfomycin, tigecycline, or carbapenem. However, clinical studies did not show consistent results regarding the synergistic effect of colistin-based combination therapy. To unravel this controversial issue, two meta-analyses were conducted by Zusman et al. [13] in 2017 and Vardakaset et al. [14] in 2018, respectively. In these two meta-analyses, most of the enrolled studies were retrospective observational studies, and only three randomized controlled trials (RCTs) [15–17] were enrolled. Thus, their conclusions [13,14] were based on low-quality evidence. Recently, two more RCTs [18,19] compared the effects of colistin monotherapy and combination therapy against carbapenem-resistant gram-negative bacteria infections. Therefore, we performed a comprehensive and updated meta-analysis of these five RCTs to provide better evidence of the efficacy of colistin monotherapy and colistin-based combination therapy on treating carbapenem-resistant bacteria infections.

2. Methods

2.1. Study Search and Selection

All clinical studies were identified by a systematic review of the literature in the PubMed, Embase, and Cochrane databases until July 2018 using the following search terms: "colistin or polymyxin", "gram negative bacteria or *Acinetobacter baumannii* or *Klebsiella pneumoniae* or *Pseudomonas aeruginosa* or Enterobacteriaceae", and "prospective or randomized" (Appendix A). Only randomized controlled trials were considered eligible for inclusion and only if they directly compared the clinical effectiveness of colistin monotherapy and colistin-based combination antimicrobial agents in the treatment of documented adult patients with carbapenem-resistant bacteria. We did not include studies with inhaled colistin therapy. Studies were excluded if they focused on in vitro activity or pharmacokinetic-pharmacodynamic assessment. The articles of all languages of publication could be included. Two reviewers (I.-L.C. and Y.-H.C.) searched and examined publications independently to avoid bias. When they had disagreement, a third author (C.-C.L.) resolved the issue in time. The following data, including year of publication, study place, type of infections, patients' demographic characteristics, the dosage of colistin including loading dose and combined antimicrobial regimens, microbiological outcomes, and mortality, were extracted from every included study.

2.2. Definitions and Outcome

The primary outcome was all-cause mortality at any timeframe. However, if the data could be provided by the individual studies, 28- or 30-day mortality was included in the analyses. Secondary outcomes included infection-related mortality, microbiologic response rate, and the nephrotoxicity. The high dose of colistin used was defined as the mean/median colistin dose or the administered dose reported in the study of >6 million international units (MIU), as previously described [14].

2.3. Data Analysis

The quality of enrolled RCTs and the risk of bias was assessed using the Cochrane risk of bias assessment tool [20]. We used Review Manager version 5.2 (The Nordic Cochrane Centre, The Cochrane Collaboration, Copenhagen, Denmark) to perform statistical analysis. The degree of heterogeneity was evaluated with Q statistics generated from the χ^2 test, and I² measure was used to assess the proportion of statistical heterogeneity. Heterogeneity was defined as significant when the *p*-value was less than 0.10 or I² more than 50%. The fixed-effects model was used when the data was homogenous, and the random-effects model was used when they were heterogenous. The pooled risk ratio (RR) and 95% confidence interval (CI) was calculated for outcome analysis. Subgroup and sensitivity analyses were performed according to dose of colistin, the combination regimen, and causative pathogen.

3. Results

3.1. Study Selection and Characteristics

The search program yielded 1061 references, including 416 from PubMed, 642 from Embase, and 3 from the Cochrane database. Then 851 articles were screened after excluding 295 duplicated articles. Finally, a total of five RCTs [15–19] fulfilling the inclusion criteria were included in this meta-analysis (Figure 1). All of the studies were designed to investigate the outcome of patients with colistin monotherapy or colistin-based combination regimen (Table 1) [15–19]. The number of patients enrolled in each study ranged from 39 to 406. The mean age of patients ranged from 56.8 to 68.3 years, and 14.0–49.8% patients had chronic kidney diseases among these five studies. Only one trial [19] was a multinational study, and all studies [15–19] were performed in Europe or Asia. Despite two studies [17] focused on extensively drug resistant (XDR), A. baumannii, which was defined as resistance to carbapenem and all other antibiotics except colistin, all of these A. baumannii isolates were resistant to carbapenem. Three studies [15,17,18] were conducted in an intensive care unit (ICU). The antibiotic combination regimens included rifampicin (2 trials) [15,17], fosfomycin (1) [16], meropenem (1) [19], and ampicillin-sulbactam (1) [18]. A high dose of colistin was used in four studies [15,16,18,19], and only one study [17] used a low dose of colistin. A loading dose of colistin was used in one study [19]. The total number of patients in the included RCTs was 791. Pneumonia, including VAP and hospital-acquired pneumonia (HAP), was the most common type of infection, followed by bloodstream infections. All of the studies were open label, and most of the domains were classified as low risk of bias, except performance bias—the blinding of participants and personnel (Figures 2 and 3).

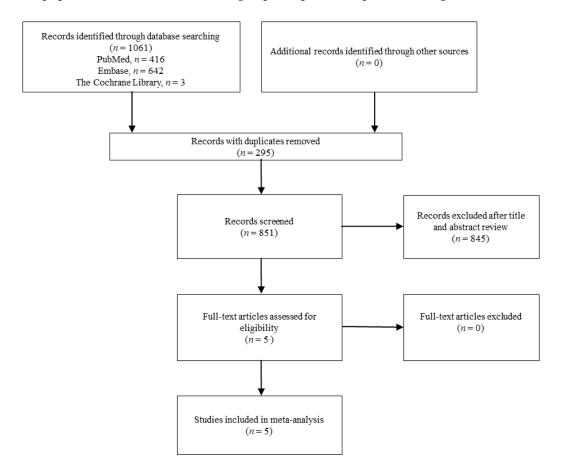


Figure 1. Flow diagram of the study selection process.

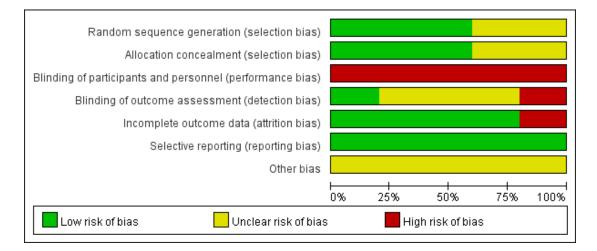


Figure 2. Summary of risk of bias.

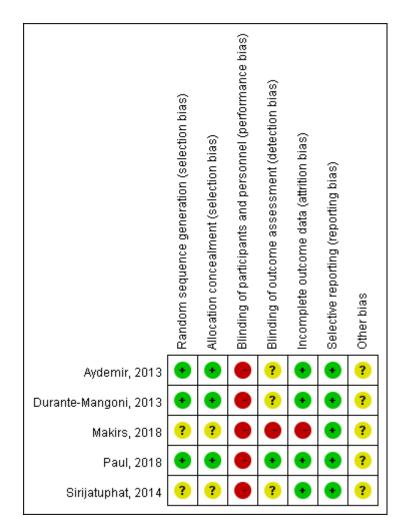


Figure 3. Risk of bias per study and domain.

Author/Publication Year	Study Year	Study Site	Bacteria	Polymicrobial	Setting	Infection Type (%)	Usage of IV Colistin Dose	No. of Polymyxin	No. of Combination with
Aydemir, 2013	2011–2012	Turkey	Carbapenem-resistant A. baumannii	No	ICU	VAP (100)	300 mg colistin based activity/day, t.id. (9 MIU per day)	Colistin (22)	Rifampicin (21)
Durante-Mangoni, 2013	2010–2011	Italy	Extensive-drug resistant A. baumannii	Yes	ICU	VAP (69), BSI (20), HAP (9), cIAI (2)	2 MIU every 8 h	Colistin (105)	Rifampicin (104)
Sirijatuphat, 2014	2010–2011	Thailand	Carbapenem-resistant A. baumannii	Yes	ICU and ward	Pneumonia (76.6), BSI (5.4), UTI (5.4), IAI (6.4), SSTI (3.2), CNSI (1.0), other (2.1)	5 mg colistin based activity/kg/day (9 MIU per day)	Colistin (47)	Fosfomycin (47)
Paul, 2018	2013–2016	Israel, Greece, Italy	Carbapenem-resistant gram-negative bacteria, including <i>A. baumannii</i> , Enterobacteriaceae, Pseudomonas, and others	No	ICU and ward	VAP/HAP (44.8), BSI (42.6), UTI (6.4), pVAP (6.2)	9 MIU loading, followed by 4.5 MIU every 12 h	Colistin (198)	Meropenem (208)
Makirs, 2018	-	Greece	Carbapenem-resistant A. baumannii	No	ICU	VAP (100)	3 MIU t.i.d.	Colistin (19)	Ampicillin-sulbactam (20)

Table 1. Characteristics of included studies.

Abbreviations: IV, intravenous; ICU, intensive care unit; MIU, million international units; VAP, ventilator-associated pneumonia; BSI; bloodstream infection; HAP, hospital-acquired pneumonia; cIAI, complicated intra-abdominal infection; UTI, urinary tract infection; SSTI, skin and soft tissue infection; CNSI, central nervous system infection; t.i.d, three times per day.

3.2. Clinical Outcomes and Microbiological Response

Overall, colistin monotherapy was not associated with higher mortality than colistin combination therapy (RR, 1.03; 95% CI, 0.89–1.20; $I^2 = 0\%$; Figure 4). Sensitivity analysis after deleting an individual study each time to reflect the influence of the single dataset on the pooled RR showed similar findings. Four studies [15–18] had the data of infection-related mortality, and colistin monotherapy was not associated with higher infection-related mortality (RR, 1.23; 95% CI, 0.91–1.67; $I^2 = 0\%$; Figure 5). In addition, colistin monotherapy was not associated with lower microbiologic response (RR, 0.86; 95% CI, 0.72–1.04; $I^2 = 62\%$; Figure 6).

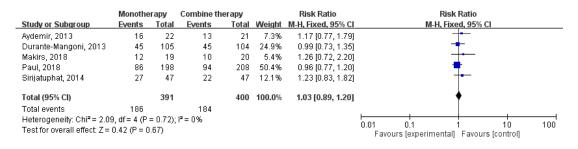


Figure 4. Colistin monotherapy versus colistin-based combination therapy, all-cause mortality. M-H, Mantel-Haenszel.

	Monothe	rapy	Combine th	erapy		Risk Ratio	Risk Ratio
Study or Subgroup	Events	Total	Events	Total	Weight	M-H, Fixed, 95% Cl	M-H, Fixed, 95% Cl
Aydemir, 2013	14	22	13	21	27.0%	1.03 [0.65, 1.63]	
Durante-Mangoni, 2013	28	105	22	104	44.8%	1.26 [0.77, 2.05]	
Makirs, 2018	6	19	4	20	7.9%	1.58 [0.53, 4.74]	
Sirijatuphat, 2014	13	47	10	47	20.3%	1.30 [0.63, 2.67]	
Total (95% CI)		193		192	100.0%	1.23 [0.91, 1.67]	•
Total events	61		49				
Heterogeneity: Chi ² = 0.82	2, df = 3 (P	= 0.85);	I² = 0%				1 - 1 - 1 - 1 - 1 - 1 - 1 - 1 - 1 - 1 -
Test for overall effect: Z =	1.33 (P = 0	.18)					0.01 0.1 1 10 100 Favours [experimental] Favours [control]

Figure 5. Colistin monotherapy versus colistin-based combination therapy, infection-related mortality. M-H, Mantel-Haenszel.

	Monothe	Combine therapy			Risk Ratio	Risk Ratio	
Study or Subgroup	Events	Total	Events	Total	Weight	M-H, Random, 95% Cl	M-H, Random, 95% Cl
Aydemir, 2013	13	22	15	21	12.0%	0.83 [0.53, 1.29]	
Durante-Mangoni, 2013	47	105	63	104	21.9%	0.74 [0.57, 0.96]	
Makirs, 2018	1	3	10	14	1.2%	0.47 [0.09, 2.39]	
Paul, 2018	136	198	135	208	32.7%	1.06 [0.92, 1.21]	• • • • • • • • • • • • • • • • • • •
Sirijatuphat, 2014	38	47	47	47	32.1%	0.81 [0.70, 0.94]	•
Total (95% CI)		375		394	100.0%	0.86 [0.72, 1.04]	•
Total events	235		270				
Heterogeneity: Tau ² = 0.02; Chi ² = 10.44, df = 4 (P = 0.03); l ² = 62%							
Test for overall effect: Z = 1.58 (P = 0.11)							0.01 0.1 1 10 100 Favours [experimental] Favours [control]

Figure 6. Colistin monotherapy versus colistin-based combination therapy, microbiologic response. M-H, Mantel-Haenszel.

3.3. Subgroup Analysis

Two studies [15,17] with 252 patients enrolled compared colistin monotherapy and a colistin–rifampicin combination, colistin monotherapy was not associated with higher mortality than colistin combination therapy (RR, 1.00; 95% CI, 0.80–1.34; $I^2 = 0\%$). In addition, no significant difference regarding mortality was found between colistin monotherapy and colistin-based combination therapy in terms of the usage of colistin (loading vs no loading, and high dose vs low dose).

For the 697 patients with carbapenem-resistant *A. baumannii* infections, colistin monotherapy was not associated with higher mortality than colistin-based combination therapy (RR, 1.00; 95% CI,

0.86–1.16; $I^2 = 0\%$; Figure 5). For the 94 patients with carbapenem-resistant GNB other than *A. baumannii*, colistin monotherapy was not associated with higher mortality than colistin-based combination therapy (RR, 1.60; 95% CI, 0.81–3.15).

3.4. Nephrotoxicity

Three studies report the risk of nephrotoxicity according to risk, injury, failure, loss, end stage renal disease (RIFLE) criteria. Colistin monotherapy was not associated with lower nephrotoxicity than colistin combination therapy (RR, 0.98; 95% CI, 0.84–1.21; $I^2 = 0\%$).

4. Discussion

This analysis based on five RCTs with 791 patients showed that the mortality of carbapenem-resistant GNB infections did not change significantly between colistin-based combination therapy and colistin monotherapy. Similar findings were also noted in other comparisons, such as microbiologic response and infection-related mortality. In addition, this result was not affected by the dose of colistin or combined antibiotic regimens. In Zusman's analysis of seven observational studies with 537 patients, colistin monotherapy was associated with an unadjusted odds ratio (OR) of 1.58 (95% CI, 1.03-2.42) for mortality compared with a colistin-carbapenem combination [13]. In addition, colistin monotherapy was found to be associated with higher mortality than colistin-tigecycline, -aminoglycosides, or -fosfomycin combination therapy (uOR, 1.57, 95% CI, 1.06–2.32) based on 10 observational studies and one RCT [13]. In another analysis including 29 observation studies and three RCTs by Vardakas et al. [14], colistin combination therapy was not associated with lower mortality than colistin monotherapy (RR, 0.91; 95% CI, 0.81–1.02). In contrast to the above two analyses that lack enough data from RCTs, the present meta-analysis only enrolled RCTs and used more updated and larger data from two RCTs [18,19] in 2018, especially Paul et al.'s study, which enrolled 406 patients. Except one RCT involving only 39 patients conducted by Makris et al. [18], all of the other four RCTs showed consistent results. Therefore, the level of evidence in this meta-analysis is more solid than that of the previous two analyses [13,14].

Colistin is an important antimicrobial agent for the treatment of carbapenem-resistant or extensively drug resistant *A. baumannii* infections [21,22]. In this meta-analysis, four out of the five studies [15–18] focused on carbapenem-resistant *A. baumannii*, and about 312 (77%) out of 406 cases in another study [19] were caused by carbapenem-resistant *A. baumannii* as well. In the subgroup analysis of carbapenem-resistant *A. baumannii* infections, we found that colistin combination therapy was not associated with lower mortality rate than monotherapy. This finding is in concordance with Chen et al.'s analysis [23] that the clinical response and in-hospital mortality did not differ between colistin monotherapy and colistin-based combination therapy (clinical response—OR, 1.37, 95% CI, 0.86–2.19, p = 0.18; mortality—RR, 0.93, 95% CI, 0.74–1.17, p = 0.54). However, only two RCTs were included in Chen's meta-analysis. By our findings based on five RCTs, the issue that colistin-based combination was not superior to monotherapy for carbapenem-resistant *A. baumannii* infections becomes clearer than previously reported [23].

In this meta-analysis, two RCTs [15,17] compared the effects of colistin monotherapy and colistin–rifampicin combination therapy. We did not find any statistical significance in terms of mortality and microbiologic response. It indicated that colistin monotherapy has a similar treatment outcome to colistin–rifampicin combination therapy. However, further studies are required to confirm this finding.

Three RCTs [16,17,19] in this meta-analysis reported the risk of acute kidney injury, and we found that combination therapy was not associated with a higher risk of nephrotoxicity than monotherapy. However, the antibiotic combination regimen differed in these three RCTs—rifampicin, fosfomycin, and meropenem was used in each study. Thus, we cannot make solid conclusion based our findings. We still need more studies to clarify this issue.

This meta-analysis has one major strength. Only RCTs were included, so the risk of bias should be minimized, and the level of evidence could be strong. However, this meta-analysis also has several limitations. First, the differences in study subjects, disease severity, setting, and type of infections between individual studies made the study population heterogeneous. Second, the number of included RCTs and the study subjects are limited, and the colistin-based combined therapy only included rifampicin, fosfomycin, meropenem, and sulbactam. A further large-scale study with various colistin-based combination regimens is warranted.

In conclusion, based on the analysis of five RCTs, no differences were found in the effects of colistin monotherapy and colistin-based combination therapy against carbapenem-resistant GNB infections. However, additional studies are still needed to evaluate the effect of different colistin-based combination regimens compared with colistin monotherapy in carbapenem-resistant GNB infections, especially for *A. baumannii* infections.

Author Contributions: Conceptualization, I.-L.C., Y.-H.C. and C.-C.L.; Methodology, I.-L.C., Y.-H.C. and C.-C.L.; Formal Analysis, I.-L.C., Y.-H.C. and C.-C.L.; Investigation, C.-C.L. and H.-J.T.; Writing-Original Draft Preparation, C.-C.L. and H.-J.T.; Writing-Review & Editing, H.-J.T.

Conflicts of Interest: The authors declare no conflicts of interest.

Appendix A. List of Terms of the Search Strategy

PubMed

- 1. "colistin" [Mesh]
- 2. "colistin" [All Fields]
- 3. "polymyxins" [All Fields]
- 4. 1 OR 2 OR 3
- 5. "gram-negative bacteria" [MeSH]
- 6. "acinetobacter baumannii" [All Fields]
- 7. "klebsiella pneumoniae" [MeSH Terms]
- 8. "klebs a pneumoniae" [All Fields]
- 9. "pseudomonas aeruginosa" [MeSH Terms]
- 10. "pseudomonas aeruginosa" [All Fields]
- 11. "enterobacteriaceae" [MeSH Terms]
- 12. 5 OR 6 OR 7 OR 8 OR9 OR 10 OR 11
- 13. "randomized" [All Fields]
- 14. "randomised" [All Fields]
- 15. "longitudinal studies" [MeSH Terms]
- 16. "longitudinal studies" [All Fields]
- 17. "prospective" [All Fields]
- 18. 13 OR 14 OR 15 OR 16 OR 17
- 19. 4 AND 12 AND 18

Embase

- 1. colistin
- 2. polymyxin
- 3. 1 OR 2
- 4. gram negative bacteria
- 5. acinetobacter baumannii
- 6. klebsiella pneumonia
- 7. pseudomonas aeruginosa

- 8. enterobacteriaceae
- 9. 4 OR 5 OR 6 OR 7 OR 8
- 10. randomized
- 11. prospective
- 12. 13 OR 14
- 13. 3 AND 9 AND 12

Cochrane

- 1. MeSH descriptor colistin explode all trees
- 2. MeSH descriptor polymyxin explode all trees
- 3. 1 OR 2

References

- 1. Zhang, Y.; Wang, Q.; Yin, Y.; Chen, H.; Jin, L.; Gu, B.; Xie, L.; Yang, C.; Ma, X.; Li, H.; et al. Epidemiology of carbapenem-resistant Enterobacteriaceae infections: Report from the China CRE network. *Antimicrob. Agents Chemother.* **2018**, *62*, e01882-17. [CrossRef] [PubMed]
- 2. Lodise, T.; Ye, M.J.; Zhao, Q. Prevalence of invasive infections due to carbapenem-resistant Enterobacteriaceae among adult patients in US hospitals. *Antimicrob. Agents Chemother.* **2017**, *61*, e00228-17. [CrossRef] [PubMed]
- 3. Logan, L.K.; Weinstein, R.A. The epidemiology of carbapenem-resistant Enterobacteriaceae: The impact and evolution of a global menace. *J. Infect. Dis.* **2017**, *215*, S28–S36. [CrossRef] [PubMed]
- Gurjar, M.; Saigal, S.; Baronia, A.K.; Rao, B.P.; Azim, A.; Poddar, B.; Singh, R.K. Carbapenem-resistant acinetobacter ventilator-associated pneumonia: Clinical characteristics and outcome. *Indian J. Crit. Care Med.* 2013, 17, 129–134. [CrossRef] [PubMed]
- Righi, E.; Peri, A.M.; Harris, P.N.; Wailan, A.M.; Liborio, M.; Lane, S.W.; Paterson, D.L. Global prevalence of carbapenem resistance in neutropenic patients and association with mortality and carbapenem use: Systematic review and meta-analysis. *J. Antimicrob. Chemother.* 2017, 72, 668–677. [CrossRef] [PubMed]
- 6. Shah, P.G.; Shah, S.R. Treatment and outcome of carbapenem-resistant Gram-negative bacilli blood-stream infections in a tertiary care hospital. *J. Assoc. Physicians India* **2015**, *63*, 14–18. [PubMed]
- Katip, W.; Meechoui, M.; Thawornwittayakom, P.; Chinwong, D.; Oberdorfer, P. Efficacy and safety of high loading dose of colistin in multidrug-resistant *Acinetobacter baumannii*: A prospective cohort study. *J. Intensive Care Med.* 2017. [CrossRef] [PubMed]
- 8. Trifi, A.; Abdellatif, S.; Daly, F.; Mahjoub, K.; Nasri, R.; Oueslati, M.; Mannai, R.; Bouzidi, M.; Lakhal, S.B. Efficacy and toxicity of high-dose colistin in multidrug-resistant Gram-negative bacilli infections: A comparative study of a matched series. *Chemotherapy* **2016**, *61*, 190–196. [CrossRef] [PubMed]
- 9. Valachis, A.; Samonis, G.; Kofteridis, D.P. The role of aerosolized colistin in the treatment of ventilator-associated pneumonia: A systematic review and meta-analysis. *Crit. Care Med.* **2015**, *43*, 527–533. [CrossRef] [PubMed]
- 10. Leelasupasri, S.; Santimaleeworagun, W. Antimicrobial susceptibility among colistin, sulbactam, and fosfomycin and a synergism study of colistin in combination with sulbactam or fosfomycin against clinical isolates of carbapenem-resistant *Acinetobacter baumannii*. *J. Pathog.* **2018**. [CrossRef] [PubMed]
- Ku, Y.H.; Chen, C.C.; Lee, M.F.; Chuang, Y.C.; Tang, H.J.; Yu, W.L. Comparison of synergism between colistin, fosfomycin and tigecycline against extended-spectrum beta-lactamase-producing *Klebsiella pneumoniae* isolates or with carbapenem resistance. *J. Microbiol. Immunol. Infect.* 2017, *50*, 931–939. [CrossRef] [PubMed]
- 12. Soudeiha, M.A.H.; Dahdouh, E.A.; Azar, E.; Sarkis, D.K.; Daoud, Z. In vitro evaluation of the colistin-carbapenem combination in clinical isolates of *A. baumannii* using the checkerboard, Etest, and Time-Kill Curve Techniques. *Front. Cell. Infect. Microbiol.* **2017**, *7*, 209. [CrossRef] [PubMed]
- 13. Zusman, O.; Altunin, S.; Koppel, F.; Benattar, Y.D.; Gedik, H.; Paul, M. Polymyxin monotherapy or in combination against carbapenem-resistant bacteria: Systematic review and meta-analysis. *J. Antimicrob. Chemother.* **2017**, *72*, 29–39. [CrossRef] [PubMed]
- 14. Vardakas, K.Z.; Mavroudis, A.D.; Georgiou, M.; Falagas, M.E. Intravenous colistin combination antimicrobial treatment vs. monotherapy: A systematic review and meta-analysis. *Int. J. Antimicrob. Agents* **2018**, *51*, 535–547. [CrossRef] [PubMed]

- Aydemir, H.; Akduman, D.; Piskin, N.; Comert, F.; Horuz, E.; Comert, F.; Horuz, E.; Terzi, A.; Kokturk, F.; Ornek, T.; et al. Colistin vs. the combination of colistin and rifampicin for the treatment of carbapenem-resistant *Acinetobacter baumannii* ventilator-associated pneumonia. *Epidemiol. Infect.* 2013, 141, 1214–1222. [CrossRef] [PubMed]
- Sirijatuphat, R.; Thamlikitkul, V. Preliminary study of colistin versus colistin plus fosfomycin for treatment of carbapenem-resistant *Acinetobacter baumannii* infections. *Antimicrob. Agents Chemother.* 2014, *58*, 5598–5601. [CrossRef] [PubMed]
- 17. Durante-Mangoni, E.; Signoriello, G.; Andini, R.; Mattei, A.; De Cristoforo, M.; Murino, P.; Bassetti, M.; Malacarne, P.; Petrosillo, N.; Galdieri, N.; et al. Colistin and rifampicin compared with colistin alone for the treatment of serious infections due to extensively drug-resistant. *Acinetobacter baumannii*: A multicenter, randomized clinical trial. *Clin. Infect. Dis.* **2013**, *57*, 349–358. [CrossRef] [PubMed]
- Makris, D.; Petinaki, E.; Tsolaki, V.; Manoulakas, E.; Mantzarlis, K.; Apostolopoulou, O.; Sfyras, D.; Zakynthinos, E. Colistin versus colistin combined with ampicillin-sulbactam for multiresistant *Acinetobacter baumannii* ventilator-associated pneumonia treatment: An open-label prospective study. *Indian J. Crit. Care Med.* 2018, 22, 67–77. [PubMed]
- Paul, M.; Daikos, G.L.; Durante-Mangoni, E.; Yahav, D.; Carmeli, Y.; Benattar, Y.D.; Skiada, A.; Andini, R.; Eliakim-Raz, N.; Nutman, A.; et al. Colistin alone versus colistin plus meropenem for treatment of severe infections caused by carbapenem-resistant Gram-negative bacteria: An open-label, randomised controlled trial. *Lancet Infect. Dis.* 2018, *18*, 391–400. [CrossRef]
- 20. Higgins, J.P.; Altman, D.G.; Gøtzsche, P.C.; Jüni, P.; Moher, D.; Oxman, A.D.; Savovic, J.; Schulz, K.F.; Weeks, L.; Sterne, J.A.; et al. The Cochrane Collaboration's tool for assessing risk of bias in randomised trials. *BMJ* **2011**, *343*, d5928. [CrossRef] [PubMed]
- 21. Garnacho-Montero, J.; Amaya-Villar, R.; Ferrándiz-Millón, C.; Díaz-Martín, A.; López-Sánchez, J.M.; Gutiérrez-Pizarraya, A. Optimum treatment strategies for carbapenem-resistant *Acinetobacter baumannii* bacteremia. *Expert Rev. Anti. Infect. Ther.* **2015**, *13*, 769–777. [CrossRef] [PubMed]
- 22. Viehman, J.A.; Nguyen, M.H.; Doi, Y. Treatment options for carbapenem-resistant and extensively drug-resistant *Acinetobacter baumannii* infections. *Drugs* **2014**, *74*, 1315–1333. [CrossRef] [PubMed]
- 23. Chen, Z.; Chen, Y.; Fang, Y.; Wang, X.; Chen, Y.; Qi, Q.; Huang, F.; Xiao, X. Meta-analysis of colistin for the treatment of *Acinetobacter baumannii* infection. *Sci. Rep.* **2015**, *5*, 17091. [CrossRef] [PubMed]



© 2018 by the authors. Licensee MDPI, Basel, Switzerland. This article is an open access article distributed under the terms and conditions of the Creative Commons Attribution (CC BY) license (http://creativecommons.org/licenses/by/4.0/).