



Article

Epidemiology and Prognostic Importance of Atrial Fibrillation in Kidney Transplant Recipients: A Meta-Analysis

Charat Thongprayoon ^{1,†}, Ronpichai Chokesuwattanaskul ^{2,†}, Tarun Bathini ³, Nadeen J. Khoury ⁴, Konika Sharma ⁵, Patompong Ungprasert ⁶, Narut Prasitlumkum ⁷, Narothama Reddy Aeddula ⁸, Kanramon Watthanasuntorn ⁵, Sohail Abdul Salim ⁹, Wisit Kaewput ¹⁰, Felicitas L. Koller ¹¹ and Wisit Cheungpasitporn ^{11,*}

- ¹ Division of Nephrology and Hypertension, Mayo Clinic, Rochester, MN 55905, USA; charat.thongprayoon@gmail.com
- ² Division of Cardiovascular Medicine, Faculty of Medicine, Chulalongkorn University and King Chulalongkorn Memorial Hospital, Thai Red Cross Society, Bangkok 10330, Thailand; drronpichaic@gmail.com
- ³ Department of Internal Medicine, University of Arizona, Tucson, AZ 85721, USA; tarunjacobb@gmail.com
- ⁴ Division of Nephrology and Hypertension, Henry Ford Health System, Detroit, MI 48202, USA; nadeenj.khoury@gmail.com
- ⁵ Department of Internal Medicine, Bassett Medical Center, Cooperstown, NY 13326, USA; drkonika@gmail.com (K.S.); kanramon@gmail.com (K.W.)
- ⁶ Clinical Epidemiology Unit, Department of Research and Development, Faculty of Medicine, Siriraj Hospital, Mahidol University, Bangkok 10700, Thailand; p.ungprasert@gmail.com
- ⁷ Department of Internal Medicine, University of Hawaii, Honolulu, HI 96822, USA; narutprasitlumkum@gmail.com
- ⁸ Division of Nephrology, Department of Medicine, Deaconess Health System, Evansville, IN 47747, USA; dr.anreddy@gmail.com
- ⁹ Division of Nephrology, Department of Medicine, University of Mississippi Medical Center, Jackson, MS 39216, USA; sohail3553@gmail.com
- ¹⁰ Department of Military and Community Medicine, Phramongkutklao College of Medicine, Bangkok 10400, Thailand; wisitnephro@gmail.com
- ¹¹ Department of Transplant and Hepatobiliary Surgery, University of Mississippi Medical Center, Jackson, MS 39216, USA; fkoller@umc.edu
- * Correspondence: wcheungpasitporn@gmail.com
- + Equally contributed to this article.

Received: 2 September 2018; Accepted: 17 October 2018; Published: 19 October 2018



Abstract: This meta-analysis was conducted with the aims to summarize all available evidence on (1) prevalence of pre-existing atrial fibrillation (AF) and/or incidence of AF following kidney transplantation; (2) the outcomes of kidney transplant recipients with AF; and (3) the trends of estimated incidence of AF following kidney transplantation over time. A literature search was conducted utilizing MEDLINE, EMBASE, and the Cochrane Database from inception through March 2018. We included studies that reported (1) prevalence of pre-existing AF or incidence of AF following kidney transplantation or (2) outcomes of kidney transplant recipients with AF. Effect estimates from the individual study were extracted and combined utilizing random-effect, generic inverse variance method of DerSimonian and Laird. The protocol for this meta-analysis is registered with PROSPERO (International Prospective Register of Systematic Reviews; no. CRD42018086192). Eight cohort studies with 137,709 kidney transplant recipients were enrolled. Overall, the pooled estimated prevalence of pre-existing AF in patients undergoing kidney transplantation was 7.0% (95% CI: 5.6–8.8%) and pooled estimated incidence of AF following kidney transplantation was 4.9% (95% CI: 1.7–13.0%). Meta-regression analyses were performed and showed no significant correlations between year of study and either prevalence of pre-existing AF (p = 0.93) or post-operative AF after kidney transplantation (p = 0.16). The pooled odds ratios (OR) of mortality among kidney transplant recipients with AF was 1.86 (3 studies; 95% CI: 1.03–3.35). In addition, AF is also associated with death-censored allograft loss (2 studies; OR: 1.55, 95% CI: 1.02–2.35) and stroke (3 studies; OR: 2.54, 95% CI: 1.11–5.78) among kidney transplant recipients. Despite advances in medicine, incidence of AF following kidney transplant does not seem to decrease over time. In addition, there is a significant association of AF with increased mortality, allograft loss, and stroke after kidney transplantation.

Keywords: atrial fibrillation; kidney transplantation; renal transplantation; transplantation; systematic reviews; meta-analysis

1. Introduction

Atrial fibrillation (AF) is one of the most frequent diagnoses, affecting 3 to 6 million people in the United States, and almost 30 million people worldwide [1–4]. Global prevalence of AF has continued to rise and is expected to reach 50 million people by 2050 [1–6]. Patients with AF carry a higher risk of mortality and adverse cardiovascular events including stroke [7,8]. Among end-stage renal disease (ESRD) patients, given hypercoagulable state [9,10] and hemodynamic changes during dialysis [11], the prevalence of AF is exceptionally high, approximately 12% [12,13], when compared to the prevalence in the general patient population of 2.5% [14]. One-year mortality risk of ESRD patients with AF is twice higher than those without AF [12,15].

Kidney transplantation is the treatment of choice for ESRD and improves the survival and quality of life for the majority of ESRD patients when compared to dialysis [16–20]. While advances in immunosuppression and surgical techniques have led to significant improvement in short-term survival of the renal allograft [21], long-term renal allograft survival is still an ongoing concern [22,23]. While reduced kidney function is an important risk factor for AF development [24], the improvement of renal function after successful kidney transplantation may affect the incidence of AF and potential consequences of AF [25–32]. Conversely, immunosuppressive agents, insulin resistance, and metabolic syndrome after kidney transplantation may also impact on the potential consequences of AF [29,33–35]. In spite of progress in transplant medicine, the trends of incidence of AF following kidney transplantation over time remain unclear [5,25–32,36,37].

Thus, this meta-analysis was conducted with the aim to summarize all available data on (1) prevalence of pre-existing AF and/or incidence of AF following kidney transplantation; (2) the outcomes of kidney transplant recipients with AF; and (3) the trends of estimated incidence of AF following kidney transplantation over time.

2. Methods

2.1. Search Strategy and Literature Review

The protocol for this meta-analysis is registered with PROSPERO (International Prospective Register of Systematic Reviews; no. CRD42018086192). A systematic literature search of MEDLINE (1946 to March 2018), EMBASE (1988 to March 2018), and the Cochrane Database of Systematic Reviews (database inception to March 2018) was conducted (1) to assess prevalence of pre-existing AF and/or incidence of AF following kidney transplantation and (2) to evaluate the outcomes of kidney transplant recipients with AF. The systematic literature review was undertaken independently by two investigators (C.T. and R.C.) using the search strategy that combined the terms of "kidney" or "renal" AND "transplant" OR "transplantation" AND "atrial fibrillation", which is provided in Supplementary materials. No language limitation was applied. A manual search for conceivably relevant studies using references of the included articles was also performed. This study was conducted

by the STROBE (Strengthening the Reporting of Observational Studies in Epidemiology) [38] and the PRISMA (Preferred Reporting Items for Systematic Reviews and Meta-Analysis) statement [39].

2.2. Selection Criteria

Eligible studies must be clinical trials or observational studies (cohort, case-control, or cross-sectional studies) that reported prevalence of pre-existing AF or incidence of AF following kidney transplantation or outcomes of kidney transplant recipients with AF. They must provide the data on prevalence or incidence or effect estimates relative risks (RR), odds ratios (OR), or hazard ratios (HR) with 95% confidence intervals (CI). Retrieved articles were individually reviewed for eligibility by the two investigators (C.T. and R.C.). Discrepancies were addressed and solved by a third investigator (W.C.) and joint consensus. Inclusion was not limited by the size of study. The Newcastle-Ottawa quality assessment scale was applied to evaluate the quality of study for case-control study and outcome of interest for cohort study [40], as shown in Table 1.

2.3. Data Abstraction

A structured data collecting form was used to obtain the following information from each study including title, name of the first author, publication year, year of the study, country where the study was conducted, demographic data of kidney transplant patients, methods used to identify AF, prevalence of pre-existing AF, incidence of postoperative AF, patient outcomes following kidney transplantation, adjusted effect estimates with 95% CI and covariates that were adjusted for in the multivariable analysis.

2.4. Statistical Analysis

Analyses were performed utilizing the Comprehensive Meta-Analysis 3.3 software (version 3; Biostat Inc, Englewood, NJ, USA). Adjusted point estimates from each study were consolidated by the generic inverse variance approach of DerSimonian and Laird, which designated the weight of each study based on its variance [41]. Given the possibility of between-study variance, we used a random-effect model rather than a fixed-effect model. Cochran's Q test and I^2 statistic were applied to determine the between-study heterogeneity. A value of I^2 of 0% to 25% represents insignificant heterogeneity, 26% to 50% low heterogeneity, 51% to 75% moderate heterogeneity and 76–100% high heterogeneity [42]. The presence of publication bias was assessed by the Egger test [43].

Table 1. (a) Main characteristic of studies included in meta-analysis of atrial fibrillation (AF) in patients undergoing kidney transplantation. (b) Main characteristic of studies included in meta-analysis of AF in patients undergoing kidney transplantation.

(a)					
Study	Aull-Watschinger et al. [26]	La Manna et al. [25]	Lenihan et al. [5]	Findlay et al. [28]	
Country	Austria	Italy	USA	UK	
Study design	Cohort	Cohort	Cohort	Cohort	
Study year	2008	2013	2015	2016	
Total number	1633	304	62706	956	
Patients	Kidney or kidney-pancreas transplant patients in a single center	Kidney or kidney/liver transplant patients in a single center	Kidney transplant patients in the US renal Data System	Functioning kidney transplant patients in a single hospital	
Living donor	174/1633 (11%)	N/A	10409/62706 (17%)	N/A	
Anticoagulation	Antiplatelet or anticoagulation 454/1633 (28%)	N/A	N/A	Warfarin 137/956 (14%)	
AF ascertainment	History of AF before kidney transplant; identified by medical record review	Postoperative AF until hospital discharge; identified by medical record review	History of AF before kidney transplant; identified by identified by ICD-9 code 427.3x in Medicare claims	History of AF before kidney transplant; identified by medical record review	
Pre-operative AF Estimated prevalence	122/1633 (7.5%)	16/304 (5.3%)	3794/62706 (6.1%)	88/956 (9.2%)	
Post-operative AF Estimated prevalence	N/A	POAF 25/304 (8.2%) De novo POAF 21/304 (6.9%)	N/A	N/A	
Follow-up	Median 4 (IQR 1.5–6.7) years	Until hospital discharge	Mean 4.9 years	Median 5.4 years	
Outcomes	TIA/stroke 3.30 (1.63–6.67)	POAF and myocardial ischemia 11.58 (0.70–191.06)	Death 1.46 (1.38–1.54) All-cause graft loss 1.41 (1.34–1.48) Death-censored graft loss 1.26 (1.15–1.37) Death-censored ischemic stroke 1.36 (1.10–1.68)	Stroke 4.59 (1.92–10.94) Ischemic stroke in AF 1.72% at 1 year and 4.07% at 3 years Ischemic stroke risk in non-AF 0.72% at 1 year and 2.07% at 3 years	
Confounder adjustment	DM, ejection fraction, C-reactive protein, hyperlipidemia, polycystic kidney disease, duration of dialysis, sex, age, degree of carotid stenosis	None	Age, sex, race, BMI, cause of ESRD, dialysis vintage and modality, SNF utilization, number of hospital days and non-nephrology clinic visits, previous transplants, comorbidities, blood type, PRA, donor age and sex, transplant type, HLA mismatches, cold ischemia time	None	
Newcastle-Ottawa Scale	\$ 3 C 2 O 3	S 3 C 2 O 3	S 4 C 2 O 3	S 3 C 2 O 3	

AF, Atrial Fibrillation; BMI, body mass index; DM, diabetes mellitus; ESRD, end-stage renal disease; HLA, human leukocyte antigen; ICD-9, international classification of diseases, ninth; IQR, interquartile range; N/A, not available; POAF, postoperative atrial fibrillation; PRA, panel reactive antibody; S, C, O, selection, comparability, and outcome; SNF, skilled nursing facility; TIA, transient ischemic attack.

4 of 14

Table 1. Cont.

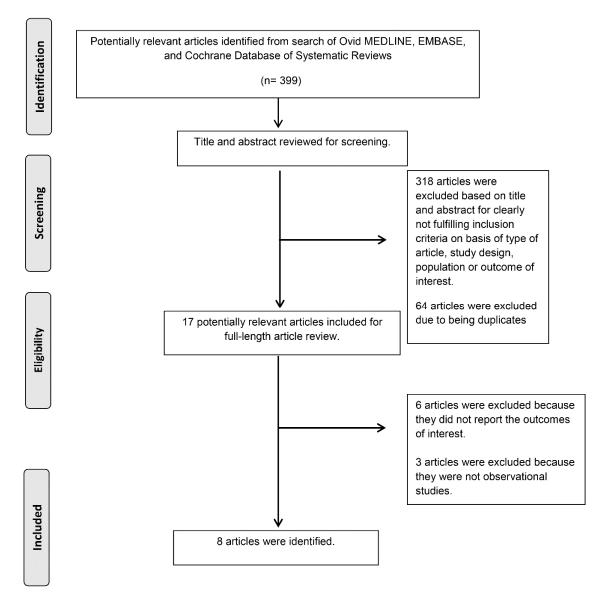
(b)

Study	ady Abbott et al. [29] Lentine et al. [30]		Lentine et al. [31]	Delville et al. [32]	
Country	USA	USA	USA	France	
Study design	Cohort	Cohort	Cohort	Cohort	
Study year	2003	2006	2008	2015	
Total number	39628	31136	1102	244	
Patients	Kidney transplant patients in the US Renal Data System	Kidney transplant patients in the US Renal Data System	Kidney transplant patients in a single center	Kidney transplant patients aged >50 years in a single center	
Living donor	12259/39628 (31%)	6993/31136 (22%)	344/1102 (31%)	N/A	
Anticoagulation	N/A	N/A	N/A	N/A	
AF ascertainment	Hospitalizations for a primary diagnosis of AF; identified by ICD-9 code 427.31	AF after kidney transplant; identified by ICD-9 code 427.3x	New-onset atrial fibrillation after kidney transplant; identified by ECG	New-onset atrial fibrillation after kidney transplant; identified by medical record review and ECG	
Pre-operative AF Estimated prevalence	N/A	N/A	N/A	N/A	
Post-operative AF		New-onset AF At 6 months 810/31136 (2.6%)		13/244 (5.3%)	
	432/39628 (1.1%)	At 12 months 1121/31136 (3.6%)	5-year 50/1102 (4.5%)		
Estimated prevalence		At 36 months 2273/31136 (7.3%)			
Follow-up	Mean 1.89 \pm 1.15 years	Up to 36 months	5 year	1 year	
Outcomes	Mortality 1.34 (1.06–1.69)	Mortality 3.25 (2.92–3.63) Death-censored graft loss 1.93 (1.63–2.29) All-cause graft loss 2.88 (2.60–3.12)	N/A	N/A	
Confounder adjustment	Adjusted but not specified	Age, sex, race, education, employment, BMI, causes of ESRD, dialysis duration, sensitization, comorbid conditions, smoking, alcohol abuse. donor age and source, donor CMV status, degree of HLA matching, induction and maintenance immunosuppression, DGF, post-transplantation complications	N/A	N/A	
Newcastle-Ottawa Scale	S 4 C 1 O 3	S 4 C 2 O 3	S3 C2 Q3	S 3 C 2 O 3	

AF, Atrial Fibrillation; CMV, Cytomegalovirus; DGF, delayed graft function; ECG, electrocardiogram; HLA, human leukocyte antigen; ICD-9, international classification of diseases, ninth; N/A, not available; SNF, skilled nursing facility; S, C, O, selection, comparability, and outcome.

3. Results

A total of 399 potentially eligible articles were identified using our search strategy. After the exclusion of 382 articles based on title and abstract for clearly not fulfilling inclusion criteria on the basis of type of article, study design, population, or outcome of interest, and due to some being duplicates, 17 articles were left for full-length review. Six of them were excluded from the full-length review as they did not report the outcome of interest while three articles were excluded because they were not observational studies. Thus, we included 8 cohort studies [25–32] into the final analysis with 137,709 kidney transplant recipients that were enrolled. Kappa coefficient of agreement for the investigators was 0.87. Disagreements were resolved by a third researcher (W.C.) and joint consensus. The literature retrieval, review, and selection process are demonstrated in Figure 1. The characteristics and quality assessment of the included studies are presented in Table 1 [25–32].





3.1. Prevalence of Pre-Existing AF and Incidence of AF after Kidney Transplantation

Overall, the pooled estimated prevalence of pre-existing AF in patients undergoing kidney transplantation was 7.0% (95% CI: 5.6–8.8%, $I^2 = 86\%$, Figure 2) and the pooled estimated incidence of AF following kidney transplantation was 4.9% (95% CI: 1.7–13.0%, $I^2 = 99\%$, Figure 2). When the data

were limited only to new-onset AF after kidney transplant recipients, pooled estimated incidence of new-onset AF was 4.2% (95% CI: 1.6–10.6%, $I^2 = 94\%$).

A) Prevalence of pre-existing AF

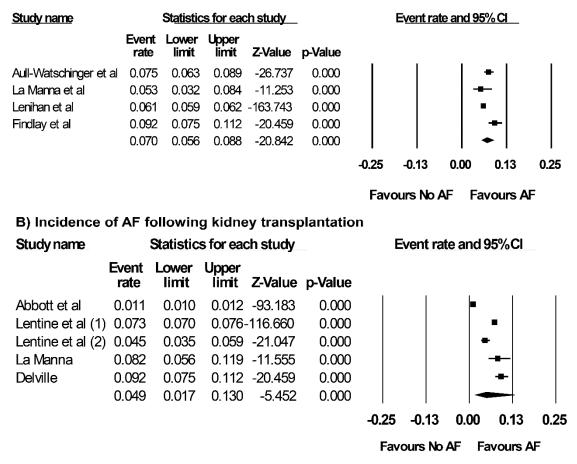


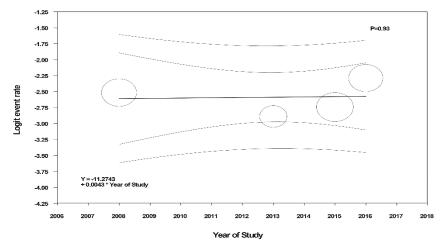
Figure 2. Forest plots of the included studies [5,25,26,28–32] assessing (**A**) prevalence of pre-existing AF in patients undergoing kidney transplantation, and (**B**) incidence of AF following kidney transplantation. A diamond data marker represents the overall rate from each included study (square data marker) and 95% confidence interval.

Meta-regression analyses were performed and showed no significant correlations between year of study and either prevalence of pre-existing AF (p = 0.93) or post-operative AF after kidney transplantation (p = 0.16), as shown in Figure 3.

3.2. Risk Factors of AF and Outcomes of Kidney Transplant Recipients with AF

Reported risk factors associated with AF after kidney transplantation are demonstrated in Table 2 [25,29–31]. Older recipient age [25,29,30], higher BMI, and history of coronary artery disease/acute myocardial infarction have been demonstrated as important risk factors for AF after kidney transplantation. The pooled OR of mortality among kidney transplant recipients with AF was 1.86 (3 studies; 95% CI: 1.03–3.35, $I^2 = 98\%$, Figure 4). In addition, AF is associated with death-censored allograft loss (2 studies; OR: 1.55, 95% CI: 1.02–2.35, $I^2 = 94\%$, Figure 4) and stroke (3 studies; OR: 2.54, 95% CI: 1.11–5.78, $I^2 = 83\%$, Figure 4) among kidney transplant recipients.

A) No significant correlations between year of study and prevalence of pre-existing AF (p =0.93) Regression of Logit event rate on Year of Study



B) No significant correlations between year of study and incidence of post-operative AF (p =0.16) Regression of Logit event rate on Year

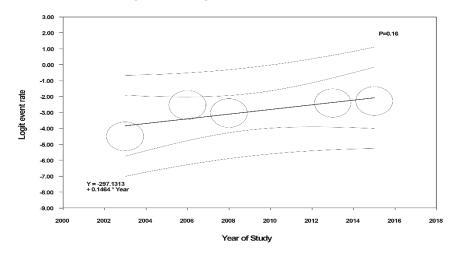


Figure 3. Meta-regression analyses showed (**A**) no significant correlations between year of study and either prevalence of pre-existing AF (p = 0.93) or (**B**) post-operative AF after kidney transplantation (p = 0.16). The solid black line represents the weighted regression line based on variance-weighted least squares. The inner and outer broken lines show the 95% confidence interval and prediction interval around the regression line. The circles indicate log event rates in each study.

Studies	Follow-up Time	Risk Factor Associated with AF after Kidney Transplantation	
Abbott et al. [29]	Mean 1.89 \pm 1.15 years	Older recipient age, higher BMI, DGF, rejection, ESRD due to hypertension, cyclosporine use, Graft loss	
Lentine et al. [30]	Up to 36 months	Older recipient age, male sex, Caucasian, non-Hispanic, ESRD due to hypertension, longer dialysis duration before transplant, CAD, DGF, older donor age, post-transplantation complications (hypertension, anemia, new-onset diabetes, MI, graft failure)	
La Manna et al. [25]	Until hospital discharge	Older age, kidney/liver transplant, history of acute myocardial infarction	
Lentine et al. [31]	5 year	BMI	

Table 2. Risk factor associated with AF after kidney transplantation.

AF, Atrial Fibrillation; BMI, body mass index; CAD, coronary artery disease; DGF, delayed graft function; ESRD, end-stage renal disease; MI, myocardial infarction.

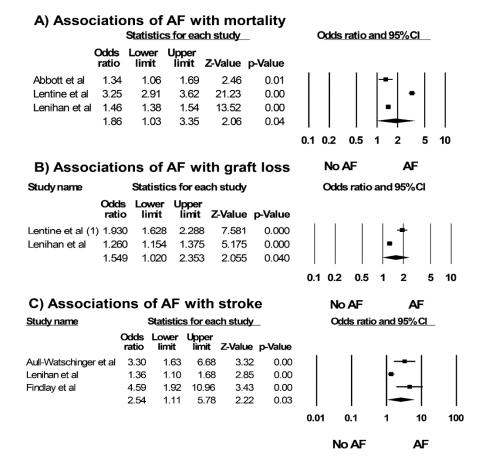


Figure 4. Associations of AF with (**A**) mortality, (**B**) death-censored allograft loss and (**C**) stroke among kidney transplant recipients from included studies [5,26,28–31]. A diamond data marker represents the overall rate from each included study (square data marker) and 95% confidence interval.

3.3. Evaluation for Publication Bias

Funnel plots (Supplementary Figures S1 and S2) and Egger's regression asymmetry tests were performed to evaluate for publication bias in analyses evaluating prevalence of pre-existing AF and incidence of postoperative AF in kidney transplant patients, respectively. There was no significant publication bias in both analyses evaluating prevalence of pre-existing AF and incidence of postoperative AF in kidney transplant patients, p = 0.33 and p = 0.68, respectively.

4. Discussion

In this meta-analysis, we demonstrated that ESRD patients who underwent kidney transplantation had a prevalence of AF of 7.0%. In addition, our study showed the pooled incidence of AF after kidney transplantation of 4.9%. Our findings showed a statistically significant association of AF after kidney transplantation with 1.9-fold increased risk of mortality, 1.6-fold increased risk of renal allograft loss, and 2.5-fold increased risk of stroke after kidney transplantation.

Based on the findings from our meta-analysis, the prevalence of pre-existing of AF among ESRD patients undergoing kidney transplantation is higher than the 2.5% prevalence in the general patient population of, [14] although it is lower than the 12% prevalence in overall ESRD patients [12,13], and the 6% prevalence in patients with end-stage liver disease undergoing liver transplantation [44]. Since not all ESRD patients are candidates for kidney transplantation due to their significant comorbidities, it is not surprising that the prevalence of AF among ESRD patients undergoing kidney transplantation from our study is lower than the prevalence among ESRD population in general. Following kidney transplantation, we demonstrated that approximately 4% of kidney transplant recipients

developed new-onset AF. There are several explanations as to why kidney transplantation promotes the occurrence of AF during postoperative period. First, although hemodynamic instability during kidney transplantation is not as common as liver transplantation [45,46], conventional postoperative stress could provoke AF through hemodynamic instability [47–49]. In addition, hypertension and obesity, known risk factors for AF, are also common among kidney transplant recipients [31,50]. Furthermore, immunosuppressive agents are known to be associated with insulin resistance and metabolic syndrome after kidney transplantation (such as calcineurin inhibitors-induced diabetes mellitus [33] and mammalian target of rapamycin (mTOR) inhibitors-associated dyslipidemia [34]), which are important risk factors for AF [29,35]. Consistently, the majority of the included studies in our systematic reviews identified older recipient age [25,29,30], higher BMI, and a history of coronary artery disease/acute myocardial as predictors for AF development after kidney transplantation.

Leading causes of long-term mortality in kidney transplant recipients are cardiovascular complications, which, other than AF, include heart failure and myocardial infarction [51–53]. These cardiovascular complications were also considered as potential risk modification strategy that should not be overlooked. In general population, AF can put the patients at higher mortality risk compared to those without AF [54]. In addition to mortality risk, our study also revealed the associations of AF with renal allograft loss and stroke among kidney transplant recipients. There are several mechanisms that put the kidney transplant patients with AF at higher risk of postoperative morbidity and mortality compared to those without AF. Although high mortality in kidney transplant recipients with AF may have been contributed by other cardiovascular risks associated with AF (such as congestive heart failure and coronary artery disease) at the time even before kidney transplantation, studies have also demonstrated that AF after kidney transplantation itself is independently associated with increased mortality, morbidity, number of hospitalizations, and high healthcare cost [26,27,29,30]. In addition, amiodarone-tacrolimus interaction leading to QT prolongation and fatal arrhythmias in kidney transplantations have been reported [55,56]. Thus, this combination should be cautiously used with careful monitoring.

There are several limitations in our systematic review and meta-analysis. First, statistical heterogeneities were present in our study. Possible explanations for this heterogeneity include the differences in the methodology of diagnosis of AF and patient characteristics in each study. Despite these heterogeneities, meta-regression demonstrated no significant correlation between year of study and incidence of AF after kidney transplantation, representing no potential improvement in incidence of AF after kidney transplantation over time. Second, duration of follow up during the postoperative period by several studies assessing AF was just until hospital discharge or up to one-year post-transplantation [25,32]. Although the majority of cases of AF following kidney transplantation developed within the first year after kidney transplantation [25–32], the true incidence of AF might have been slightly higher. Third, while we demonstrated high mortality and stroke risks in kidney transplant recipients with AF, it remains unclear if anticoagulation use (warfarin and novel agents) in kidney transplant population with AF are needed [27,28,57]. Last, this is a meta-analysis of observational studies, and as such, it could only reveal association, not a causal-effect relationship, between kidney transplantation and AF.

5. Conclusions

In spite of progress in transplant medicine, incidence of AF following kidney transplants does not seem to decrease over time. When compared to those without AF, this meta-analysis shows that kidney transplant recipients with AF may carry higher risks of mortality, renal allograft loss, and stroke.

Supplementary Materials: The following are available online at http://www.mdpi.com/2077-0383/7/10/370/s1, Figure S1: Funnel plot evaluating prevalence of pre-existing AF in kidney transplant patients, Figure S2: Funnel plot evaluating incidence of postoperative AF in kidney transplant patients, online Data S1: Search terms for systematic review.

Author Contributions: Conceptualization, T.B., N.J.K., K.S., P.U., N.P., N.R.A., W.K. and W.C.; Data curation, C.T. and R.C.; Formal analysis, W.C.; Funding acquisition, C.T. and R.C.; Investigation, C.T., R.C. and W.C.; Methodology, P.U., N.P., W.K. and W.C.; Project administration, T.B.; Resources, K.W.; Software, K.W.; Supervision, W.C.; Validation, C.T., R.C. and W.C.; Writing—original draft, C.T.; Writing—review & editing, R.C., T.B., N.J.K., K.S., P.U., N.P., N.R.A., K.W., S.A.S., F.L.K., W.K. and W.C.

Funding: This research received no external funding.

Acknowledgments: None. All authors had access to the data and played essential roles in writing of the manuscript.

Conflicts of Interest: The authors deny any conflict of interest.

References

- Lip, G.Y.H.; Brechin, C.M.; Lane, D.A. The global burden of atrial fibrillation and stroke: A systematic review of the epidemiology of atrial fibrillation in regions outside North America and Europe. *Chest* 2012, 142, 1489–1498. [CrossRef] [PubMed]
- 2. Schnabel, R.B.; Yin, X.; Gona, P.; Larson, M.G.; Beiser, A.S.; McManus, D.D.; Newton-Cheh, C.; Lubitz, S.A.; Magnani, J.W.; Ellinor, P.T.; et al. 50 year trends in atrial fibrillation prevalence, incidence, risk factors, and mortality in the Framingham Heart Study: A cohort study. *Lancet* **2015**, *386*, 154–162. [CrossRef]
- 3. Zoni-Berisso, M.; Lercari, F.; Carazza, T.; Domenicucci, S. Epidemiology of atrial fibrillation: European perspective. *Clin. Epidemiol.* **2014**, *6*, 213–220. [CrossRef] [PubMed]
- Andrade, J.; Khairy, P.; Dobrev, D.; Nattel, S. The clinical profile and pathophysiology of atrial fibrillation: Relationships among clinical features, epidemiology, and mechanisms. *Circ. Res.* 2014, 114, 1453–1468. [CrossRef] [PubMed]
- Lenihan, C.R.; Montez-Rath, M.E.; Scandling, J.D.; Turakhia, M.P.; Winkelmayer, W.C. Outcomes after kidney transplantation of patients previously diagnosed with atrial fibrillation. *Am. J. Transplant.* 2013, 13, 1566–1575. [CrossRef] [PubMed]
- Miyasaka, Y.; Barnes, M.E.; Gersh, B.J.; Cha, S.S.; Bailey, K.R.; Abhayaratna, W.P.; Seward, J.B.; Tsang, T.S. Secular trends in incidence of atrial fibrillation in Olmsted County, Minnesota, 1980 to 2000, and implications on the projections for future prevalence. *Circulation* 2006, *114*, 119–125. [CrossRef] [PubMed]
- January, C.T.; Wann, L.S.; Alpert, J.S.; Calkins, H.; Cigarroa, J.E.; Cleveland, J.C., Jr.; Conti, J.B.; Ellinor, P.T.; Ezekowitz, M.D.; Field, M.E.; et al. American College of Cardiology/American Heart Association Task Force on Practice G. 2014 AHA/ACC/HRS Guideline for the Management of Patients with Atrial Fibrillation: A Report of the American College of Cardiology/American Heart Association Task Force on Practice Guidelines and the Heart Rhythm Society. J. Am. Coll. Cardiol. 2014, 64, e1–e76. [CrossRef] [PubMed]
- Odutayo, A.; Wong, C.X.; Hsiao, A.J.; Hopewell, S.; Altman, D.G.; Emdin, C.A. Atrial fibrillation and risks of cardiovascular disease, renal disease, and death: Systematic review and meta-analysis. *BMJ* 2016, 354. [CrossRef] [PubMed]
- 9. Abbott, K.C.; Trespalacios, F.C.; Taylor, A.J.; Agodoa, L.Y. Atrial fibrillation in chronic dialysis patients in the United States: Risk factors for hospitalization and mortality. *BMC Nephrol.* **2003**, *4*. [CrossRef]
- 10. Bauer, A.; Limperger, V.; Nowak-Gottl, U. End-stage renal disease and thrombophilia. *Hamostaseologie* **2016**, *36*, 103–107. [CrossRef] [PubMed]
- 11. Mavrakanas, T.A.; Charytan, D.M. Cardiovascular complications in chronic dialysis patients. *Curr. Opin. Nephrol. Hypertens.* **2016**, *25*, 536–544. [CrossRef] [PubMed]
- 12. Zimmerman, D.; Sood, M.M.; Rigatto, C.; Holden, R.M.; Hiremath, S.; Clase, C.M. Systematic review and meta-analysis of incidence, prevalence and outcomes of atrial fibrillation in patients on dialysis. *Nephrol. Dial. Transplant.* **2012**, *27*, 3816–3822. [CrossRef] [PubMed]
- 13. Bansal, N.; Hsu, C.Y.; Go, A.S. Intersection of cardiovascular disease and kidney disease: Atrial fibrillation. *Curr. Opin. Nephrol. Hypertens.* **2014**, 23, 275–282. [CrossRef] [PubMed]
- Chugh, S.S.; Havmoeller, R.; Narayanan, K.; Singh, D.; Rienstra, M.; Benjamin, E.J.; Gillum, R.F.; Kim, Y.H.; McAnulty, J.H., Jr.; Zheng, Z.J.; et al. Worldwide epidemiology of atrial fibrillation: A Global Burden of Disease 2010 Study. *Circulation* 2014, 129, 837–847. [CrossRef] [PubMed]
- 15. Winkelmayer, W.C.; Patrick, A.R.; Liu, J.; Brookhart, M.A.; Setoguchi, S. The increasing prevalence of atrial fibrillation among hemodialysis patients. *J. Am. Soc. Nephrol.* **2011**, *22*, 349–357. [CrossRef] [PubMed]

- Schold, J.D.; Buccini, L.D.; Goldfarb, D.A.; Flechner, S.M.; Poggio, E.D.; Sehgal, A.R. Association between kidney transplant center performance and the survival benefit of transplantation versus dialysis. *Clin. J. Am. Soc. Nephrol.* 2014, *9*, 1773–1780. [CrossRef] [PubMed]
- Kaballo, M.A.; Canney, M.; O'Kelly, P.; Williams, Y.; O'Seaghdha, C.M.; Conlon, P.J. A comparative analysis of survival of patients on dialysis and after kidney transplantation. *Clin. Kidney J.* 2018, *11*, 389–393. [CrossRef] [PubMed]
- 18. Wolfe, R.A.; Ashby, V.B.; Milford, E.L.; Ojo, A.O.; Ettenger, R.E.; Agodoa, L.Y.; Held, P.J.; Port, F.K. Comparison of mortality in all patients on dialysis, patients on dialysis awaiting transplantation, and recipients of a first cadaveric transplant. *N. Engl. J. Med.* **1999**, *341*, 1725–1730. [CrossRef] [PubMed]
- 19. Laupacis, A.; Keown, P.; Pus, N.; Krueger, H.; Ferguson, B.; Wong, C.; Muirhead, N. A study of the quality of life and cost-utility of renal transplantation. *Kidney Int.* **1996**, *50*, 235–242. [CrossRef] [PubMed]
- Gill, J.S.; Tonelli, M.; Johnson, N.; Kiberd, B.; Landsberg, D.; Pereira, B.J. The impact of waiting time and comorbid conditions on the survival benefit of kidney transplantation. *Kidney Int.* 2005, *68*, 2345–2351. [CrossRef] [PubMed]
- Hariharan, S.; Johnson, C.P.; Bresnahan, B.A.; Taranto, S.E.; McIntosh, M.J.; Stablein, D. Improved graft survival after renal transplantation in the United States, 1988 to 1996. *N. Engl. J. Med.* 2000, 342, 605–612. [CrossRef] [PubMed]
- 22. Meier-Kriesche, H.U.; Schold, J.D.; Kaplan, B. Long-term renal allograft survival: Have we made significant progress or is it time to rethink our analytic and therapeutic strategies? *Am. J. Transplant.* **2004**, *4*, 1289–1295. [CrossRef] [PubMed]
- Wazna, E.; Pazik, J.; Perkowska-Ptasinska, A.; Durlik, M. Does histopathology of implanted kidney according to Banff 07 help predict long-term transplantation outcome? *Transplant. Proc.* 2018, *50*, 1765–1768. [CrossRef] [PubMed]
- 24. Bansal, N.; Zelnick, L.R.; Alonso, A.; Benjamin, E.J.; de Boer, I.H.; Deo, R.; Katz, R.; Kestenbaum, B.; Mathew, J.; Robinson-Cohen, C.; et al. eGFR and Albuminuria in Relation to Risk of Incident Atrial Fibrillation: A Meta-Analysis of the Jackson Heart Study, the Multi-Ethnic Study of Atherosclerosis, and the Cardiovascular Health Study. *Clin. J. Am. Soc. Nephrol.* **2017**, *12*, 1386–1398. [CrossRef] [PubMed]
- 25. La Manna, G.; Boriani, G.; Capelli, I.; Marchetti, A.; Grandinetti, V.; Spazzoli, A.; Dalmastri, V.; Todeschini, P.; Rucci, P.; Stefoni, S. Incidence and predictors of postoperative atrial fibrillation in kidney transplant recipients. *Transplantation* **2013**, *96*, 981–986. [CrossRef] [PubMed]
- Aull-Watschinger, S.; Konstantin, H.; Demetriou, D.; Schillinger, M.; Habicht, A.; Horl, W.H.; Watschinger, B. Pre-transplant predictors of cerebrovascular events after kidney transplantation. *Nephrol. Dial. Transplant.* 2008, 23, 1429–1435. [CrossRef] [PubMed]
- 27. Lenihan, C.R.; Montez-Rath, M.E.; Shen, J.I.; Scandling, J.D.; Turakhia, M.P.; Chang, T.I.; Winkelmayer, W.C. Correlates and outcomes of warfarin initiation in kidney transplant recipients newly diagnosed with atrial fibrillation. *Nephrol. Dial. Transplant.* **2015**, *30*, 321–329. [CrossRef] [PubMed]
- 28. Findlay, M.D.; Thomson, P.C.; MacIsaac, R.; Jardine, A.G.; Patel, R.K.; Stevens, K.K.; Rutherford, E.; Clancy, M.; Geddes, C.C.; Dawson, J.; et al. Risk factors and outcome of stroke in renal transplant recipients. *Clin. Transplant.* **2016**, *30*, 918–924. [CrossRef] [PubMed]
- 29. Abbott, K.C.; Reynolds, J.C.; Taylor, A.J.; Agodoa, L.Y. Hospitalized atrial fibrillation after renal transplantation in the United States. *Am. J. Transplant.* **2003**, *3*, 471–476. [CrossRef] [PubMed]
- Lentine, K.L.; Schnitzler, M.A.; Abbott, K.C.; Li, L.; Xiao, H.; Burroughs, T.E.; Takemoto, S.K.; Willoughby, L.M.; Gavard, J.A.; Brennan, D.C. Incidence, predictors, and associated outcomes of atrial fibrillation after kidney transplantation. *Clin. J. Am. Soc. Nephrol.* 2006, 1, 288–296. [CrossRef] [PubMed]
- 31. Lentine, K.L.; Rocca-Rey, L.A.; Bacchi, G.; Wasi, N.; Schmitz, L.; Salvalaggio, P.R.; Abbott, K.C.; Schnitzler, M.A.; Neri, L.; Brennan, D.C. Obesity and cardiac risk after kidney transplantation: Experience at one center and comprehensive literature review. *Transplantation* **2008**, *86*, 303–312. [CrossRef]
- 32. Delville, M.; Sabbah, L.; Girard, D.; Elie, C.; Manceau, S.; Piketty, M.; Martinez, F.; Mejean, A.; Legendre, C.; Sberro-Soussan, R. Prevalence and predictors of early cardiovascular events after kidney transplantation: Evaluation of pre-transplant cardiovascular work-up. *PLoS ONE* **2015**, *10*. [CrossRef]
- 33. Rodriguez-Rodriguez, A.E.; Trinanes, J.; Porrini, E.; Velazquez-Garcia, S.; Fumero, C.; Vega-Prieto, M.J.; Diez-Fuentes, M.L.; Luis Lima, S.; Salido, E.; Torres, A. Glucose homeostasis changes and pancreatic

beta-cell proliferation after switching to cyclosporin in tacrolimus-induced diabetes mellitus. *Nefrologia* **2015**, 35, 264–272. [CrossRef] [PubMed]

- 34. Holdaas, H.; Potena, L.; Saliba, F. mTOR inhibitors and dyslipidemia in transplant recipients: a cause for concern? *Transplant. Rev. (Orlando)* 2015, *29*, 93–102. [CrossRef] [PubMed]
- 35. Pisano, G.; Fracanzani, A.L.; Caccamo, L.; Donato, M.F.; Fargion, S. Cardiovascular risk after orthotopic liver transplantation, a review of the literature and preliminary results of a prospective study. *World J. Gastroenterol.* **2016**, *22*, 8869–8882. [CrossRef] [PubMed]
- 36. Muller-Deile, J.; Schwarz, A.; Menne, J. Thromboembolism in renal transplant artery due to atrial fibrillation. *Clin. Nephrol. Case Stud.* **2013**, *1*, 10–13. [CrossRef] [PubMed]
- Hristova, M.; van Beek, C.; Schurgers, L.J.; Lanske, B.; Danziger, J. Rapidly progressive severe vascular calcification sparing the kidney allograft following warfarin initiation. *Am. J. Kidney Dis.* 2010, *56*, 1158–1162. [CrossRef] [PubMed]
- 38. von Elm, E.; Altman, D.G.; Egger, M.; Pocock, S.J.; Gotzsche, P.C.; Vandenbroucke, J.P. The strengthening the reporting of observational studies in epidemiology (STROBE) statement: Guidelines for reporting observational studies. *PLoS Med.* **2007**, *4*. [CrossRef] [PubMed]
- 39. Moher, D.; Liberati, A.; Tetzlaff, J.; Altman, D.G. Preferred reporting items for systematic reviews and meta-analyses: The PRISMA statement. *PLoS Med.* **2009**, *6*. [CrossRef] [PubMed]
- 40. Stang, A. Critical evaluation of the Newcastle-Ottawa scale for the assessment of the quality of nonrandomized studies in meta-analyses. *Eur. J. Epidemiol.* **2010**, *25*, 603–605. [CrossRef] [PubMed]
- 41. DerSimonian, R.; Laird, N. Meta-analysis in clinical trials. Control. Clin. Trials 1986, 7, 177–188. [CrossRef]
- 42. Higgins, J.P.; Thompson, S.G.; Deeks, J.J.; Altman, D.G. Measuring inconsistency in meta-analyses. *BMJ* 2003, 327, 557–560. [CrossRef] [PubMed]
- 43. Easterbrook, P.J.; Berlin, J.A.; Gopalan, R.; Matthews, D.R. Publication bias in clinical research. *Lancet* **1991**, 337, 867–872. [CrossRef]
- VanWagner, L.B.; Serper, M.; Kang, R.; Levitsky, J.; Hohmann, S.; Abecassis, M.; Skaro, A.; Lloyd-Jones, D.M. Factors associated with major adverse cardiovascular events after liver transplantation among a national sample. *Am. J. Transplant.* 2016, *16*, 2684–2694. [CrossRef] [PubMed]
- 45. Bezinover, D.; McQuillan, P.; Rossignol, J.; Uemura, T.; Kadry, Z.; Janicki, P. Vasoplegic shock during liver transplantation: Is the preoperative cGMP plasma level a potential predictor of hemodynamic instability? *Med. Sci. Monit.* **2010**, *16*, CS114–CS117. [PubMed]
- 46. Rudnick, M.R.; Marchi, L.D.; Plotkin, J.S. Hemodynamic monitoring during liver transplantation: A state of the art review. *World J. Hepatol.* **2015**, *7*, 1302–1311. [CrossRef] [PubMed]
- 47. Gallegos-Orozco, J.F.; Charlton, M.R. Predictors of cardiovascular events after liver transplantation. *Clin. Liver Dis.* **2017**, *21*, 367–379. [CrossRef] [PubMed]
- 48. Bruhl, S.R.; Vetteth, S.; Rees, M.; Grubb, B.P.; Khouri, S.J. Post-reperfusion syndrome during renal transplantation: A retrospective study. *Int. J. Med. Sci.* **2012**, *9*, 391–396. [CrossRef] [PubMed]
- 49. Sun, W.Z.; Huang, F.Y.; Fan, S.Z.; Chen, T.L.; Lee, B.H.; Lee, T.S.; Chen, K.M. Evaluation of systemic hemodynamic effects on post-transplant perfusion to renal allograft. *Ma Zui Xue Za Zhi* **1990**, *28*, 35–42. [PubMed]
- 50. Schwenger, V.; Zeier, M.; Ritz, E. Hypertension after renal transplantation. *Ann. Transplant.* **2001**, *6*, 25–30. [CrossRef] [PubMed]
- 51. Lentine, K.L.; Costa, S.P.; Weir, M.R.; Robb, J.F.; Fleisher, L.A.; Kasiske, B.L.; Carithers, R.L.; Ragosta, M.; Bolton, K.; Auerbach, A.D.; et al. Cardiac disease evaluation and management among kidney and liver transplantation candidates: A scientific statement from the American Heart Association and the American College of Cardiology Foundation. *J. Am. Coll. Cardiol.* **2012**, *60*, 434–480. [CrossRef] [PubMed]
- Lentine, K.L.; Rocca Rey, L.A.; Kolli, S.; Bacchi, G.; Schnitzler, M.A.; Abbott, K.C.; Xiao, H.; Brennan, D.C. Variations in the risk for cerebrovascular events after kidney transplant compared with experience on the waiting list and after graft failure. *Clin. J. Am. Soc. Nephrol.* 2008, *3*, 1090–1101. [CrossRef] [PubMed]
- Glicklich, D.; Vohra, P. Cardiovascular risk assessment before and after kidney transplantation. *Cardiol. Rev.* 2014, 22, 153–162. [CrossRef] [PubMed]

- 54. January, C.T.; Wann, L.S.; Alpert, J.S.; Calkins, H.; Cigarroa, J.E.; Cleveland, J.C., Jr.; Conti, J.B.; Ellinor, P.T.; Ezekowitz, M.D.; Field, M.E.; et al. 2014 AHA/ACC/HRS guideline for the management of patients with atrial fibrillation: Executive summary: A report of the American College of Cardiology/American Heart Association Task Force on practice guidelines and the Heart Rhythm Society. *Circulation* 2014, 130, 2071–2104. [CrossRef] [PubMed]
- 55. Kisters, K.; Cziborra, M.; Funke, C.; Brylak, S.; Hausberg, M. Amiodarone-tacrolimus interaction in kidney transplantation. *Clin. Nephrol.* **2008**, *70*, 563. [CrossRef] [PubMed]
- 56. Burger, C.I.; Clase, C.M.; Gangji, A.S. Case report: Drug interaction between tacrolimus and amiodarone with QT prolongation. *Transplantation* **2010**, *89*, 1166–1167. [CrossRef] [PubMed]
- Malyszko, J.; Lopatowska, P.; Mlodawska, E.; Musialowska, D.; Malyszko, J.S.; Tomaszuk-Kazberuk, A. Atrial fibrillation in kidney transplant recipients: Is there a place for the novel drugs? *Nephrol. Dial. Transplant.* 2017, 33, 1304–1309. [CrossRef] [PubMed]



© 2018 by the authors. Licensee MDPI, Basel, Switzerland. This article is an open access article distributed under the terms and conditions of the Creative Commons Attribution (CC BY) license (http://creativecommons.org/licenses/by/4.0/).