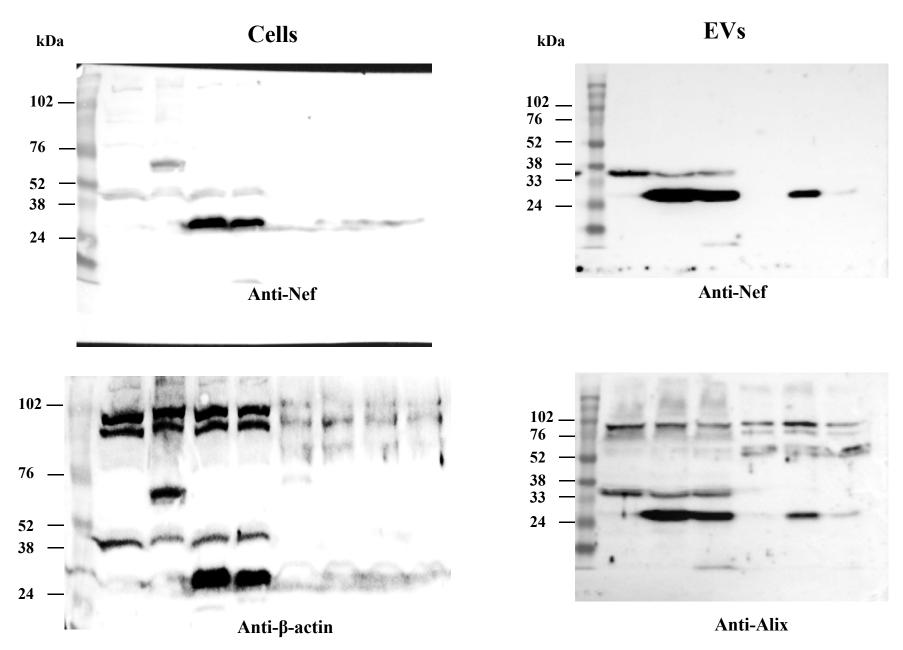
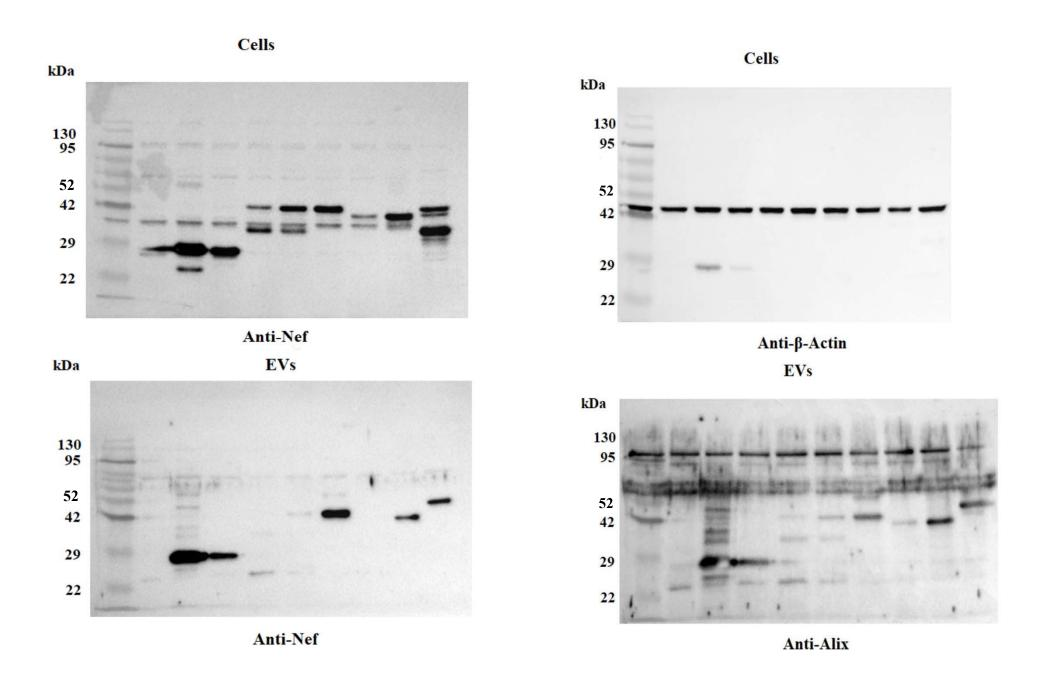


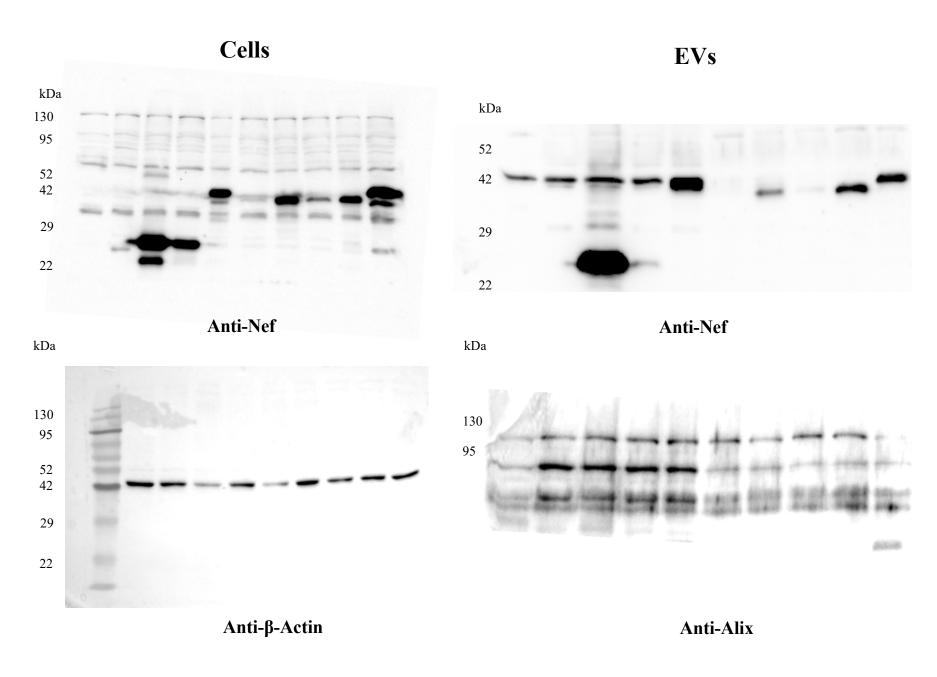
Figure S1. Both nucleotide and amino acid sequence of NefmutPL.




**Figure S2**. Western blot analysis for the expression of Nef<sup>mut</sup> and Nef<sup>mut</sup>PL in transfected HEK293T cells and respective EVs. Raw data.



**Figure S3**. Western blot analysis for the expression of Nef<sup>mut</sup>/E6 and Nef<sup>mut</sup>PL/E6 in transfected HEK293T cells and respective EVs. Raw data.



**Figure S4**. Western blot analysis for the expression of Nef<sup>mut</sup>/E7 and Nef<sup>mut</sup>PL/E7 in transfected HEK293T cells and respective EVs. Raw data.



**Figure S5**. Western blot analysis for the expression of Nef<sup>mut</sup>/S1, Nef<sup>mut</sup>/S2 and Nef<sup>mut</sup>PL/S1 and Nef<sup>mut</sup>PL/S2 in transfected HEK293T cells and respective EVs. Raw data.