

Article

Continuing Medical Education Improves Physician Communication Skills and Increases Likelihood of Pediatric Vaccination: Findings from the Pediatric Influenza Vaccination **Optimization Trial (PIVOT)—II**

William A. Fisher ^{1,*}, Vladimir Gilca², Michelle Murti³, Alison Orth ⁴, Hartley Garfield⁵, Paul Roumeliotis⁶, Emmanouil Rampakakis⁷, Vivien Brown⁸, John Yaremko^{9,10}, Paul Van Buynder¹¹, Constantina Boikos¹² and James A. Mansi¹²

- 1 Department of Psychology, Western University, London, ON N6A 3K7, Canada
- 2 Department of Social and Preventive Medicine, Québec Public Health Institute, Laval University, Québec City, QC G1V 5B3, Canada
- 3 Dalla Lana School of Public Health, University of Toronto, Toronto, ON M5T 3M7, Canada
- 4 Fraser Health Authority, Vancouver, BC V3T 0H1, Canada
- 5 The Hospital for Sick Children, University of Toronto, Toronto, ON M5G 1X8, Canada
- 6 Eastern Ontario Health Unit, Cornwall, ON K6J 5T1, Canada
- JSS Medical Research, Montreal, QC H4S 1N8, Canada
- 8 Department of Family and Community Medicine, University of Toronto, Toronto, ON M5G 1V7, Canada 9
 - The Montreal Children's Hospital, Montreal, QC H4A 3J1, Canada
- 10 Department of Pediatrics, McGill University, Montreal, QC H3A 0G4, Canada
- 11 School of Medicine, Griffith University, University of Western Australia, Perth, WA 6009, Australia
- 12 Seqirus, Montreal, QC H9H 4M7, Canada
 - Correspondence: fisher@uwo.ca

7

Abstract: This study evaluated the impact of a continuing medical education (CME) program that emphasized actionable information, motivation to act, and skills to strengthen physician recommendations for seasonal influenza vaccination in children 6 through 23 months of age for whom influenza immunization rates are suboptimal. Physicians were randomly assigned to an accredited CME program or to no CME. Participants completed pre- and post-study questionnaires. Influenza immunization rates were compared between groups. A total of 33 physicians in the CME group and 35 in the control group documented 292 and 322 healthy baby visits, respectively. Significantly more parents immunized their children against influenza after interacting with CME-trained physicians than those with no CME training (52.9% vs. 40.7%; p = 0.007). The odds ratio for vaccination after visits with CME-trained physicians was 1.52 (95% confidence interval 1.09 to 2.12; p = 0.014), which was unaffected by the socioeconomic status of parents. Parents who discussed influenza vaccination with CME-trained physicians were 20% more likely to choose an approved but publicly unfunded adjuvanted pediatric influenza vaccine. The percentages of physicians reporting the highest levels of knowledge, ability, and confidence doubled or tripled after the CME intervention. Significantly more parents immunized very young children after interacting with physicians who had undergone CME training.

Keywords: influenza; childhood vaccination; parental acceptance; vaccine hesitancy; education

1. Introduction

Each year, approximately 13% of children younger than 5 years, or roughly 90 million worldwide, contract influenza [1,2]. Influenza-related death rates for children \leq 5 years range between 2.1 and 23.8 per 100,000 population across the globe, and influenza accounts for 10% of pediatric hospitalizations for respiratory illnesses [3,4]. The highest percentages of hospitalizations and death are among children younger than 2 years [5].



Citation: Fisher, W.A.; Gilca, V.; Murti, M.; Orth, A.; Garfield, H.; Roumeliotis, P.; Rampakakis, E.; Brown, V.; Yaremko, J.; Van Buynder, P.; et al. Continuing Medical Education Improves Physician Communication Skills and Increases Likelihood of Pediatric Vaccination: Findings from the Pediatric Influenza Vaccination Optimization Trial (PIVOT)-II. Vaccines 2023, 11, 17. https:// doi.org/10.3390/vaccines11010017

Academic Editors: Veeranoot Nissapatorn, Maria de Lourdes Pereira and Ehsan Ahmadpour

Received: 7 September 2022 Revised: 12 December 2022 Accepted: 15 December 2022 Published: 21 December 2022



Copyright: © 2022 by the authors. Licensee MDPI, Basel, Switzerland. This article is an open access article distributed under the terms and conditions of the Creative Commons Attribution (CC BY) license (https:// creativecommons.org/licenses/by/ 4.0/).



Roughly 10% to 20% of Canadians are infected with influenza during influenza season [6], and large numbers of hospitalizations and deaths are attributable to influenza annually [1]. Although infection rates are highest in children 5–9 years of age, children \leq 2 years have the highest rates of serious illness and mortality, along with older adults (\geq 65 years) and individuals with underlying medical conditions [7]. This pattern of age-related vulnerability to influenza, and related morbidity and mortality, is commonly observed worldwide [3].

Vaccination against influenza remains the most important public health strategy to prevent influenza-associated morbidity and mortality. Infants and children 6 through 23 months of age have a high risk of complications and are considered one of the priority groups for influenza immunization by global national immunization technical advisory groups [7–11]. For these youngest eligible influenza vaccine recipients, physicians may communicate the risk of influenza-related illness and influenza vaccine options to parents as part of routine, healthy baby visits. As such, pediatricians and family physicians can play an important role in seasonal vaccine delivery and are expected to play a major role in seasonal influenza vaccination campaigns. Despite recommendations for high influenza immunization coverage in this age group, seasonal influenza vaccine coverage remains suboptimal in many settings worldwide [3,5,12]. In Canada, for example, only 26.5% of children aged 6 months through 4 years were vaccinated against influenza during the 2016–2017 season [6].

Research has shown that the major drivers of parental acceptance of seasonal influenza vaccination are a doctor's recommendation, prevention of influenza, and a desire to reduce influenza symptoms [13]. Clinicians may be unaware of the potential severity and complications of influenza infection in children younger than 2 years of age; they may lack skills and confidence in discussing influenza vaccination with parents of infants; and they may consequently neglect to offer vaccine options and to recommend vaccination, all of which may contribute to suboptimal vaccination rates [14]. Commonly identified barriers to parental acceptance of vaccination include a low perceived risk of influenza, the perception that the vaccine causes influenza, perceptions of vaccine inefficacy, and potential side effects of vaccination [13,15,16], all of which may be addressed by healthcare provider education.

Continuing medical education (CME) for physicians may foster awareness of best practices in patient care [17–19]. Conventional CME platforms, however, have not been shown to be uniformly successful at changing physician behavior in the practice setting [20]. This study evaluated the impact of an Information–Motivation–Behavioral Skills (IMB) model-based approach to CME that emphasizes the provision of actionable information, motivation to act on this information, and skills development for acting effectively in offering and recommending seasonal influenza vaccination to parents of children aged 6 through 23 months. The CME intervention was created on the basis of the IMB model, a well-validated framework for health behavior change, and targeted previously identified clinician and parent barriers to seasonal influenza vaccination uptake [21]. Our hypothesis was that an IMB model-based CME, saturated with actionable counseling information, motivation to apply it in discussion with parents, and skills for educating parents effectively, would alter physician confidence, increase their likelihood of offering and recommending seasonal influenza vaccination, and increase parental acceptance and influenza vaccine choice. We further hypothesized that a tailored CME that featured information, motivation, and skills development concerning the offering and recommendation of an adjuvanted seasonal influenza vaccine of special relevance for infants would strengthen parental preference for this vaccine despite its approved-yet-unfunded status. The adjuvanted vaccine is a trivalent, seasonal influenza vaccine (FluadTM, Seqirus UK Limited, Maidenhead, UK) that has demonstrated significantly greater immunogenicity and efficacy compared to standard, nonadjuvanted vaccines, in infants 6 through 23 months of age.

2. Materials and Methods

2.1. Study Design and Population

In this multicenter, randomized trial, physicians were recruited from family and general medicine practices in Ontario and randomly assigned in a 1:1 fashion to one of two study arms. One study group received an accredited, IMB model-based, targeted pediatric influenza CME program, and the other study group did not receive the CME and provided routine infant care (Figure 1).

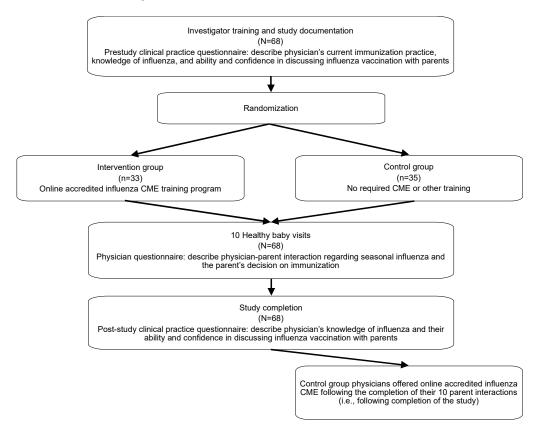


Figure 1. Flow chart of study enrolment and protocol.

Physician randomization was stratified by regional socioeconomic status to ensure a comparable distribution in the two study groups. The socioeconomic status (high, medium, low) of each practice location was ascertained using income distribution (average household income), neighborhood environment (average market value of dwelling), and educational attainment (percentage of people with a university/graduate degree). Data were obtained from the Statistics Canada 2010 Census. Socioeconomic markers were summed to create a socioeconomic status index, and the resulting distribution was divided into three equal percentiles corresponding to categories of low, medium, and high, which were linked to the first three numbers of the practice location postal code.

Physicians were eligible to participate in the study if they saw ≥ 10 infants aged 6 through 23 months per month for healthy baby visits.

2.2. Study Intervention: IMB Model-Based CME

Physicians randomly assigned to the CME group participated in an online self-learning program, which was certified by the College of Family Physicians of Canada for up to 1 Mainpro+ Credit. The targeted CME intervention emphasized immunization information that was easy to translate into action and was to be shared with parents, motivational content to incline the physician to communicate this information, and behavioral skills coaching illustrating how to offer and recommend influenza vaccination in brief and effective discussion with parents. The online CME took approximately 30–40 min to

complete and, though differing substantially in content focus, was no more demanding than more standard CME approaches. A key feature of the tailored CME was the inclusion of video case-based vignettes illustrating a brief, effective, and presumptive offering of pediatric seasonal influenza vaccine and brief, clear, and respectful responses to common parental questions and reservations.

2.3. Study Procedures

Physicians in both study groups were required to interact with parents of ≥ 10 different patients 6 through 23 months of age who were eligible for seasonal influenza vaccination. Each physician–patient interaction occurred during a scheduled healthy baby visit in which all physicians followed the standardized visit flow as per the Rourke Baby Record Guide II, III, or IV, depending on the infant's age [22,23].

Participating physicians' knowledge and practices concerning influenza vaccination were assessed via questionnaires before, during, and after the study. All participating physicians (regardless of study group) were required to complete all questionnaires, which took 2–5 min each and could be completed online or on paper and faxed to the data collection center. To establish a baseline, the pre-study questionnaire asked a series of closed and open-ended questions through which physicians described their current immunization practice, their knowledge of influenza, and their ability and confidence in discussing influenza vaccination with parents. After each of the 10 routine healthy baby visits included in the study, physicians completed a questionnaire that described their interaction with each parent regarding seasonal influenza and the parent's resulting decision on immunization. Following completion of all 10 heathy baby visits, physicians described their post-study knowledge of influenza and their ability and confidence in discussing influenza vaccination with parents in the post-study questionnaire. After completing 10 patient interactions, physicians in the no-CME, routine care group were offered the CME program.

Available vaccines included all approved nonadjuvanted trivalent inactivated influenza vaccines (TIV) and one adjuvanted trivalent inactivated influenza vaccine (aTIV; Fluad[™], Seqirus UK Limited). The choice of adjuvanted or nonadjuvanted vaccine was made by the parent after discussion with the physician. Parents who chose aTIV, an approved but not publicly funded product, paid for this vaccine.

2.4. Statistical Methods

Data analysis was primarily descriptive with measures of central tendency (mean, median) and dispersion (standard deviation, 95% confidence interval [CI] of the mean, range) used for continuous variables and frequency distributions for categorical variables. Key covariates at baseline were compared between the two groups of physicians (Table 1). Pre- and post-study influenza knowledge, ability, and confidence in discussing influenza with parents; strength of vaccine recommendation; and success in recommending influenza vaccination were also evaluated with Chi-squared tests. In addition, logistic regression was used to compare the proportions of influenza immunizations in the two groups while adjusting for socioeconomic status. In this logit model, the cluster effect, i.e., the physician site, was entered as a random effect.

Table 1. Mixed model-binary logistic regression for the odds of immunization following a physician– parent interaction.

Characteristic	CME Intervention	Control (No CME)	Total	<i>p</i> Value ¹
	(n = 33)	(n = 35)	(n = 68)	
Female sex, <i>n</i> (%)	16 (48.5)	21 (60.0)	37 (54.4)	0.465
Therapeutic specialty, n (%) Family medicine with pediatric focus Family medicine	0 (0) 31 (93.9)	1 (2.9) 28 (80.0)	1 (1.5) 59 (86.8)	0.222
General practice	1 (3.0)	5 (14.3)	6 (8.8	

Characteristic	CME Intervention	Control (No CME)	Total	p Value ¹
Type of practice, <i>n</i> (%)				
Solo	11 (33.3)	14 (40.0)	25 (36.8)	0.621
Group	22 (66.7)	21 (60.0)	43 (63.2)	0.621
Years in practice				
$Mean \pm SD$	18.0 ± 13.2	15.6 ± 10.3	16.8 ± 11.8	0 (51
Median (range)	15.0 (1-47)	13.0 (2-40)	13.0 (1-47)	0.654
Days per week in active clinical practice				
Mean \pm SD	5.0 ± 0.8	4.9 ± 1.1	4.9 ± 1.0	
Median (range)	5.0 (3-6)	5.0 (2-6)	5.0 (2-6)	0.815
Number of patients seen in practice				
Mean \pm SD	1769 ± 850	1856 ± 824	1814 ± 831	0.400
Median (range)	1500 (200-4000)	1700 (200-4009)	1600 (200-4009)	0.499
Percentage of infants 6 through 23 months seen for healthy baby visits per month				
$Mean \pm SD$	14.2 ± 20.6	17.2 ± 21.3	15.8 ± 20.8	
Median (range)	10.0 (1-90)	10.0 (1-80)	10.0 (1–90)	0.714
Approximate percentage of patients 6 through 11 months of age				
Mean \pm SD	6.4 ± 6.5	5.7 ± 5.9	6.0 ± 6.2	0 505
Median (range)	5.0 (1-20)	5.0 (1-20)	5.0 (1-20)	0.707
Approximate percentage of patients 12 through 23 months of age				
Mean \pm SD	6.8 ± 5.9	6.3 ± 6.0	6.5 ± 5.9	0 = 0 (
Median (range)	5.0 (1-20)	5.0 (1-20)	5.0 (1-20)	0.506
Socioeconomic status of physician practice region				
Low, n (%)	2 (6.1)	2 (5.7)	4 (5.9)	
Moderate, n (%)	12 (36.4)	13 (37.1)	25 (36.8)	0.997
High, <i>n</i> (%)	19 (57.6)	20 (57.1)	39 (57.4)	
Percentage of children aged 6 through 23 months vaccinated in practice with routine pediatric vaccines				
Publicly funded vaccines per month, mean \pm SD	67.9 ± 39.6	67.1 ± 40.7	67.5 ± 39.8	0.475
Privately paid vaccines per month, mean \pm SD	3.4 ± 6.3	4.7 ± 6.5	4.0 ± 6.4	0.807
Percentage of children aged 6 through 23 months vaccinated in practice with the seasonal influenza vaccine during last influenza season, mean \pm SD	26.2 ± 20.6	26.4 ± 24.3	26.3 ± 22.4	0.711
Immunization management practices				
Stock and administer vaccines in the clinic, n (%)	31 (93.9)	34 (97.1)	65 (95.6)	0.583
Typically initiate discussions with parents on routine pediatric vaccinations, n (%)	33 (100)	38 (100)	68 (100)	NA
Typically initiate discussions with parents on seasonal influenza vaccinations, <i>n</i> (%)	28 (84.8)	33 (94.3)	61 (89.7)	0.252

Table 1. Cont.

¹ CME vs control, assessed with non-parametric Mann–Whitney test for continuous variables and the Chi-square test for categorical variables. Abbreviations: CME, continuing medical education; NA, not applicable; SD, standard deviation.

3. Results

3.1. Baseline Demographics and Immunization Practices

A total of 68 physicians participated in the study, 33 of whom were randomized to the CME intervention group and 35 to the no-CME, routine care group. The majority were family medicine physicians, and only 1.5% had a pediatric focus (Table 1). Overall, physicians had been practicing within their specialty for a median of 13 years (range 1–47 years). The majority (57.4%) practiced in geographic areas with high socioeconomic status; per protocol, randomization was stratified by socioeconomic status, and there was no difference in socioeconomic distribution between study groups (Table 1). Other baseline demographics were also similar between the study groups (Table 1).

Across both study arms, the vast majority of routine pediatric vaccines of any kind were publicly funded. Participating physicians reported giving the seasonal influenza vaccine to only 26.3% of infants younger than 2 years during the previous influenza season, although 89.7% reported at baseline that they routinely discussed seasonal influenza immunization with parents. There were no significant differences between study groups in these behaviors (Table 1).

3.2. Influenza Knowledge and Ability and Confidence in Influenza Discussions

At baseline, the majority of physician study participants believed they were at least somewhat ("slightly", "moderately", or "very") well-informed about influenza epidemiology, outcomes, and vaccines, across study groups (Figure 2a). Furthermore, $\geq 60\%$ of physicians expressed feeling at least somewhat ("slightly", "moderately", or "very") confident in their ability to discuss influenza vaccines with parents prior to randomization (Figure 2b). More than 50% of physicians across study arms reported that it was at least somewhat ("slightly", "moderately", or "very") easy to discuss influenza with parents of children younger than 2 years. At the same time, however, a non-trivial ~30% of physicians said it was at least somewhat ("slightly", "moderately", or "very") difficult to have such discussions with parents of their pediatric patients. Of note, 33.3% of CME group physicians and 37.1% of control group physicians reported some ("very", "moderately", or "slightly") degree of difficulty in discussing influenza vaccines with parents, and 27.3% and 34.3% of the CME and control groups, respectively, were less than fully confident in their discussions with parents. Baseline differences between study groups were not statistically significant.

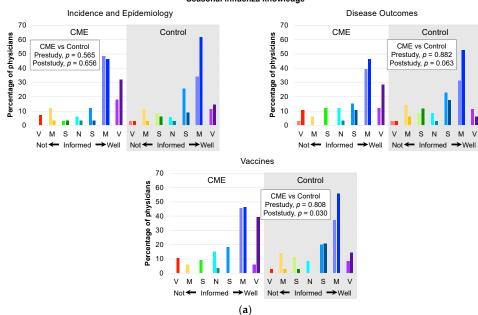
At the end of the study, more physicians from both groups reported higher degrees of knowledge, ability, and confidence regarding seasonal influenza and influenza vaccines (Figure 2). Notably, in the CME group, the percentages of physicians reporting the highest levels of knowledge, ability, and confidence doubled or tripled after the CME intervention. Paradoxically, the proportions of physicians who reported being not well-informed or having greater difficulty or less confidence in vaccine discussions with parents also increased in the CME group. Between-group differences in post-study knowledge of influenza vaccines (p = 0.030, Figure 2a) and confidence in discussing influenza (p = 0.006, Figure 2b) were statistically significant.

3.3. Healthy Baby Visit Outcomes

A total of 292 healthy baby visits were documented by CME group physicians and 322 by non-CME group physicians. Overall, 95.4% of visits included in the study were scheduled as routine healthy baby visits according to the Rourke schedule, with no difference between study groups. In addition, 22.9% vs. 13.7% of these healthy baby visits were designated by CME and non-CME physicians, respectively, as being "specifically for an influenza vaccination" (p = 0.002). Routine pediatric vaccines (e.g., measles-mumps-rubella, varicella, etc.) were administered during 50.0% of the healthy baby visits that occurred during the study (no difference between study groups).

Across both study groups, the topic of seasonal influenza vaccination was raised more often by the physician (87.9%) than the parent (8.1%), and influenza vaccination was recommended by physicians 96.0% of the time (no significant differences between study groups). Physicians in both study groups "strongly" or "moderately strongly" recommended influenza vaccination to parents at similar rates (91.6% and 90.8% of visits with CME and control physicians, respectively). A very small number of physicians in the CME group (4.7%) also discouraged vaccination more often. Additionally, parents decided to immunize children against influenza at the current visit significantly more often after discussions with the CME group physicians (52.9%) compared to those who discussed vaccination with a non-CME physician (40.7%), representing a roughly 30% increase in the CME over the non-CME group (p = 0.007). Correspondingly, fewer parents who discussed influenza immunization with a CME-trained physician decided to consider vaccination at a later visit (17.8%) compared to those who discussed vaccination with a non-CME physician (25.4%). As shown in Table 2, the adjusted odds ratio for influenza immunization after discussion with a CME group physician was 1.52 (95% CI 1.09 to 2.12; p = 0.014). Socioeconomic status had no effect on the odds of immunization (Table 2).

Significant differences in the choice of vaccine were observed between the study groups (p < 0.001). The majority of the visits conducted by physicians in the CME group resulted in the administration of Fluad (aTIV; 57.5%; n = 84), Fluzone (19.9%, n = 29), and Flulaval (11.0%; n = 16), whereas Fluad (48.1%; n = 64), Fluviral (29.3%; n = 39), and Fluzone (11.3%; n = 15) were mainly administered during visits conducted by physicians in the control group. Parents who chose to have their child receive aTIV cited reasons based on greater efficacy and immunogenicity of this vaccine in very young children.



Seasonal influenza knowledge

Ability and confidence in discussing influenza with parents of children <24 months of age

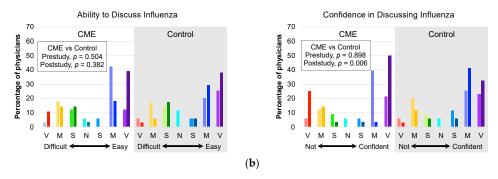


Figure 2. Results of pre- and post-study questionnaire regarding physicians' knowledge, ability, and confidence in discussing seasonal influenza with parents of children younger than 24 months. (a) Seasonal influenza knowledge. Top left question: "How well informed do you feel on seasonal influenza incidence and epidemiology?" Top right question: "How well informed do you feel on the outcomes resulting from pediatric seasonal influenza disease?" Bottom question: "How well informed do you feel on pediatric seasonal influenza vaccines?" (b) Left question: "How easy or difficult is it for you to discuss influenza vaccines with parents?" Right question: "What is your level of confidence in discussing influenza vaccines with parents?" For each color pairing, the lighter shade represents the pre-study data and the darker shade represents the post-study data. P values represent comparisons between study groups on all answers to each question and were assessed with Pearson Chi-square. V, very; M, moderately; S, slightly; N, neither.

Table 2. Mixed model-binary logistic regression for the odds of immunization following a physician parent interaction ¹.

Covariate	Beta \pm SE	OR (95% CI)	<i>p</i> Value
Intercept	-0.103 ± 0.207	0.90 (0.60 to 1.36)	0.620
Exposure			
Control group	Ref.	_	_
CME group	0.418 ± 0.170	1.52 (1.09 to 2.12)	0.014
Socioeconomic status			
Low	0.467 ± 0.416	1.60 (0.71 to 3.61)	0.261
Medium	0.136 ± 0.177	1.15 (0.81 to 1.62)	0.440
High	Ref.		_

¹ Physician site was included in the model as a random effect. Abbreviations: CI, confidence interval; OR, odds ratio; SE, standard error.

4. Discussion

Children aged 6 through 23 months are particularly vulnerable to seasonal influenza infection and associated sequelae, and vaccination coverage in this age range is suboptimal in many settings worldwide [3,5,12,24]. The current research was influenced by the view that targeted CME, created on the basis of a well-validated model of health behavior change [21], would prepare physicians to effectively communicate about seasonal influenza vaccination for infants and be superior to usual care in relation to completed vaccinations. The data we have collected largely confirm this view. Physicians who received the CME focused on information, motivation, and behavioral skills doubled or tripled their assessments of knowledge, ability, and confidence in the pediatric seasonal influenza vaccine area, and they increased completed vaccinations by a statistically significant 30% (or 50% in the adjusted analysis). Findings that support a 30% to 50% increase in existing suboptimal seasonal influenza vaccination rates in infants would appear to have clinical and public health significance. What is more, CME-trained physicians had vaccine-related discussions with parents that more often resulted in parental choice of an adjuvanted but not yet publicly funded vaccine that has demonstrated superior efficacy in the pediatric population [25,26]. Our findings support the utility of theory-based CME that informs, motivates, and coaches skill development that result in measurable pediatric immunization outcomes.

Paradoxically, some physicians in the CME group also reported feeling less well-informed and less confident concerning vaccine discussions in the post-study survey than in the prestudy survey. It may have been the case that the targeted CME encouraged in-depth discussions with parents that proved more difficult to handle and challenged physicians' sense of how well-informed and confident they really were. Encountering influenza information in the CME might also have stimulated hesitancy in the very small percentage of CME-trained physicians who discouraged parents from vaccinating their infants. Further quantitative and especially qualitative research is needed to verify this speculation.

A potential study limitation involves the fact that our CME training vaccination gains were observed in comparison to a standard-of-care no-CME condition. However, an independent body of evidence demonstrates that information–motivation–skills-focused intervention content is distinctly linked with health behavior change in multiple health domains [27,28]. Future research can explore the utility of IMB model-based CME approaches in preparing clinicians to introduce, offer, and recommend new vaccine formulations in diverse settings and age groups.

5. Conclusions

Completion of an IMB model-based CME strengthened physician knowledge and confidence concerning influenza vaccination discussion with parents of infants. Parents seen by physicians in the CME group were approximately 30% to 50% more likely to accept influenza vaccination. Moreover, they were approximately 20% more likely to choose an approved-yet-unfunded influenza vaccine (aTIV), which has demonstrated increased efficacy and immunogenicity in children. This research provides evidence for including CME as an integral component of public healthcare strategies for increasing influenza vaccine acceptance.

Author Contributions: Conceptualization, W.A.F., C.B. and J.A.M.; methodology, W.A.F., V.G., M.M., A.O., C.B. and J.A.M.; formal analysis, W.A.F., V.G., M.M., A.O., H.G., P.R., E.R., V.B., J.Y., P.V.B., C.B. and J.A.M.; investigation, W.A.F., V.G., M.M., A.O., H.G., P.R., E.R., V.B., J.Y., P.V.B., C.B. and J.A.M.; writing—original draft preparation, W.A.F., C.B. and J.A.M.; writing—review and editing, W.A.F., V.G., M.M., A.O., H.G., M.M., A.O., H.G., P.R., E.R., V.B., J.Y., P.V.B., C.B. and J.A.M.; writing—original draft preparation, W.A.F., C.B. and J.A.M.; writing—review and editing, W.A.F., V.G., M.M., A.O., H.G., P.R., E.R., V.B., J.Y., P.V.B., C.B. and J.A.M.; writing—original draft preparation, W.A.F., C.B. and J.A.M.; writing—review and editing, W.A.F., V.G., M.M., A.O., H.G., P.R., E.R., V.B., J.Y., P.V.B., C.B. and J.A.M.; writing—review of editing, W.A.F., V.G., M.M., A.O., H.G., P.R., E.R., V.B., J.Y., P.V.B., C.B. and J.A.M.; writing—review of editing, W.A.F., V.G., M.M., A.O., H.G., P.R., E.R., V.B., J.Y., P.V.B., C.B. and J.A.M.; authors have read and agreed to the published version of the manuscript.

Funding: This study was funded by Novartis Vaccines and Diagnostics, Inc. and Seqirus Inc. Of note, Novartis' influenza vaccine business was acquired by the CSL-group on 31 July 2015, and currently operates as Seqirus, Inc. The sponsor had primary responsibility for study design and study vaccines, protocol development, study monitoring, data management, and statistical analyses.

Institutional Review Board Statement: This study was conducted according to the guidelines of the Declaration of Helsinki and approved by the Western University Health Sciences Research the Fraser Health Research Ethics Board and IRB services (protocol 106417, 21 October 2015).

Informed Consent Statement: Informed consent was obtained from all subjects involved in the study.

Data Availability Statement: Data available upon request from the authors.

Acknowledgments: The authors wish to thank the team at MD Briefcase for CME development and collaboration for project management. The authors additionally wish to thank consultants C. Gordon Beck and Amanda Justice for editorial assistance in the preparation of the manuscript. Funding for this support was provided by Seqirus, Inc., Summit, NJ, USA.

Conflicts of Interest: Constantina Boikos is an employee of Seqirus. William A. Fisher has been a consultant to Novartis and Seqirus. James A. Mansi was an employee of Seqirus at the time of this study and is currently employed by Moderna, Inc., Cambridge, MA, USA.

References

- Nair, H.; Brooks, W.A.; Katz, M.; Roca, A.; Berkley, J.A.; Madhi, S.A.; Simmerman, J.M.; Gordon, A.; Sato, M.; Howie, S.; et al. Global burden of respiratory infections due to seasonal influenza in young children: A systematic review and meta-analysis. *Lancet* 2011, 378, 1917–1930. [CrossRef] [PubMed]
- 2. United Nations Department of Economic and Social Affairs. World Population Prospects. 2017. Available online: https://esa.un.org/unpd/wpp/ (accessed on 28 August 2017).
- Iuliano, A.D.; Roguski, K.M.; Chang, H.H.; Muscatello, D.J.; Palekar, R.; Tempia, S.; Cohen, C.; Gran, J.M.; Schanzer, D.; Cowling, B.J.; et al. Estimates of global seasonal influenza-associated respiratory mortality: A modelling study. *Lancet* 2018, 391, 1285–1300. [CrossRef] [PubMed]
- Lafond, K.E.; Nair, H.; Rasooly, M.H.; Valente, F.; Booy, R.; Rahman, M.; Kitsutani, P.; Yu, H.; Guzman, G.; Coulibaly, D.; et al. Global Role and Burden of Influenza in Pediatric Respiratory Hospitalizations, 1982–2012: A Systematic Analysis. *PLoS Med.* 2016, 13, e1001977. [CrossRef] [PubMed]
- Poehling, K.A.; Edwards, K.M.; Griffin, M.R.; Szilagyi, P.G.; Staat, M.A.; Iwane, M.K.; Snively, B.M.; Suerken, C.K.; Hall, C.B.; Weinberg, G.A.; et al. The Burden of Influenza in Young Children, 2004–2009. *Pediatrics* 2013, 131, 207–216. [CrossRef] [PubMed]
- 6. Public Health Agency of Canada. 2016/17 Seasonal Influenza Vaccine Coverage in Canada; Public Health Agency of Canada: Ottawa, ON, Canada, 2018.
- Public Health Agency of Canada. Canadian Immunization Guide Chapter on Influenza and Statement on Seasonal Influenza Vaccine for 2017–2018. Available online: https://www.canada.ca/en/public-health/services/publications/healthy-living/ canadian-immunization-guide-statement-seasonal-influenza-vaccine-2017-2018.html (accessed on 19 April 2022).
- WHO. Influenza (Seasonal); WHO: Geneva, Switzerland, 2018; Available online: https://www.who.int/en/news-room/fact-sheets/detail/influenza-(seasonal) (accessed on 19 April 2022).
- 9. Australian Government Department of Health. 2019 Influenza Vaccines. Available online: https://beta.health.gov.au/news-and-events/media-releases/2019-influenza-vaccines (accessed on 19 April 2022).
- Grohskopf, L.A.; Sokolow, L.Z.; Broder, K.R.; Walter, E.B.; Fry, A.M.; Jernigan, D.B. Prevention and Control of Seasonal Influenza with Vaccines: Recommendations of the Advisory Committee on Immunization Practices—United States, 2018–2019 Influenza Season. MMWR. Recomm. Rep. 2018, 67, 1–20. [CrossRef] [PubMed]
- Joint Committee on Vaccination and Immunisation. Advice on Influenza Vaccines for 2019/20. Available online: https://www. gov.uk/government/groups/joint-committee-on-vaccination-and-immunisation#influenza-vaccines-jcvi-advice (accessed on 19 April 2022).
- 12. Campitelli, M.A.; Inoue, M.; Calzavara, A.J.; Kwong, J.C.; Guttmann, A. Low Rates of Influenza Immunization in Young Children Under Ontario's Universal Influenza Immunization Program. *Pediatrics* **2012**, *129*, e1421–e1430. [CrossRef] [PubMed]
- Flood, E.M.; Rousculp, M.D.; Ryan, K.J.; Beusterien, K.M.; Divino, V.M.; Toback, S.L.; Sasané, M.; Block, S.L.; Hall, M.C.; Mahadevia, P.J. 'Parents' decision-making regarding vaccinating their children against influenza: A web-based survey. *Clin. Ther.* 2010, 32, 1448–1467. [CrossRef] [PubMed]
- 14. Dominguez, S.R.; Daum, R.S. Physician Knowledge and Perspectives Regarding Influenza and Influenza Vaccination. *Hum. Vaccines* **2005**, *1*, 74–79. [CrossRef] [PubMed]
- Smith, L.E.; Webster, R.K.; Weinman, J.; Amlôt, R.; Yiend, J.; Rubin, G.J. Psychological factors associated with uptake of the childhood influenza vaccine and perception of post-vaccination side-effects: A cross-sectional survey in England. *Vaccine* 2017, 35, 1936–1945. [CrossRef] [PubMed]
- Larson, H.J.; Jarrett, C.; Eckersberger, E.; Smith, D.M.D.; Paterson, P. Understanding Vaccine Hesitancy around Vaccines and Vaccination from a Global Perspective: A Systematic Review of Published Literature, 2007–2012. *Vaccine* 2014, 32, 2150–2159. [CrossRef] [PubMed]
- 17. Bloom, B.S. Effects of continuing medical education on improving physician clinical care and patient health: A review of systematic reviews. *Int. J. Technol. Assess. Health Care* 2005, 21, 380–385. [CrossRef] [PubMed]

- 18. Davis, D.; Davis, M.E.; Jadad, A.; Perrier, L.; Rath, D.; Ryan, D.; Sibbald, G.; Straus, S.; Rappolt, S.; Wowk, M.; et al. The case for knowledge translation: Shortening the journey from evidence to effect. *BMJ* **2003**, *327*, 33–35. [CrossRef] [PubMed]
- 19. Grimshaw, J.M.; Eccles, M.P.; Lavis, J.N.; Hill, S.J.; Squires, J.E. Knowledge translation of research findings. *Implement. Sci.* 2012, 7, 50. [CrossRef] [PubMed]
- 20. Sohn, W.; Ismail, A.I.; Tellez, M. Efficacy of Educational Interventions Targeting Primary Care Providers' Practice Behaviors: An Overview of Published Systematic Reviews. J. Public Health Dent. 2004, 64, 164–172. [CrossRef] [PubMed]
- 21. Fisher, W.A.; Fisher, J.D.; Shuper, P.A. Social psychology and the fight against AIDS: An Information-Motivation-Behavioral Skills model for the prediction and promotion of health behavior change. In *Advances in Experimental Social Psychology;* Olson, J.M., Zanna, M.P., Eds.; Elsevier: Waltham, MA, USA, 2014; Volume 50, pp. 105–194.
- Rourke, L.; Godwin, M.; Rourke, J.; Pearce, S.; Bean, J. The Rourke Baby Record Infant/Child Maintenance Guide: Do doctors use it, do they find it useful, and does using it improve their well-baby visit records? *BMC Fam. Pract.* 2009, 10, 28. [CrossRef] [PubMed]
- 23. Riverin, B.; Li, P.; Rourke, L.; Leduc, D.; Rourke, J. Rourke Baby Record 2014: Evidence-based tool for the health of infants and children from birth to age 5. *Can. Fam. Physician* 2015, *61*, 949–955. [PubMed]
- 24. Elflein, J. Influenza Vaccination Rate among Canadian Children in 2015–2016, by Age. Available online: https://www.statista. com/statistics/978358/children-with-influenza-vaccinations-canada/ (accessed on 17 January 2022).
- Vesikari, T.; Knuf, M.; Wutzler, P.; Karvonen, A.; Kieninger-Baum, D.; Schmitt, H.-J.; Baehner, F.; Borkowski, A.; Tsai, T.F.; Clemens, R. Oil-in-Water Emulsion Adjuvant with Influenza Vaccine in Young Children. N. Engl. J. Med. 2011, 365, 1406–1416. [CrossRef] [PubMed]
- Vesikari, T.; Kirstein, J.; Go, G.D.; Leav, B.; Ruzycky, M.E.; Isakov, L.; de Bruijn, M.; Oberye, J.; Heijnen, E. Efficacy, immunogenicity, and safety evaluation of an MF59-adjuvanted quadrivalent influenza virus vaccine compared with non-adjuvanted influenza vaccine in children: A multicentre, randomised controlled, observer-blinded, phase 3 trial. *Lancet Respir. Med.* 2018, *6*, 345–356. [CrossRef] [PubMed]
- Albarracín, D.; Gillette, J.C.; Earl, A.N.; Glasman, L.R.; Durantini, M.R.; Ho, M.-H. A Test of Major Assumptions About Behavior Change: A Comprehensive Look at the Effects of Passive and Active HIV-Prevention Interventions Since the Beginning of the Epidemic. *Psychol. Bull.* 2005, 131, 856–897. [CrossRef] [PubMed]
- Fisher, W.A.; Fisher, J.D. The Information-Motivation-Behavioral Skills Model: A general social psychological approach to understanding and promoting health behaviour. In *Social Psychological Foundations of Health and Illness*; Suls, J., Wallston, K., Eds.; Blackwell: London, UK, 2003; pp. 82–106.

Disclaimer/Publisher's Note: The statements, opinions and data contained in all publications are solely those of the individual author(s) and contributor(s) and not of MDPI and/or the editor(s). MDPI and/or the editor(s) disclaim responsibility for any injury to people or property resulting from any ideas, methods, instructions or products referred to in the content.