

Article Seasonal Prevalence of the Invasive Longhorn Beetle Aromia bungii in Osaka Prefecture, Japan

Yuichi Yamamoto * and Shuji Kaneko

Research Institute of Environment, Agriculture and Fisheries, Osaka Prefecture, 442 Shakudo, Habikino 583-0862, Japan; kanekos@mbox.kannousuiken-osaka.or.jp

* Correspondence: yamamotoyu@mbox.kannousuiken-osaka.or.jp; Tel.: +81-072-958-6551

Simple Summary: Recently, damage caused by the invasive longhorn beetle *Aromia bungii* in Rosaceae trees, such as ornamental cherry, peach, and Japanese apricot, has become a serious problem in Japan, indicating the need to establish an effective control program against the beetle. To determine the optimal timing for pest control, we surveyed the seasonal abundance of the adult beetle based on the number of adults sighted on host trees over 3 years at three study sites (one site from 2019–2021 and two sites from 2020–2021) in Osaka Prefecture, Japan. The field surveys revealed that adult appearance periods spanned 2 months (from June to August) and that the peak sightings occurred in late June. The adults were more abundant in the field in the early phase of the appearance periods. These results will help in the timely control of *A. bungii* adults to reduce their population density in the field. An optimal timing of application is near the peak day, which occurs in late June in Osaka Prefecture. Because seasonal adult abundance varies among regions, it is important to investigate each invaded region.

Abstract: A thorough understanding of the seasonal prevalence of invasive pests in newly invaded regions is key for establishing an appropriate and localized control plan for their successful eradication. In this study, we investigated the seasonal prevalence of the invasive longhorn beetle *Aromia bungii* (Coleoptera: Cerambycidae) in Osaka Prefecture, Japan. We determined the number of adult beetles sighted on host trees more than once a week from late May or early June to late August for 3 years at three study sites (one site from 2019–2021 and two sites from 2020–2021). The appearance period of *A. bungii* adults spanned over 2 months (June–August), and peak sighting in the field occurred in late June; the adults were more abundant in the early phase of their seasonal prevalence (around the peak dates) and almost disappeared by August. The number of adult beetles emerging from *A. bungii*-infested trees at one study site was surveyed daily in 2021. This survey showed a short-span adult emergence period: Approximately 1 month from the first emergence day, supporting the idea of the concentration of adult abundance in the early phase. These results will help to establish a timely pest-control plan for *A. bungii* in Osaka Prefecture.

Keywords: *Aromia bungii;* body size; Cerambycidae; emergence; invasive species; longhorn beetle; Rosaceae; seasonal prevalence; sex ratio; wood borer

1. Introduction

The red-necked longhorn beetle *Aromia bungii* (Faldermann, 1835; Coleoptera: Cerambycidae) is an invasive pest that infests the Rosaceae family [1–3]. In recent years, the invasion and establishment of *A. bungii* have been reported in various regions across Japan [4,5]. The beetle attacks and damages the host tree including ornamental cherry, peach, Japanese apricot, and Japanese plum, severely impacting urban greenings and fruit-tree industries in the affected regions [5,6]. Accordingly, tree owners have implemented various measures in response to *A. bungii*, such as the removing infested trees, injecting



Citation: Yamamoto, Y.; Kaneko, S. Seasonal Prevalence of the Invasive Longhorn Beetle *Aromia bungii* in Osaka Prefecture, Japan. *Insects* **2022**, *13*, 222. https://doi.org/10.3390/ insects13030222

Academic Editors: Eiriki Sunamura, Francesco Nugnes and Etsuko Shoda-Kagaya

Received: 31 January 2022 Accepted: 21 February 2022 Published: 23 February 2022

Publisher's Note: MDPI stays neutral with regard to jurisdictional claims in published maps and institutional affiliations.



Copyright: © 2022 by the authors. Licensee MDPI, Basel, Switzerland. This article is an open access article distributed under the terms and conditions of the Creative Commons Attribution (CC BY) license (https:// creativecommons.org/licenses/by/ 4.0/). insecticides against larvae in the trunks, and spraying insecticides against adults in the field [6,7].

The seasonal prevalence of target pests acts as useful information for planning pestcontrol strategies. Notably, dates with a higher adult abundance (the peak dates) and adult appearance periods in the field are ideal times and durations for the application of control measures, respectively. In Japan, A. bungii generally has a 2-year life cycle [4], and adults can be sighted from June to August in the field [7]. Previous field surveys in Japan have suggested that the peak dates and appearance periods of A. bungii adults vary by region, but few detailed surveys have been conducted, which took place in early July and mid-June to early August in Itano-Cho, Tokushima Prefecture [8], in early July and late June to mid-July in Soka City, Saitama Prefecture [9], and in mid-July and late June to mid-August in Tatebayashi City, Gunma Prefecture [4]. The appearance periods of A. bungii adults also vary across regions [4] in its native country China [1]. This regional difference has also been reported in other cerambycids in Japan [10,11]. Moreover, seasonal prevalence in a region has been reported to vary annually [12,13]. Considering this expected variation, a multi-year and multi-site survey in a region can help to identify a general trend of seasonal prevalence in the region; however, such surveys have rarely been conducted for A. bungii adults.

Field surveys on the seasonal prevalence of longhorn beetles have mostly been conducted using pheromone lure traps [14–16] or personal direct sampling [11,13,17,18]. However, the practical use of trap apparatus with pheromone lure blends has not yet been realized for *A. bungii* [19–21]. As such, previous field surveys for seasonal prevalence in Japan [4,8,9] were conducted by direct sampling.

Similar to surveys conducted to determine seasonal prevalence, surveys for emergence forecasting, such as initial emergence dates, have been conducted through daily record-keeping of adult cerambycid emergences using infested logs carried inside outdoor net chambers [11,17,22–24]; however, in *A. bungii*, infested logs have been used for not emergence forecasting but biological studies thus far [3,25,26]. Emergence timings via infested logs surveys may be influenced by the environmental conditions of the places where the net chambers are located [10] and may not accurately reflect those in the field. Therefore, the direct use of infested trees in the field [27] may reflect field conditions more accurately.

The matured larvae of *A. bungii* create holes in infested trees 1 year before their emergence, a phenomenon called "planned adult emergence hole" [4,7]. Accordingly, we could record the emergence dates of *A. bungii* adults using infested trees located in the study area by setting up nets on the holes to capture the emerging adults. Data on the individual emergence date of *A. bungii* adults from infested trees may provide evidence for the seasonal prevalence of *A. bungii* in the field. In addition, factors that affect their emergence dates, such as sex and body size, can be examined using the data.

This study aimed to identify the seasonal prevalence of *A. bungii* in the field in Osaka Prefecture. We surveyed the number of *A. bungii* adults sighted on host trees during late May or early June to late August from 2019 to 2021 at three study sites—one study site from 2019 to 2021 and two study sites from 2020 to 2021. Additionally, we surveyed the emergence dates of *A. bungii* adults from infested trees in the field on a daily basis and recorded their characteristics (sex and body size) at one study site in 2021. Based on the characteristics data, we analyzed factors affecting the emergence timings of individual adults using a linear mixed model (LMM). These data of the seasonal prevalence of *A. bungii* can provide valuable information for planning a localized pest-control strategy in Osaka Prefecture.

2. Materials and Methods

2.1. Survey Years and Study Sites

The study sites were located approximately 3 km apart from each other and were selected by considering the estimated annual migration distance of *A. bungii*—approximately 2 km on average and a maximum of 3 km [28]—so that adult populations among the study sites did not mutually interact during the current year's surveys. The survey years and study sites in Osaka Prefecture were as follows:

- Research Institute of Environment, Agriculture and Fisheries, Habikino City, Osaka Prefecture (34°32′8″ N, 135°35′53″ E) (hereafter referred to as Habikino) from 2019 to 2021.
- 2. Sidewalk along Route 309 in Tondabayashi City (34°30′22″ N, 135°34′33″ E) (hereafter referred to as Tondabayashi 1) from 2020 to 2021.
- 3. Riverside road of Ishikawa River in Tondabayashi City (34°30′9″ N, 135°36′50″ E) (hereafter referred to as Tondabayashi 2) from 2020 to 2021 (Figure 1).

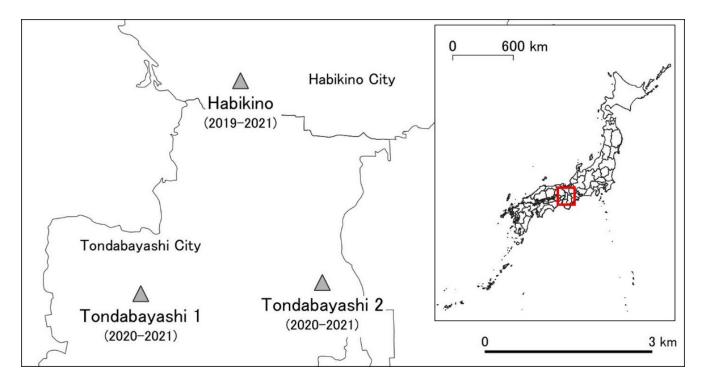


Figure 1. Three study sites (Habikino, Tondabayashi 1, and Tondabayashi 2) to determine the seasonal prevalence of *Aromia bungii* in the field in Osaka Prefecture, Japan. Shaded triangles denote the locations of the study sites. The numbers in parentheses represent the survey years. The map in the top right corner is a map of Japan's prefectures. The red square represents the location of the study sites (Osaka Prefecture).

2.2. Determination of the Number of Adults Sighted on Trees in the Field

We predetermined the survey routes at each study site prior to the start of each year's survey. The survey routes included a minimum of 100 monitoring trees to ensure adequate opportunities for encounters with *A. bungii* adults. Regarding the monitoring trees, we selected all the host trees planted in series along the predetermined routes, except those that were buried in shrub and were inaccessible. At each study site, dead or weakened trees were cut annually after the current year's survey was completed. Therefore, we reselected the survey routes (i.e., monitoring trees) annually prior to the start of the next year's survey. In some cases, the monitoring trees were cut or were no longer accessible before completing the current year's surveys. These survey routes (i.e., monitoring trees) were not changed in the middle of the current year's surveys. The number of monitored trees in each survey year and study site is shown in Appendix A (Table A1).

We commenced the field surveys in late May or early June and completed them by late August, in accordance with the previous research season in Japan [8]. We mainly surveyed in clear weather conditions, but occasionally on cloudy or rainy days. Because the June– July period corresponded to the rainy season in the region, we occasionally encountered unfavorable weather conditions during the surveys. The frequency and time zone of our survey were more than once a week between 11:00 a.m. and 16:00 p.m., respectively.

We walked along the survey routes and searched for *A. bungii* adults on the monitoring trees, mainly focusing on tree trunks and main branches from the ground to a visible height (approximately 3 m). We recorded both the number and sex of adult beetles sighted on the monitoring trees. Most of the sighted adults were captured by hand or using sweeping a net and transported to the laboratory of the Research Institute of Environment, Agriculture and Fisheries, Osaka Prefecture, using registered containers for invasive alien species (permission No. 18000285, Kinki Regional Environmental Office) for use in insecticidal efficacy tests against *A. bungii* adults; however, we will not report the results here.

Seasonal prevalence was assessed based on the total number and number of males and females of sighted adults per survey day in each survey year and study site. Among the non-captured adults, some were overlooked in terms of sex and were thus not included in the visualization for sex.

2.3. Determination of Emergence Dates of Emerged Adults from Infested Trees in the Field

To determine the emergence dates of *A. bungii* adults from infested trees, we selected nine infested trees (four standing trees and five tree stumps) (*Cerasus* × *yedoensis* 'Someiyoshino') at Habikino study site in December 2020. The selected trees had planned adult emergence holes with an oval shape typical for *A. bungii* [4,7] in the winter, which indicated that the *A. bungii* adults would emerge through the holes during the next year's emergence period. We set fine-mesh nets (Sunsunnet SL 4200, Nihon Widecloth Co., Ltd., Osaka, Japan) using push pins and staples over a total of 80 holes in the nine test trees (Figure 2) on 22 May 2021. We conducted daily surveys, with or without adult capture, between 23 May and 31 August (twice per day, at approximately 9:00 a.m. and 17:00 p.m. from 1 June to 31 July) and recorded the date and sex of the captured adults. We then brought the adults to the laboratory on the same day. The forewing lengths of the beetles were measured using an electronic caliper (Absolute Digimatic Caliper CD-20APX, Mitutoyo, Kanagawa, Japan). The net-capture date was considered the emergence date of the adults. The number of adults captured per day was visualized for each tree.



Figure 2. An emerged *Aromia bungii* adult captured in a fine-mesh net set over an emergence hole using push pins and staples on a tree stump on 14 June 2021.

2.4. Statistical Analyses

All statistical analyses and data visualizations were performed using R software version 4.0.3 [29]. The packages "lme4," "multcomp," and "MuMIn" were used for the analysis, and "ggplot2" and "cowplot" were used to plot and visualize the data.

To determine the variable factors affecting the emergence day of net-captured *A. bungii* adults, we applied LMM ("Imer" function of the "Ime4" package) to explain the number of elapsed days since the date of first emergence of *A. bungii* (response variable) among the captured adults. The probability distribution of the response variable was assumed to be a Gaussian distribution. The explanatory variables in the full model were as follows: forewing length (mm) as an indicator of body size (continuous variable), sex (two categories: male or female), and tree type (two categories: standing tree or tree stump). We performed model selection for the explanatory variables on a full model under the random intercept on each test tree as a random effect term using the maximum likelihood method. The most predictive model was selected among the models with all combinations of the explanatory variables ("dredge" function of "MuMIn" package) using the smallest Akaike's information criterion (AIC) value [30]. To check the validity of using the LMM but not the linear model (LM), we calculated the deviance of both models with the same explanatory variables based on the most predictive LMM.

The results of the model selection for explanatory variables with coefficients of the selected variables were compared to those of the models with the second smallest AIC value. Multiple comparisons of the difference of the estimated marginal means between the categories within each fixed effect were performed using the Tukey–Kramer honestly significant difference (HSD) test (p < 0.05) ("glht" function of "multcomp" package).

3. Results

3.1. Seasonal Prevalence Based on the Number of Sighted Adults in the Field

Figure 3 illustrates the number of *A. bungii* adults sighted on the monitoring trees per survey day for each survey year and study site using line charts from June to August. Table 1 shows the initial and last dates of sighting as well as the dates on which the highest number of adults were sighted.

Table 1. Survey dates and number of sighted adults by sex on the initial and last sighting days and highest number of sightings.

S	Study Site	Surv	Total Number of					
Survey Year		Initial Sighting		Highest Nu	mber Sighting	Last Si	ighting	Sighted Adults
2019	Habikino	14 Jun	4 (2 2)	26 Jun	65 (37 28)	5 Aug	3 (2 1)	274 (160 109 5)
	Habikino	15 Jun	8 (6 2)	22 Jun	30 (18 12)	5 Aug	2 (1 1)	126 (71 53 2)
2020	Tondabayashi 1	8 Jun	2 (1 1)	26 Jun	59 (33 25 1)	29 Jul	2 (0 2)	269 (148 120 1)
	Tondabayashi 2	22 Jun	61 (37 24)	24 Jun	73 (44 29)	4 Aug	1 (0 1)	262 (147 114 1)
	Habikino	9 Jun	2 (1 1)	23 Jun	44 (28 16)	11 Aug	1 (0 1)	140 (77 63)
2021	Tondabayashi 1	11 Jun	3 (3 0)	21 Jun	52 (38 14)	11 Aug	1 (1 0)	208 (120 88)
	Tondabayashi 2	3 Jun	1 (1 0)	21 Jun	116 (63 53)	6 Aug	1 (1 0)	617 (314 302 1)

Numbers in parentheses with vertical slashes represent the number of sighted males, females, and unknown sex (if applicable) in order. Adults with unknown sex had escaped before we could determine their sex.

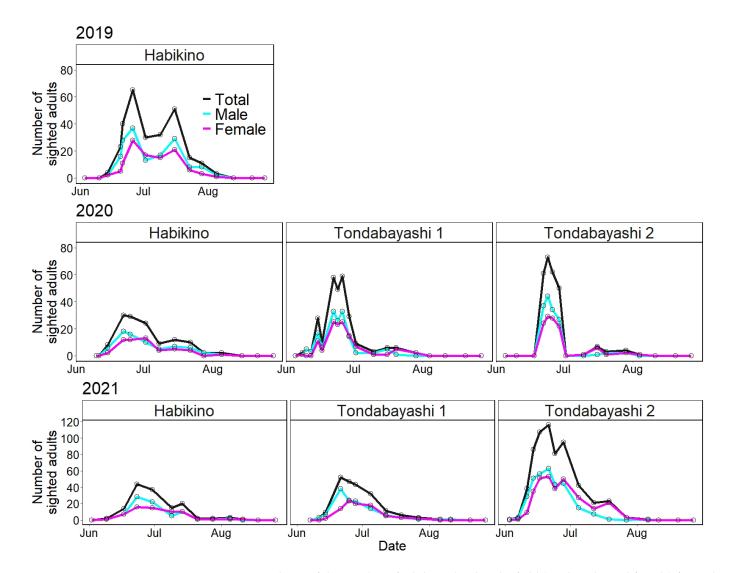


Figure 3. Line charts of the number of adults sighted in the field (total, male, and female) for each survey year and study site. Open circles represent the number of sighted adults on each survey date.

Without considering the differences among the study sites, the duration of seasonal prevalence of *A. bungii* adults was from 14 June to 5 August in 2019, from 8 June to 5 August in 2020, and from 3 June to 11 August in 2021 (Table 1). The surveys conducted in 2021 showed that *A. bungii* adults could be detected for a duration of more than two months (June to August) in the field in Osaka Prefecture.

Regarding the initial sighting day of *A. bungii* adults at the survey site, the earliest and latest dates were 3 June (at Tondabayashi 2 in 2021) and 22 June (at Tondabayashi 2 in 2020), respectively (Table 1). The previous week's survey on 22 June was not a suitable survey day (18 June; see Table S1 for climate data from the Japan Meteorological Agency, Sakai City: the nearest monitoring point to the study sites), and we did not identify an accurate initial sighting day in the 2020 survey. For the last sighting day, the earliest and latest dates were 29 July (at Tondabayashi 1 in 2020) and 11 August (at Tondabayashi 1 in 2021), respectively (Table 1). Regarding the peak dates, the earliest and latest dates were 21 June (at Tondabayashi 1 and 2 in 2021) and 26 June (at Habikino 1 in 2019 and at Tondabayashi 2 in 2020), respectively (Table 1). The peak dates varied slightly; however, the initial and last sighting dates were largely variable.

The period from the initial sighting day to the peak day was shorter than the period from the peak day to the last sighting day (e.g., in the 2019 survey; 12 days vs. 40 days); therefore, the distribution based on the number of sighted adults per day was not normal

but skewed to the left (abundant in the early phase of seasonal prevalence) (Figure 3). In addition, there were very few or no adults in August for 3 years.

Regarding the sex ratio, it was male-biased from the initial sighting day to the peak day (Figure 3). The total number of sighted males was consistently higher than that of females in the field surveys (Table 1).

3.2. Adult Emergence from Infested Trees

3.2.1. Dates of Adult Emergence from Infested Trees

Figure 4 shows the number of *A. bungii* adults that emerged daily from each infested tree using stacked bar plots (A) and the cumulative ratio of the number of *A. bungii* adults that emerged from the infested trees via tree types and all trees using stepped line plots (B). Table 2 shows the initial and last emergence dates as well as the emergence period for each tree.

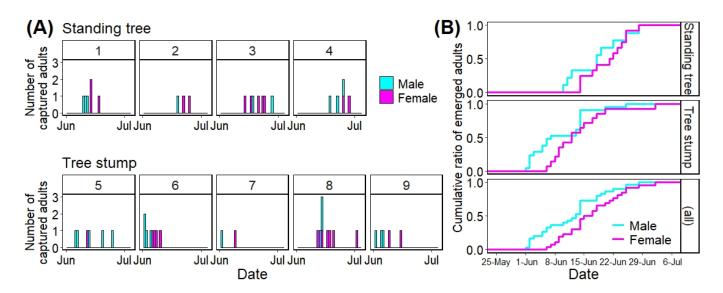


Figure 4. Number of adults that emerged daily from each tree (**A**) and cumulative ratio of the number of emerged adults among the tree types (including all trees) per day (**B**). Numbers (1 to 9) on each graph represent tree numbers that were allocated arbitrarily.

Table 2. Survey on the initial	and last captur	e dates, and the en	nergence perio	d from a test tree.
			P	

		First (First Capture		Capture	Emergence	Total Number of Adults		
Tree Type	Tree No.	Date	Elapsed Day	Date	Elapsed Day	Period (Day)	Emerged	Not Emerged	
	1	10 Jun	Day 10	18 Jun	Day 18	9	6 (3 3)	3	
Standing tree	2	19 Jun	Day 19	25 Jun	Day 25	7	3 (1 2)	1	
	3	14 Jun	Day 14	28 Jun	Day 28	15	7 (2 5)	2	
	4	18 Jun	Day 18	28 Jun	Day 28	11	5 (3 2)	1	
	5	6 Jun	Day 6	25 Jun	Day 25	20	10 (9 1)	8	
	6	1 Jun	Day 1	10 Jun	Day 10	10	9 (5 4)	5	
Tree stump	7	2 Jun	Day 2	9 Jun	Day 9	8	2(1 1)	1	
1	8	12 Jun	Day 12	2 Jul	Day 32	21	9 (3 6)	2	
	9	2 Jun	Day 2	15 Jun	Day 15	14	5 (3 2)	1	

Numbers in parenthesis with vertical slashes represent the number of emergence holes of male emergence and female emergence in order. The elapsed day was calculated based on the first emergence date of *Aromia bungii* adults (1 June in Tree No 6).

For the initial emergence dates of *A. bungii* adults from infested trees, the earliest and latest dates among the standing trees were 10 June (No. 1) and 19 June (No. 2), respectively,

and those among the tree stumps were 1 June (No. 6) and 12 June (No. 8), respectively (Table 2). The maximum difference in the initial emergence dates was 18 days among all trees (No. 6 vs. No. 2). Regarding the last captured dates, the earliest and latest dates among the standing trees were 18 June (No. 1) and 28 June (No. 3 and 4), respectively, and those among the tree stumps were 9 June (No. 7) and 2 July (No. 8), respectively (Table 2). The total emergence duration for the trees was 31 days (No. 6 vs. No. 8).

The time to 50% adult emergence was 19 June in standing trees, 12 June in tree stumps, and June 14 in all trees (Figure 4B). These three dates were earlier than the peak date (23 June) in the field survey at Habikino in 2021 (Figure 4 and Table 1); by the peak day, 66.7% adults in standing trees, 94.3% adults in tree stumps, and 83.9% adults in all trees had emerged from the infested trees (Figure 4).

The emergence periods among the standing trees were between 7 (No. 2) and 15 days (No. 3), and those among tree stumps were between 8 (No. 7) and 21 days (No. 8) (Table 2).

Twenty-one adults (9 males and 12 females) emerged from 28 emergence holes (75.0%) in four standing trees; a total of 35 adults (21 males and 14 females) emerged from 52 holes (67.3%) in five tree stumps. There was no significant difference in the sex ratio between the tree types (standing tree vs. tree stump: Chi-squared test: p = 0.21) and no obvious trends based on tree type (Table 2).

3.2.2. Factors Affecting Adult Emergence Day

Table 3 shows the results of the model selection on the LMM for adult-emergence days, including the regression coefficients of the selected variables in the models. The random intercept values for each test tree are shown in Appendix B (Table A2). The mean \pm standard deviation (SD), min, max, and median of the forewing length of the tested insects are shown in Appendix C (Table A3).

Table 3. Results of model selection (LMM) for adult emergence days.

Rank	AIC	Conditional R ²	Forewing Length	Sex (Female = 0)	Tree Type (Standing Tree = 0)	Intercept
1	348.7	0.706	_	-3.684	-9.169	21.365
2	350.5	0.709	0.154	-3.542	-9.145	17.670

Explanatory variables in the LMM formula (full model): forewing length + sex + tree type. AIC, Akaike's information criterion; LMM, linear mixed model. "-" indicates that the variable is not chosen in the model.

The best model (LMM) for adult emergence days was the one that included the explanatory variables sex (coefficient = -3.684) and tree type (coefficient = -9.169) (Table 3). On comparing the marginal means of adult-emergence days between the sexes, we found a significant difference between males and females (Tukey HSD test, difference in the means = 3.684: female minus male, p = 0.003). This result suggests that males will emerge 3.684 days earlier than females. There was a significant difference between standing trees and tree stumps (Tukey HSD test, difference in the means = 9.169: standing tree minus stump, p = 0.003). This result suggests that adults in tree stumps will emerge 9.169 days earlier than those in standing trees.

The deviances of the selected LMM and that of the LM (each with the same explanatory variables) were 338.7 and 361.9, respectively. This indicates that the model with random intercept by trees can better explain the emergence days than the model considering no definition of statistical errors derived from trees.

4. Discussion

A timely pest-control strategy to reduce the abundance of *A. bungii* adults in the field can help mitigate damage to host trees. Our field surveys showed that the appearance period of *A. bungii* adults in Osaka Prefecture spanned >2 months from June to August, with peak sightings in late June (Table 1). Adults were abundant in the early phase of the appearance period and rare or absent in the late phase, as reflected in the distribution

shapes of seasonal prevalence that skewed to the left with a unimodal peak in the field surveys (Figure 3). The same trend for adult field abundance during an appearance period was also reported in Tokushima Prefecture [9]. Therefore, control measures to suppress the population density of *A. bungii* adults in the field, such as insecticidal air-spraying, should be prioritized in the early phase of an appearance period; an appropriate application time in Osaka Prefecture is during the peak sighting in late June. To establish a control plan using insecticidal air-spraying, the application frequencies based on treatment concentrations need to be determined. Despite the increasing number of insecticides against *A. bungii* adults available in Japan [31], their residual effectiveness via treatment concentrations is not well examined. Studies should test the residual effects of insecticides and position each insecticidal treatment optimally in a pest control plan.

Among all the surveys, the seasonal prevalence of the Habikino 2019 survey appeared to have a bimodal peak—one in late June and the other in mid-July (Figure 3). Considering a general (2-year) life cycle in Japan [4], this bimodal peak may not necessarily suggest bivoltinism. The number of emerging *A. bungii* adults was higher on sunny days following a rainy day than on rainy days [32]. The second peak could correspond to a sunny day (16 July; see Table S1 for climate data from the Japan Meteorological Agency, Sakai City) and thus might be strongly influenced by the weather conditions.

The dates of initial appearance were earlier in Osaka Prefecture (except in the 2021 Tondabayashi 2 survey, which was unsuitable for identifying the initial detection date) than those previously recorded in other regions of Japan. The order of initial appearance in prefectures from earliest to latest dates is Osaka, Tokushima [8], Saitama [9], and Gunma [4]. In China, the appearance periods of *A. bungii* adults were earlier at lower latitudes [4]. From this perspective, we expected the appearance timing in Osaka Prefecture to be later than that in Tokushima Prefecture but obtained the opposite results. The annual climatic variations in each region [14] should also be considered. In the future, a meta-analysis using data from multiple years and various regions may help to clarify the factors influencing the seasonal prevalence of *A. bungii* adults.

The initial detection dates of A. bungii adults also differed among the surveys. In the 2021 surveys, the initial detection date of emerged adults from the infested trees (1 June) was earlier than that of sighted adults in the field (9 June) (Tables 1 and 2); no adults were sighted on 2 June in the field survey. Sighting adults via personal observation in the field during the early phase of seasonal prevalence with low adult abundance was difficult. Therefore, a survey to capture emerging adults from infested trees may be more suitable than field surveys to determine the initial detection date. For the Japanese pine sawyer Monochamus alternatus Hope (Coleoptera: Cerambycidae), emergence-forecasting using infested logs has been attempted by calculating the effective accumulated temperature, based on both the larval developmental zero [10] and local average temperatures [33–35]. A larval-developmental zero has not yet been reported for *A. bungii*, and can be a topic for future research. An in-depth insight into A. bungii larvae may help accurately forecast the initial emergence dates based on average ambient temperatures in the field. Conversely, when identifying the appearance periods of *A.bungii* adults in the field, using infested trees may not be appropriate. This is because the appearance period in the survey of infested trees (from 1 June to 2 July) was shorter than that in the field survey (from 9 June to 11 August) (Tables 1 and 2), leading to an underestimation of the period in the field.

As the best LMM suggested, tree types had a considerable influence on the adult emergence day, whereby adults emerged approximately 9.6 days earlier from tree stumps than from standing trees (Table 3). Additionally, the smaller deviance in the best LMM (338.7), with random error terms derived from trees, than that in the LM (361.9) suggests the influence of tree conditions. The maximum difference in the random intercept values was approximately 10.9 days (No. 1 vs. No. 8) among the trees (Appendix B). Thus, a very small number of samplings of infested trees or logs for emergence forecasting may hinder the identification of the initial emergence date. The factors affecting the difference between the tree types are unclear. In *Anoplophora glabripennis* (Motschulsky) (Coleoptera:

Cerambycidae), higher temperatures facilitate faster larval and pupal development [36]. In this study, the tree stumps might have been exposed to more sunlight through gaps in the canopy created by tree-cutting [37], and thus, became heated more easily than standing trees, thereby accelerating larval development and adult emergence. The emergence speed of *A. bungii* could differ depending on the outdoor-net chamber where the infested logs were placed [26]; adult emergence was earlier in the net chamber without a roof than in that with a roof [26]. Therefore, a detailed survey is warranted to determine the factors influencing the emergence timings of *A. bungii* adults, such as temperature, host trees' nutritional quality for larvae [38], and humidity in pupal chambers [39].

Regarding the emergence day by sex, males emerged approximately 3.7 days before females (Figure 4B) according to the most predictive model (LMM) (Table 3). This earlier emergence of *A. bungii* male is consistent with the finding of a previous study using infested logs [25] and with the overall ecological feature of the family Cerambycidae [4]. Moreover, our field surveys, based on the number of sighted adults, showed that the dates of initial and peak sighting in males were earlier than or equal to those in females (Figure 3).

The male/female ratio of *A. bungii* adults sighted in the field was male-biased (male/female >1) in total numbers, regardless of the survey years and study sites (Table 1). Therefore, *A. bungii* adults may be male-biased. However, our result is not consistent with that of previous studies. A survey using infested logs in Italy reported that the sex ratio was almost 1 (154/156) in *A. bungii* adults [3], similar to our result of emerged adults from infested trees (30/26). Another field survey of peach trees in Japan showed the same ratio: = of almost 1 (88/91) [8]. A survey using infested trees or logs appears to be the most reasonable method to determine the sex ratio because all emerged adults can be collected. Regarding the difference between the previous field survey [8] and our survey, the tree heights of the host species might affect the results; peach trees are usually <3 m and ornamental cherry trees are usually >3 m, the latter being our most monitored trees. Adult *A. bungii* males that emit a volatile sex-aggregating pheromone [19] may remain in the lower regions of trees for longer time than females, making it relatively easy to sight males and difficult to sight females on ornamental cherry trees. Future studies focusing on sex-specific locations on trees can help clarify the reason for the difference between our result and those of other studies.

In summary, based on a field survey conducted to determine the number of sighted *A. bungii* adults, the adult appearance period spanned >2 months (from June to August), with a peak sighting in late June in Osaka Prefecture. The distribution shape of the seasonal prevalence of *A. bungii* in the field was left-skewed, i.e., abundant in the initial phase and nearly absent by August. This abundance was indicated by a short-span emergence period of adults from the infested trees. A prediction model for the emergence days of *A. bungii* adults suggested that males emerge approximately 3.7 days earlier than females and that emergence days are largely influenced by infested-tree types (standing trees or tree stumps) and tree conditions. The sex ratio in the field survey using ornamental cherry trees was apparently male-biased; however, this result was inconsistent with previous studies, and differences between survey methods may have affected the results.

Supplementary Materials: The following supporting information can be downloaded at: https://www.mdpi.com/article/10.3390/insects13030222/s1, Table S1: climate data at Sakai City in Osaka Prefecture and number of adults sighted in the field surveys.

Author Contributions: Conceptualization, Y.Y. and S.K.; methodology, Y.Y.; validation, Y.Y. and S.K.; formal analysis, Y.Y.; investigation, Y.Y.; resources, S.K.; data curation, Y.Y. and S.K.; writing—original draft preparation, Y.Y.; writing—review and editing, Y.Y. and S.K.; visualization, Y.Y.; supervision, S.K.; project administration, S.K.; funding acquisition, S.K. All authors have read and agreed to the published version of the manuscript.

Funding: This work was supported by the NARO Bio-oriented Technology Research Advancement Institution under Grant [30023C] (research program on the development of innovative technology).

Institutional Review Board Statement: Not applicable.

Data Availability Statement: All data analyzed in this study are included in this article and supplementary materials.

Acknowledgments: We thank Masayuki Omote for technical support in the field surveys.

Conflicts of Interest: The authors declare no conflict of interest.

Appendix A

Table A1. Number of monitoring trees at each study site.

		2019			2020			2021		
Study Site	Tree Species	During Survey		During Survey			During Survey			
Study Site	file operies	Start	Cut	No Access	Start	Cut	No Access	Start	Cut	No Access
	Ornamental cherry (Cerasus spp.)	138	0	0	87	0	0	91	0	0
Habikino	Prunus mume	27	0	0	27	0	0	44	0	0
	<i>Prunus cerasifera</i> var. atropurpurea	16	0	0	10	0	0	10	0	0
Tondabayashi 1	Ornamental cherry (Cerasus spp.)		_	_	244	10	0	231	11	0
Tondabayashi 2	Ornamental cherry (Cerasus spp.)	_		_	134	5	36	249	0	0

Appendix B

Table A2. Result of random intercept values for each infested tree in the best linear mixed model(LMM) for adult emergence days in the 2021 survey.

Tree Type	Tree No.	Random Intercept Value
	1	-5.424
Star din a trac	2	1.387
Standing tree	3	0.351
	4	3.686
	5	4.552
	6	-4.719
Tree stump	7	-3.202
*	8	5.513
	9	-2.143

Explanatory variables in the best LMM formula: forewing length + sex + tree type + (1 | Tree No.).

Appendix C

Table A3. Mean \pm standard deviation (SD), min, max, and median of forewing length of emerged adults from infested trees.

Sex	Tree Type	$\mathbf{Mean} \pm \mathbf{SD}$	Min	Max	Median
261	Standing tree	22.9 ± 2.2	18.7	25.1	23.7
Male	Tree stump	22.4 ± 1.9	18.8	26.3	22.2
	Standing tree	24.0 ± 1.5	20.8	26.5	23.9
Female	Tree stump	23.8 ± 1.7	20.0	25.7	24.3

References

- 1. EPPO. EPPO datasheet on pests recommended for regulation Aromia bungii. EPPO Bull. 2015, 45, 4–8. [CrossRef]
- EFSA. Aromia bungii Pest Report to Support Ranking of EU Candidate Priority Pests; Pest Report EN-1639; EFSA: Parma, Italy, 2019; pp. 1–33. [CrossRef]
- Russo, E.; Nugnes, F.; Vicinanza, F.; Garonna, A.P.; Bernardo, U. Biological and molecular characterization of *Aromia bungii* (Faldermann, 1835) (Coleoptera: Cerambycidae), an emerging pest of stone fruits in Europe. *Sci. Rep.* 2020, 10, 7112. [CrossRef] [PubMed]
- 4. Iwata, R. *Aromia bungii* (Coleoptera: Cerambycidae): Taxonomy, distribution, biology and eradication. *For. Pests* **2018**, *67*, 7–34. (In Japanese)
- Tamura, S.; Shoda-Kagaya, E. Process of distribution expansion of the red-necked longicorn beetles *Aromia bungii* in Japan. *Shinrin Kagaku* 2020, *89*, 21–25. (In Japanese) [CrossRef]
- Uechi, N. Fruit tree damage by the red-necked longhorn beetle Aromia bungii. Shinrin Kagaku 2020, 89, 14–17. (In Japanese) [CrossRef]
- Yamamoto, Y. Invasion and control strategy of the red-necked longhorn beetle *Aromia bungii*. J. Pestic. Sci. 2020, 45, 127–133. (In Japanese) [CrossRef]
- 8. Nakano, A.; Watanabe, T. Damage caused by the red-necked longhorn beetle, *Aromia bungii* in peach orchards in Tokushima Prefecture and trial control method. *Plant Prot.* **2017**, *71*, 723–728. (In Japanese)
- 9. Kano, M.; Nonaka, T.; Kiriyama, S.; Iwata, R. *Aromia bungii* (Coleoptera: Cerambycidae), an invasive cerambycid, found at Soka, Saitama Pref., Japan, infesting cherry trees, *Cerasus × yedoensis* 'Somei-yoshino'. *For. Pests* **2014**, *63*, 101–105. (In Japanese)
- 10. Enda, N. Life history of the Japanese pine sawyer *Monochamus alternatus*. *For. Pests* **1976**, *12*, 182–185. Available online: https://forest-pests.sakura.ne.jp/backnumber/files/vol25/25-12.pdf (accessed on 31 January 2022). (In Japanese).
- 11. Iba, M.; Inoue, S.; Kikuchi, M. Ecological studies on the yellow-spotted longicorn beetle, *Psacothea hilaris* Pascoe I. The local difference in the seasonal prevalence of the adult insect. *J. Sericult. Sci. Jpn.* **1976**, *45*, 156–160. (In Japanese) [CrossRef]
- Flaherty, L.; Quiring, D.; Pureswaran, D.; Sweeney, J. Evaluating seasonal variation in bottom-up and top-down forces and their impact on an exotic wood borer, *Tetropium fuscum* (Coleoptera: Cerambycidae). *Environ. Entomol.* 2013, 42, 957–966. [CrossRef] [PubMed]
- Akessé, E.N.; Ouali-N'Goran, S.-W.M.; N'Dépo, O.R.; Tano, D.K.C. Population fluctuation of *Diastocera trifasciata* (Fabricius, 1775) (Coleoptera: Cerambycidae), cashew branches girdler in the Brobo locality (Central Côte d'Ivoire). *J. Entomol. Zool. Stud.* 2018, *6*, 1064–1070. Available online: https://www.entomoljournal.com/archives/2018/vol6issue5/PartR/6-5-59-552.pdf (accessed on 31 January 2022).
- Hanks, L.M.; Reagel, P.F.; Mitchell, R.F.; Wong, J.C.H.; Meier, L.R.; Silliman, C.A.; Graham, E.E.; Striman, B.L.; Robinson, K.P.; Mongold-Diers, J.A.; et al. Seasonal phenology of the cerambycid beetles of east central Illinois. *Ann. Entomol. Soc. Am.* 2014, 107, 211–226. [CrossRef]
- 15. Handley, K.; Hough-Goldstein, J.; Hanks, L.M.; Millar, J.G.; D'amico, V. Species richness and phenology of cerambycid beetles in urban forest fragments of northern Delaware. *Ann. Entomol. Soc. Am.* **2015**, *108*, 251–262. [CrossRef]
- 16. Lyons-Yerion, C.D.; Barbour, J.D.; Mongold-Diers, J.A.; Williams, C.J.; Cook, S.P. Identification of a male-produced volatile pheromone for *Phymatodes dimidiatus* (Coleoptera: Cerambycidae) and seasonal flight phenology of four Phymatodes species endemic to the North American intermountain west. *Environ. Entomol.* **2020**, *49*, 1077–1087. [CrossRef] [PubMed]
- 17. Shibata, E. Seasonal fluctuation and spatial pattern of the adult population of the Japanese pine sawyer, *Monochamus alternatus* Hope (Coleoptera: Cerambycidae), in young pine forests. *Appl. Entomol. Zool.* **1981**, *16*, 306–309. [CrossRef]
- Keszthelyi, S. Diversity and seasonal patterns of longhorn beetles (Coleoptera: Cerambycidae) in the Zselic region, Hungary. North-West. J. Zool. 2015, 11, 62–69. Available online: http://biozoojournals.ro/nwjz/content/v11n1/nwjz_141105_Keszthelyi.pdf (accessed on 31 January 2022).
- Xu, T.; Yasui, H.; Teale, S.A.; Fujiwara-Tsujii, N.; Wickham, J.D.; Fukaya, M.; Hansen, L.; Kiriyama, S.; Hao, D.; Nakano, A.; et al. Identification of male-produced sex-aggregation pheromone for a highly invasive cerambycid beetle, *Aromia bungii. Sci. Rep.* 2017, 7, 7330. [CrossRef]
- 20. Germinara, G.S.; Pistillo, M.; Griffo, R.; Garonna, A.P.; Di Palma, A. Electroantennographic responses of *Aromia bungii* (Faldermann, 1835) (Coleoptera, Cerambycidae) to a range of volatile compounds. *Insects* **2019**, *10*, 274. [CrossRef]
- Yasui, H.; Fujiwara-Tsujii, N.; Kugimiya, S.; Haruyama, N. Extension of sustained pheromone release for monitoring an emerging invader, red-necked longicorn beetle Aromia bungii (Coleoptera: Cerambycidae). Appl. Entomol. Zool. 2021, 56, 291–297. [CrossRef]
- Esaki, K. Seasonal prevalence of the Japanese pine sawyer, *Monochamus alternatus. Bull. Ishikawa. Agr. For. Res. Cen. For. Exp. Stn.* 2013, 34, 47. Available online: https://www.pref.ishikawa.lg.jp/ringyo/publish/kenkyuuhoukoku/documents/34-11_kamikirihassei.pdf (accessed on 31 January 2022). (In Japanese).
- 23. Han, J.-H.; Yoon, C.; Shin, S.-C.; Kim, G.-H. Seasonal occurrence and morphological measurements of pine sawyer, *Monochamus saltuarius* adults (Coleoptera: Cerambycidae). J. Asia-Pac. Entomol. 2007, 10, 63–67. [CrossRef]
- 24. Maier, C.T. Emergence, trapping, and seasonal abundance of adult Cerambycidae (Coleoptera) associated with Cupressaceae in Connecticut. *J. Econ. Entomol.* 2008, 101, 430–437. [CrossRef] [PubMed]
- 25. Urano, T.; Shoda-Kagaya, E. Longevity and lifetime fecundity of rearing adults of *Aromia bungii* (Coleoptera: Cerambycidae). *Kanto J. For. Res.* **2017**, *68*, 25–28. (In Japanese)

- 26. Urano, T. Reproductive biology of *Aromia bungii* (Faldermann) (Coleoptrra: Cerambycidae) adults emerged from infested trunks of *Cerasus* × *yedoensis* 'Somei-Yoshino'. *For. Pests* **2018**, *67*, 230–236. (In Japanese)
- 27. Gotoh, T.; Shishiuchi, J.; Sugita, H. Emergence and oviposition of the alder longicorn beetle, *Cagosima sanguinolenta* Thomson (Coleoptera, Cerambycidae), and its damage in a young stand of *Betula maximowicziana* Regel (Betulaceae). *Tohoku J. For. Sci.* 2007, 12, 291–297. (In Japanese) [CrossRef]
- Yamamoto, Y.; Uehara, K.; Ishikawa, Y.; Tsuyoshi, Y. Survey on the actual damage by the invasive red-necked longhorn beetle (*Aromia bungii*) harmful to trees such as the Japanese flowering cherries. A. R. Pro. Nat. Found. Jpn. 2019, 8, 24–35. (In Japanese) [CrossRef]
- 29. R: A Language and Environment for Statistical Computing. Available online: https://www.R-project.org/ (accessed on 31 January 2022).
- 30. Akaike, H. A new look at the statistical model identification. IEEE Trans. Autom. Contr. 1974, 19, 716–723. [CrossRef]
- Funaki, Y. The emergency approach to pesticide registration for the red-necked longhorn beetle, *Aromia bungii*. *Plant Prot.* 2019, 73, 413–419. (In Japanese)
- Nakano, A. Damage situations and control measures for the red-necked longhorn beetle *Aromia bungii* in Tokushima Prefecture. *Noyaku Jidai* 2018, 199, 30–34. Available online: https://www.nippon-soda.co.jp/nougyo/pdf/no199/199_030.pdf (accessed on 31 January 2022). (In Japanese).
- Sano, N.; Fujishita, A. Methods of forecasting the occurrence and seasonal prevalence of adult emergence of Japanese pine sawyer (*Monochamus alternatus*) in Shizuoka Prefecture. *Bull. Shizuoka. For. Tec. Cen.* 1996, 24, 9–13. Available online: https://agriknowledge.affrc.go.jp/RN/2030550422.pdf (accessed on 31 January 2022).
- Matsuura, T.; Aiura, H. Prediction of damage dynamics by pine wilt disease reflected recent meteorological data in Toyama prefecture: Vertical distribution of the damage and emergence period of *Monochamus alternatus* adult. *Bull. Toyama For. Res. Inst.* 2018, 10, 24–31. Available online: https://taffrc.pref.toyama.jp/nsgc/shinrin/webfile/t1_b6faf7efa839c2dacd83250ca174b27c.pdf (accessed on 31 January 2022).
- Ohsawa, M.; Iijima, H. Adult emergence of *Monochamus alternatus*, the insect vector of pine wilt disease, in Yamanashi Prefecture. Bull. Yamanashi. For. Res. Inst. 2021, 40, 7–10. Available online: https://www.pref.yamanashi.jp/shinsouken/report/documents/ 40_1_osawaiijima.pdf (accessed on 31 January 2022).
- 36. Keena, M.A.; Moore, P.M. Effects of temperature on *Anoplophora glabripennis* (Coleoptera: Cerambycidae) larvae and pupae. *Environ. Entomol.* **2010**, *39*, 1323–1335. [CrossRef] [PubMed]
- 37. Esaki, K. Spatio-temporal distribution of adult emergence holes in trees infested by the Japanese pine sawyer *Monochamus alternatus* (Coleoptera: Cerambycidae) and its relation to inside tree temperature. *Bull. Ishikawa Agr. For. Res. Cen. For. Exp. Stn.* 2021, 52, 6–11. Available online: https://www.pref.ishikawa.lg.jp/ringyo/publish/kenkyuuhoukoku/documents/52-2______distribution-temperature.pdf (accessed on 31 January 2022). (In Japanese).
- Akbulut, S.; Keten, A.; Baysal, I.; Yuksel, B. The effect of log seasonality on the reproductive potential of *Monochamus galloprovincialis* Olivier (Coleoptera: Cerambycidae) reared in black pine logs under laboratory conditions. *Turk. J. Agric. For.* 2007, 31, 413–422. [CrossRef]
- 39. Taniwaki, T. Temperature and humidity conditions in the xylem of the damaged tree by pine wilt disease placed at bare and tree-shaded sites. *J. Jpn. For. Soc.* **2008**, *90*, 253–256. (In Japanese) [CrossRef]