Supplementary Materials: Enzyme-Catalyzed Synthesis of Water-Soluble Conjugated Poly[2-(3-thienyl)-Ethoxy-4-Butylsulfonate]

Yun Zhao, Hongyan Zhu, Xinyang Wang, Yingying Liu, Xiang Wu, Heyuan Zhou and Zhonghai Ni

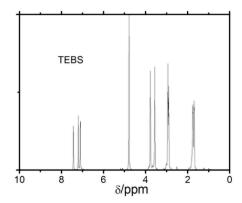


Figure S1. ¹H NMR spectrum of (3-thienyl)-ethoxy-4-butylsulfonate (TEBS).

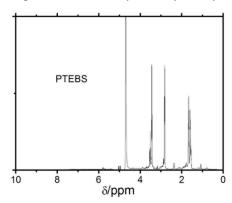


Figure S2. ¹H NMR spectrum of poly[2-(3-thienyl)-ethoxy-4-butylsulfonate] (PTEBS).

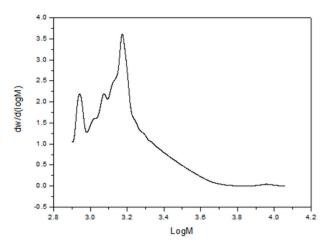


Figure S3. GPC trace of PTEBS.



© 2016 by the authors; licensee MDPI, Basel, Switzerland. This article is an open access article distributed under the terms and conditions of the Creative Commons by Attribution (CC-BY) license (http://creativecommons.org/licenses/by/4.0/).