

Article

Modeling the Influence of Diffusion-Controlled Reactions and Residual Termination and Deactivation on the Rate and Control of Bulk ATRP at High Conversions

Ali Mohammad Rabea and Shiping Zhu *

Department of Chemical Engineering, McMaster University, Hamilton, ON L8S 4L7, Canada; E-Mail: mohama38@mcmaster.ca

* Author to whom correspondence should be addressed; E-Mail: zhuship@mcmaster.ca; Tel.: +1-905-525-9140 (ext. 24962); Fax: +1-905-521-1350.

Academic Editor: Thomas Junkers

Received: 19 March 2015 / Accepted: 20 April 2015 / Published: 28 April 2015

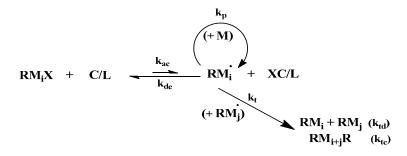
Abstract: In high-conversion atom transfer radical polymerization (ATRP), all the reactions, such as radical termination, radical deactivation, dormant chain activation, monomer propagation, etc. could become diffusion controlled sooner or later, depending on relative diffusivities of the involved reacting species. These diffusion-controlled reactions directly affect the rate of polymerization and the control of polymer molecular weight. A model is developed to investigate the influence of diffusion-controlled reactions on the high conversion ATRP kinetics. Model simulation reveals that diffusion-controlled termination slightly increases the rate, but it is the diffusion-controlled deactivation that causes auto-acceleration in the rate ("gel effect") and loss of control. At high conversions, radical chains are "trapped" because of high molecular weight. However, radical centers can still migrate through (1) radical deactivation—activation cycles and (2) monomer propagation, which introduce "residual termination" reactions. It is found that the "residual termination" does not have much influence on the polymerization kinetics. The migration of radical centers through propagation can however facilitate catalytic deactivation of radicals, which improves the control of polymer molecular weight to some extent. Dormant chain activation and monomer propagation also become diffusion controlled and finally stop the polymerization when the system approaches its glass state.

Keywords: modeling; ATRP; high conversion; diffusion-controlled reactions; radical termination; radical deactivation; dormant chain activation; monomer propagation

1. Introduction

Controlled radical polymerization (CRP) (or equivalently, reversible-deactivation radical polymerization, RDRP), such as stable free radical polymerization (SFRP) (or equivalently, aminoxyl-mediated radical polymerization, AMRP) [1], atom transfer radical polymerization (ATRP) (or equivalently, controlled reversible-deactivation radical polymerization) [2,3], and reversible addition fragmentation chain transfer (RAFT) polymerization (or equivalently, degenerate-transfer radical polymerization) [4], has attracted great attention in synthesis of well-controlled functional polymers. Among different CRP methods, ATRP is of particular interest for its high potential of applications in various areas [5]. Control over chain microstructure such as molecular weight distribution (MWD) (or equivalently, molar mass distribution) and polymerization system livingness depend on the polymerization recipes and conditions, which determine the rates of radical termination, radical deactivation, dormant chain activation, and monomer propagation. Numerous studies have been carried out to investigate the influences of chemical recipes [6–8], catalyst solubility and catalyst supporting [9–12], as well as thermal history [13,14], on the ATRP kinetics and polymer molecular weight control. There have been also many modeling efforts made to predict the polymerization behaviors [15–20].

An important objective of our research program is to tackle the challenges that face commercial exploitations of the CRP processes. Minimizing the catalyst concentration [21,22] and maximizing monomer conversion and eliminating organic solvent as much as possible represent some of the major challenges in this area. Both solvent and residual monomer impose high costs and energy consumption in their separation and purification. High monomer conversions and high solid content polymerization systems are thus most desirable. The problem has been attributed to the diffusion-controlled deactivation reaction which occurs at high conversions [23]. It decreases the radical deactivation rate and causes a "gel effect" in the polymerization rate, leading to the loss of control over polymer molecular weight and resulting in a high polydispersity index (PDI) (or equivalently, dispersity, *D*) for the synthesized polymers. The most important reactions in an ATRP system are termination, deactivation, activation and propagation as shown in Scheme 1.



Scheme 1. Schematic presentation of the most important reactions in atom transfer radical polymerization (ATRP).

In Scheme 1, M, C, L and XC represent the monomer, catalyst, ligand and deactivator; RM_i , RM_i , RM_i and $RM_{i+j}R$ are the living chain, dormant chain, dead chain formed by disproportionation termination and dead chain by combination termination; i and j denote the number of monomeric units in the polymer chain; k is a rate coefficient with subscript ac indicating activation; de, deactivation; p, propagation; t, termination; td, termination by disproportionation and tc, termination by combination, respectively. The reactants are monomer, initiator and catalyst with the initial concentrations of $[M]_0$, $[RX]_0$ and $[C]_0$, respectively.

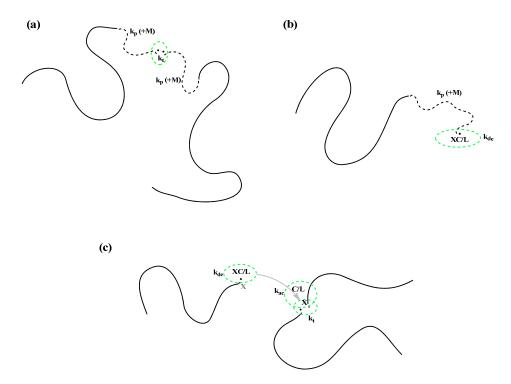
In our previous study [13], the bulk ATRP of methyl methacrylate (MMA) was carried out up to very high conversions. The results showed that although the livingness of polymer chains was preserved because of the diffusion-controlled termination, the control over polymer molecular weight was lost because of the diffusion-controlled deactivation. The final products had broad MWDs with high PDIs. In another study [14], it was found that by elevating polymerization temperature at high conversions, it was possible to postpone the diffusion-controlled deactivation and obtain highly living and well controlled polymer chains at an almost complete conversion.

We focus on developing experimental strategies for high livingness and good control of CRP at high conversions. The molecular processes involved in the high conversion polymerization are indeed very complicated. In general, any reaction could become diffusion controlled. The fast reactions become diffusion controlled earlier. Typically, radical termination is the first reaction that experiences diffusion limitations, because the reaction involves two chain species of low diffusivity. It is also because of the termination rate coefficient which is the highest among all the reactions. Radical deactivation is the second reaction that onsets diffusion control, because it has a lower rate coefficient than termination and also because it involves one chain and the other small catalytic deactivator. In conventional free radical polymerization, diffusion-controlled termination causes an auto-acceleration in the polymerization rate (named Trommsdorff effect or a misnomer "gel effect"). In CRP, it is the diffusion-controlled deactivation that is responsible for the "gel effect" occurring. Diffusion-controlled termination in CRP is considered as an asset that helps the livingness of polymer chains [13,16].

By further increasing the conversion, the system becomes more viscous, small reactants such as catalytic activator and deactivator as well as monomer also experience diffusion limitations. This is particularly true when the system approaches its glass state when the glass transition temperature of the synthesized polymer is higher than the temperature of the polymerization. In the conventional free radical polymerization, diffusion-controlled monomer propagation is responsible for the termination of polymerization at an incomplete conversion (termed "glass effect"). However, it is much more complicated in CRP processes. At this stage, all the small molecule reactants are limited by diffusion. Monomer propagation and dormant chain activation reactions also become diffusion controlled. Depending on the relative sizes and diffusivities of monomer and catalytic activator, as well as the rate coefficients of propagation and activation, one can undergo diffusion control earlier than the other. Either diffusion controlled propagation or diffusion controlled activation can stop the polymerization.

It is also well known that at intermediate and high conversions, while radical chains are limited by diffusion, the radical centers can be still mobile. One mechanism is through monomer propagation. When one monomer is added to a chain end, the radical center moves one step further. This migration of radical center by propagation facilitates residual termination and deactivation. The residual "termination by propagation" has been well studied in the conventional free radical polymerization

(Scheme 2a) [24]. However, its effect on CRP has not been investigated thoroughly. The residual "deactivation by propagation" is a totally new concept of the present work. Based on intuition, the residual deactivation should help to improve the control at high conversions (Scheme 2b).



Scheme 2. Schematic presentation of (a) termination by propagation, (b) deactivation by propagation, and (c) termination by activation/deactivation, which can possibly occur in ATRP at high conversions when small reactants experience diffusion limitations. M, C, L and XC represent the monomer, catalyst, ligand and deactivator; k is a rate coefficient with subscript ac indicating activation; de, deactivation; p, propagation and t, termination, respectively.

Furthermore, the recent advent in surface-initiated CRP research reveals additional possible mechanisms of radical center migration. Radicals growing from the surface are constrained by their chains covalently bonded to the surface. The radicals cannot reach each other to be terminated. However, there were some experimental data that supported radical termination. A new "hopping" mechanism was thus proposed by Zhu *et al.* [25,26]. A radical center can be deactivated in one spot by a catalytic deactivator. The latter quickly moves to another spot to activate a radical center. A net outcome of this deactivation/activation cycle is migration of the radical center from one spot to another, which can facilitate radical termination, if another radical center happens to be at the vicinity. This "hopping" migration can also exist in the bulk or solution CRP at high conversions (Scheme 2c). The residual termination caused by the radical "hopping" could also affect the control of ATRP, which has not been investigated.

Considering all the complicated mechanisms outlined above, one must resort to the use of modeling approaches to investigate their influences in CRP processes. In this paper, we develop a kinetic model that includes all the possible reactions at high conversions and examine their effects on the polymerization rate and the control of polymer molecular weight in a bulk ATRP using methyl methacrylate (MMA) as a model system.

2. Theoretical Development

Mass balance equations for living, dormant and dead chains formed by radical termination by disproportionation and combination (Scheme 1) have been shown in Equations (1)–(4), respectively [15]. No chain transfer has been considered during polymerization.

$$\frac{d[RM_{i}^{\bullet}]}{dt} = k_{p}[RM_{i-1}^{\bullet}][M] - k_{p}[RM_{i}^{\bullet}][M] + k_{ac}[RM_{i}X][C] - k_{de}[RM_{i}^{\bullet}][XC] - k_{t}[RQ_{0}^{\bullet}][RM_{i}^{\bullet}]$$
(1)

$$\frac{d[RM_iX]}{dt} = -k_{ac}[RM_iX][C] + k_{de}[RM_i^{\bullet}][XC]$$
(2)

$$\frac{d[RM_i]}{dt} = k_{td}[RQ_0^{\bullet}][RM_i^{\bullet}] \tag{3}$$

$$\frac{d[RM_iR]}{dt} = \frac{k_{tc}}{2} \sum_{i=0}^{i} [RM_j^{\bullet}] [RM_{i-j}^{\bullet}]$$

$$\tag{4}$$

By using the conservation Equations (5)–(8) and applying the method of moments, the zeroth-, first-and second-order moment equations were derived [15].

$$[RQ_0^{\bullet}] + [RQ_0X] + [RQ_0] + 2[RQ_0R] = [RX]_0 \tag{5}$$

$$[RQ_0X] + [XC] = [RX]_0 (6)$$

$$[C] + [XC] = [C]_0 (7)$$

$$[RQ_1^{\bullet}] + [RQ_1X] + [RQ_1] + [RQ_1R] = [M]_0 - [M]$$
(8)

For the zeroth-order moments,

$$\frac{d[RQ_0^{\bullet}]}{dt} = k_{ac}[RQ_0X]([C]_0 - [RX]_0 + [RQ_0X]) - k_{de}[RQ_0^{\bullet}]([RX]_0 - [RQ_0X]) - k_t[RQ_0^{\bullet}]$$
(9)

$$\frac{d[RQ_0X]}{dt} = -k_{ac}[RQ_0X]([C]_0 - [RX]_0 + [RQ_0X]) + k_{de}[RQ_0^{\bullet}]([RX]_0 - [RQ_0X])$$
(10)

$$\frac{d[RQ_0]}{dt} = k_{td}[RQ_0^{\bullet}][RQ_0^{\bullet}] \tag{11}$$

$$\frac{d[RQ_0R]}{dt} = \frac{k_{tc}}{2} [RQ_0^{\bullet}][RQ_0^{\bullet}]$$
 (12)

For the first-order moments,

$$\frac{d[RQ_1^{\bullet}]}{dt} = k_p[RQ_0^{\bullet}][M]_0(1-X) + k_{ac}[RQ_1X]([C]_0 - [RX]_0 + [RQ_0X]) - k_{de}[RQ_1^{\bullet}]([RX]_0 - [RQ_0X]) - k_t[RQ_0^{\bullet}][RQ_1^{\bullet}]$$
(13)

$$\frac{d[RQ_1X]}{dt} = -k_{ac}[RQ_1X]([C]_0 - [RX]_0 + [RQ_0X]) + k_{de}[RQ_1^{\bullet}]([RX]_0 - [RQ_0X])$$
(14)

$$\frac{d[RQ_1]}{dt} = k_{td}[RQ_0^{\bullet}][RQ_1^{\bullet}] \tag{15}$$

$$\frac{d[RQ_1R]}{dt} = k_{tc}[RQ_0^{\bullet}][RQ_1^{\bullet}] \tag{16}$$

For the total moment of the second order,

$$\frac{d([RQ_2^{\bullet}] + [RQ_2X] + [RQ_2] + [RQ_2R])}{dt} = k_p[RQ_0^{\bullet}][M] + 2k_p[RQ_1^{\bullet}][M] + k_{tc}[RQ_1^{\bullet}][RQ_1^{\bullet}]$$
(17)

For the conversion (X),

$$\frac{dX}{dt} = k_p [RQ_0^{\bullet}](1 - X) \tag{18}$$

Number-average chain length, weight-average chain length, and PDI are calculated by using the Equations (19)–(21).

$$\overline{r_N} = \frac{[RQ_1^{\bullet}] + [RQ_1X] + [RQ_1] + [RQ_1R]}{[RQ_0^{\bullet}] + [RQ_0X] + [RQ_0] + [RQ_0R]}$$
(19)

$$\overline{r_w} = \frac{[RQ_2^{\bullet}] + [RQ_2X] + [RQ_2] + [RQ_2R]}{[RQ_1^{\bullet}] + [RQ_1X] + [RQ_1] + [RQ_1R]}$$
(20)

$$PDI = \frac{\overline{r_w}}{r_N} \tag{21}$$

2.1. Diffusion-Controlled Reactions

When a polymerization proceeds to higher monomer conversions, especially in bulk situation, the system becomes viscous and the rate coefficients of reactions involving chain reacting species could become chain-length dependent. For the termination reaction, as it involves two radical chains, diffusion-controlled termination starts at almost low conversions [27]. The reaction rate coefficients do not remain constant but change during polymerization. There are different ways to account for this effect in modeling the polymerization kinetics, as summarized by D'hooge *et al.* [28]. In this work, the simple approach based on the free volume theory was employed [28]. In this model, the relative contributions of chemical activation and diffusion to reaction rate coefficients can be expressed as Equation (22),

$$\frac{1}{k_j} = \frac{1}{k_{j,C}} + \frac{1}{k_{j,D}} \tag{22}$$

In Equation (22), subscript j can be termination (t), deactivation (de), activation (ac) and propagation (p). Subscript C and D indicate the chemical and diffusion contributions to the reaction rate coefficient, respectively. The diffusion-controlled rate coefficient ($k_{j,D}$) is proportional to the diffusion coefficients of the reactants, which are a function of viscosity (polymer concentration) and molecular weight.

In this study, for the diffusion part of the rate coefficients, the free volume-based semi-empirical equations are used, Equations (23) and (24) give the $k_{j,D}$ for polymer chains and small molecule reactants (catalyst and monomer), respectively [29]. $(\overline{r_N})^{-2}$ is incorporated in Equation (23), as the $k_{j,D}$ for polymer chains is chain-length dependent as well.

$$k_{j,D} = k_{j,D}^{0}(\overline{r_N})^{-2} exp\left(\frac{-1}{v_f}\right)$$
(23)

$$k_{j,D} = k_{j,D}^0 exp\left(\frac{-1}{v_f}\right) \tag{24}$$

where $k_{j,D}^0$ is considered as an adjustable parameter, which is sensitive to the onset of the corresponding diffusion-controlled reactions. $\overline{r_N}$ is the number-average chain length as defined by Equation (19). Also, v_f is the free volume fraction, which is related to polymer concentration (Equation (25)) [29,30],

$$v_f = [0.025 + \alpha_P (T - T_{gP})] X + [0.025 + \alpha_M (T - T_{gM})] (1 - X)$$
(25)

where α , X and T_g are the coefficients of thermal expansion, conversion and glass transition temperature, with the subscripts P and M indicating polymer and monomer, respectively. In addition, as T_g of the polymer is related to the polymer type and changes with conversion, Equation (26) has been used for the polymerization of methyl methacrylate (MMA).

$$T_{gP} = 378 - \frac{2.11 \times 10^4}{\overline{r_N} \times 100} \tag{26}$$

2.2. Residual Termination and Deactivation

In high-conversion ATRP, when radical chains are trapped (*i.e.*, zero translational diffusion), the catalyst complexes can still move around and activation and deactivation reactions continue to occur. Deactivation of a radical at one site, followed by activation of a dormant chain end at another site through diffusion of the catalyst species, is equivalent to migration of the radical center from one site to the other site. This radical "hopping" migration increases the chance of radical termination. So, faster deactivation and activation reactions mean faster migration of radical centers and higher radical termination rate. A simple equation, $k_{t,D}$ (= $z_{tde}k_{de}$ [CuBr₂]), was proposed to account for contribution of the "hopping" mechanism toward residual radical termination [26].

In the high conversion free radical polymerization, when all reactants, except for monomer, are trapped, radicals can still be terminated due to propagation diffusion: $k_{t,D}$ (= $z_{tp}k_p[M]$), where z_{tp} is a constant [24]. This termination by propagation concept has been employed in modeling ATRP at high conversion [16]. In this study, in addition to the residual termination by propagation, the residual deactivation by propagation is also included. Furthermore, when polymer chains and catalytic deactivators are trapped at high conversion, the radical chains can still propagate, and upon reaching the deactivator molecules, the deactivation reaction occurs. Similar to termination, the residual deactivation can be expressed as $k_{de,D}$ (= $z_{de}k_p[M]$), which contributes to the diffusion-controlled deactivation rate coefficient.

2.3. Parameters and Initial Conditions

Table 1 gives the parameters and initial conditions for solving the above moment equations. The parameters are for the bulk ATRP of MMA with a monomer/initiator molar ratio of 200 and CuBr/4,4'-Dinonyl-2,2'-dipyridyl (dNbpy) as the catalyst complex. From the previous study [14], it is known that with this recipe the diffusion-controlled deactivation occurs around 50% conversion and the maximum monomer conversion at 70 °C is around 90%.

Parameters	Value	Reference or Comments
$k_{ac,C} (L \cdot mol^{-1} \cdot s^{-1})$	0.37	[16]
$k_{de,C} (L \cdot mol^{-1} \cdot s^{-1})$	5.28×10^{5}	[16]
$k_{p,C} (L \cdot mol^{-1} \cdot s^{-1})$	1051	[31]
$k_{tc,C} (L \cdot mol^{-1} \cdot s^{-1})$	10^{7}	[16]
$k_{td,C} (L \cdot mol^{-1} \cdot s^{-1})$	9.21×10^{7}	[16]
$\alpha_{\mathrm{M}}~(\mathrm{K}^{-1})$	0.001	[16]
$\alpha_{\rm P}({ m K}^{-1})$	0.00048	[16]
$T_{gM}(K)$	167	[16]
$[\mathrm{M}]_0\ (\mathrm{mol}\!\cdot\!\mathrm{L}^{-1})$	9.35	Bulk MMA
$[RX]_0 \text{ (mol} \cdot L^{-1})$	0.0488	Initiator
$[\mathrm{C}]_0\ (\mathrm{mol}\cdot\mathrm{L}^{-1})$	0.0244	CuBr
T (K)	343	Reaction Temperature

Table 1. Initial conditions and parameters used in the model simulation.

3. Results and Discussion

The influences of the various diffusion-controlled reactions, residual termination and deactivation on the polymerization rate and polymer molecular weight control are examined using the model simulation, in the order that they could potentially occur during polymerization. The radical termination reaction has the highest rate coefficient and involves two chains, which readily experience diffusion limitations. It thus becomes diffusion controlled at relatively low monomer conversions. Figure 1 compares the kinetic behaviors of the bulk ATRP of MMA with and without diffusion-controlled termination, with and without residual termination, but excluding the other diffusion-controlled reactions.

Figure 1a shows that for the system without any diffusion-controlled reaction, the polymerization rate is slower. The onset of diffusion-controlled termination slightly increases the radical concentration, resulting in a minor increase in the rate. However, the influences of the residual termination by "hopping" mechanism and that by propagation on the rate are negligible. In contrast to the conventional free radical polymerization, in which diffusion-controlled termination can cause a dramatic auto-acceleration (*i.e.*, "gel effect"), the diffusion-controlled termination in ATRP does not have as much influence. The reason is that the radical concentration in the former is determined by the initiation and termination reactions, while that in the latter is mainly regulated by the activation and deactivation reactions. The termination does not significantly change the equilibrium of activation and deactivation. Figure 1b shows that PDI remains lower than 1.2 because of negligible influence of the termination reaction.

Radical deactivation in ATRP involves a large radical chain and a small catalytic deactivator. Second to termination, it can easily become diffusion controlled at medium conversions (in this case, around 50% conversion). One might argue that activation and deactivation should onset diffusion control at the same time because both reactions are between large chains and small catalytic molecules. However, it is indicated that because of lower diffusivity of larger deactivator, diffusional limitation on deactivation reaction is more severe than activation [18]. Furthermore, the deactivation rate coefficient is typically much higher than that of activation. A faster reaction becomes diffusion controlled earlier than a slower one, which is evident from Equation 22. Figure 2 shows the influence of diffusion-controlled deactivation with or without residual deactivation on the rate and control of polymerization, in the

presence of diffusion-controlled termination ($k_{t,D}^0 = 10^{14}$) and residual termination ($z_{tde} = 100 \& z_{tp} = 10$). It also shows the change of k_{de} in a log scale with conversion.

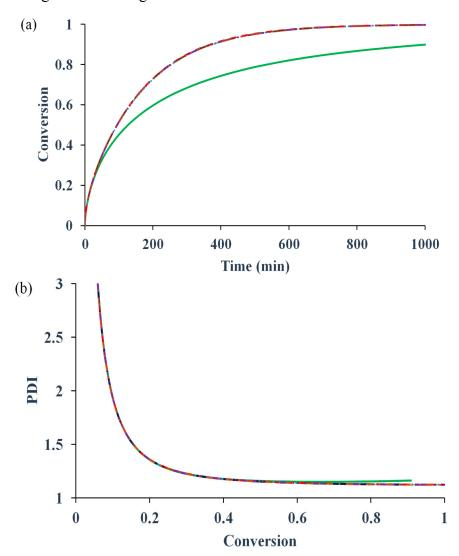


Figure 1. Effects of diffusion-controlled termination and residual termination on (a) conversion *versus* time (b) polydispersity index (PDI) *versus* conversion. No diffusion-controlled termination (, translational diffusion-controlled termination ($k_{t,D}^0 = 10^{14}$) but no residual termination (......), translational diffusion-controlled termination ($k_{t,D}^0 = 10^{14}$) with residual termination by radical hopping via deactivation/activation reactions ($z_{tde} = 10$) (---) & ($z_{tde} = 100$) (-·--), and translational diffusion-controlled termination ($k_{t,D}^0 = 10^{14}$) with residual termination by radical hopping ($z_{tde} = 100$) and monomer propagation ($z_{tp} = 1$) (-···) & ($z_{tp} = 10$) (-···).

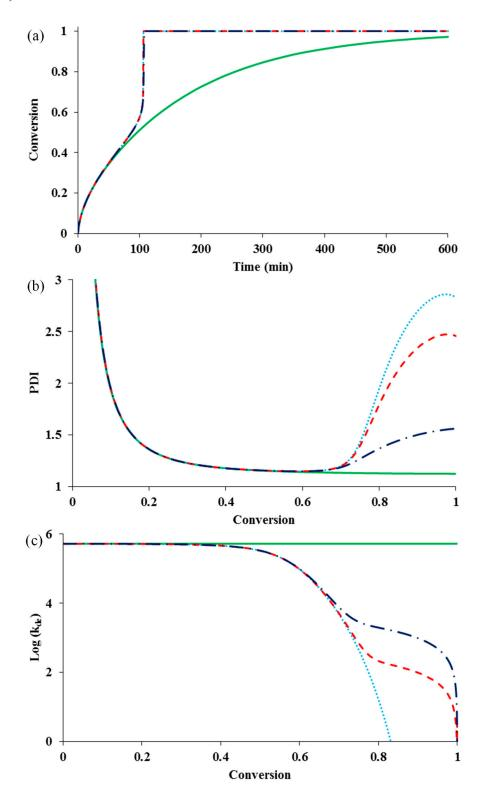


Figure 2. The influence of diffusion-controlled deactivation and residual deactivation on (a) conversion *versus* time; (b) PDI *versus* conversion; and (c) log (k_{de}) *versus* conversion for an ATRP system having diffusion-controlled termination ($k_{t,D}^0 = 10^{14}$) and residual termination ($z_{tde} = 100 \& z_{tp} = 10$). No diffusion-controlled deactivation (—), diffusion-controlled deactivation ($k_{de,D}^0 = 10^{10}$) but no residual deactivation (—), diffusion-controlled deactivation ($k_{de,D}^0 = 10^{10}$) with residual deactivation by monomer propagation ($z_{de} = 0.1$) (——) & ($z_{de} = 1$) (—·—).

It can be seen that the diffusion-controlled deactivation causes a severe auto-acceleration in the polymerization rate ("gel effect"). This is because the radical concentration increases dramatically in the absence of adequate deactivation. The residual deactivation by propagation does not help to compensate the situation. There is no significant difference in the rate profiles with and without the residual deactivation. When the deactivation becomes diffusion controlled, the radical freely propagates with monomer and the chain quickly grows to a high molecular weight, without regulation of the equilibrium of activation and deactivation. This results in the loss of control over polymer molecular weight and leads to the dramatic increase in PDI, as shown in Figure 2b. It is also clear from the simulation result that the residual deactivation compensates the loss of control to certain extents. Introducing the residual deactivation decreases the PDI at high conversions. Figure 2c shows the k_{de} profile during polymerization. The residual deactivation becomes dominant at very high conversions.

After termination and deactivation of radicals, dormant chain activation and monomer propagation can become diffusion controlled as well. Figure 3 shows the influence of diffusion-controlled activation and propagation on the rate and control of polymerization for the ATRP system having diffusion-controlled termination ($k_{t,D}^0 = 10^{14}$) and deactivation ($k_{de,D}^0 = 10^{10}$), as well as residual termination ($z_{tde} = 100 \& z_{tp} = 10$) and deactivation ($z_{de} = 1$). It can be clearly seen from Figure 3a that both diffusion-controlled activation and diffusion-controlled propagation can lead to dead-end polymerization with limited conversion. Depending on their rate coefficients, as well as the relative sizes of monomer and catalyst complex, either activation or propagation can onset diffusion control first and dominate the influence on the high-conversion kinetic behavior. When activation onsets first, it reduces the radical concentration and slows down the polymerization rate. After that, diffusion-controlled propagation cannot make any difference. The opposite is also true, when propagation onsets diffusion control first, the diffusion controlled activation has no further influence. In contrast to the conventional free radical polymerization, in which diffusion-controlled propagation is responsible for the occurrence of "glass effect", both diffusion-controlled activation and diffusion-controlled propagation can stop the polymerization in ATRP. Furthermore, both diffusion-controlled activation and diffusion-controlled propagation cannot significantly affect the control of molecular weight at high conversions, as evident in Figure 3b.

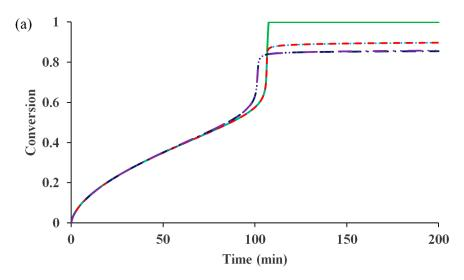


Figure 3. Cont.

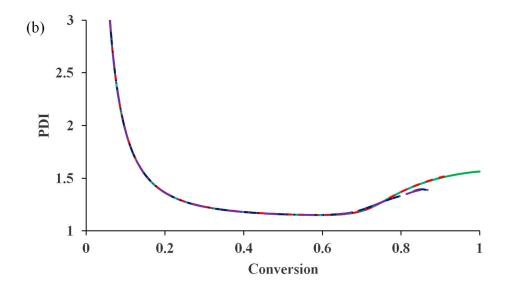


Figure 3. The influence of diffusion-controlled activation and propagation on (a) conversion *versus* time and (b) PDI *versus* conversion for an ATRP system having diffusion-controlled termination ($k_{t,D}^0 = 10^{14}$) and deactivation ($k_{de,D}^0 = 10^{10}$), as well as residual termination ($z_{tde} = 100 \& z_{tp} = 10$) and deactivation ($z_{de} = 1$). No diffusion-controlled activation and propagation (—), diffusion-controlled activation ($k_{ac,D}^0 = 10^{10}$) (—), diffusion-controlled activation and propagation ($k_{ac,D}^0 = 10^{10} \& k_{p,D}^0 = 10^{16}$) (—), diffusion-controlled propagation ($k_{p,D}^0 = 10^{10}$) (—) and diffusion-controlled propagation and activation ($k_{p,D}^0 = 10^{10} \& k_{ac,D}^0 = 10^{10}$) (—).

Figure 4 shows the change of various rate coefficients with monomer conversion during the polymerization. The radical termination onsets diffusion control first, at a low monomer conversion. This is because the reaction involves two chains, which easily experience diffusion limitations. It is also because termination has the highest rate coefficient among all the reactions involved in ATRP and the diffusion of reacting species easily becomes a rate-determining step. Diffusion control of radical chains decreases k_t until the "hopping" mechanism through activation/deactivation cycles dominates the radical termination. With further progress of monomer conversion, small catalytic deactivator molecules start to experience diffusion limitations and the deactivation onsets diffusion control. The "hopping" mechanism becomes negligible. At this stage the residual termination is dominated by migration by propagation. This residual termination is at a much lower order of magnitude k_t and it continues until the propagation onsets diffusion control, which often occurs when the system approaches its glass state. It is evident from Figure 4 that there exist three steps of reduction in k_t : at a low conversion corresponding to the translational diffusion control of radical chains, at a middle conversion due to the residual termination by "hopping" mechanism, and at a high conversion because of diffusion-controlled propagation.

During the polymerization, the radical termination, radical deactivation and monomer propagation become diffusion-controlled one after another. Similar to termination, diffusion-controlled deactivation decreases k_{de} at a middle conversion. After that, it remains almost constant up to a high conversion because of residual deactivation by propagation. At the high conversion when the system approaches its glass state and the propagation becomes diffusion-controlled, k_{de} decreases considerably, in response to k_{p} . The catalytic species for activation and deactivation have similar molecular sizes and thus

diffusivities. Because of its much higher rate coefficient, deactivation onsets diffusion control earlier than activation. Activation becomes diffusion-controlled at a very high conversion, similar to propagation.

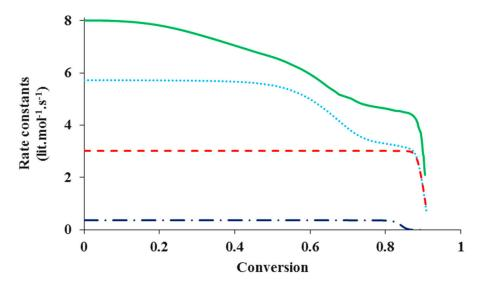


Figure 4. The rate coefficients in logarithmic scale of termination ($k_{t,D}^0 = 10^{14}$, $z_{tde} = 100$ & $z_{tp} = 10$) (----), deactivation ($k_{de,D}^0 = 10^{10}$ & $z_{de} = 1$) (----), as well as activation ($k_{ac,D}^0 = 10^{10}$) (----), as a function of monomer conversion.

It should be pointed out that the residual deactivation has an important role in keeping the control of polymer molecular weight at high conversions. Without it, the polymerization would be totally out of control. Figure 5 shows that although its influence on the polymerization rate is negligible, the residual deactivation reduces PDI value at the high conversion considerably. With $z_{de} = 10$, the PDI is below 1.2, despite the occurrence of a "gel effect".

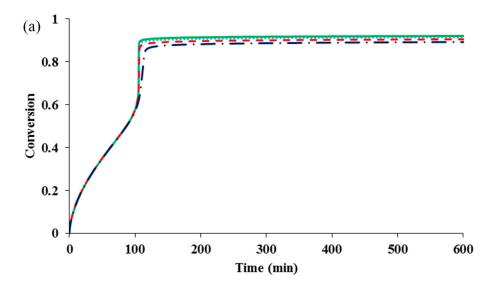


Figure 5. Cont.

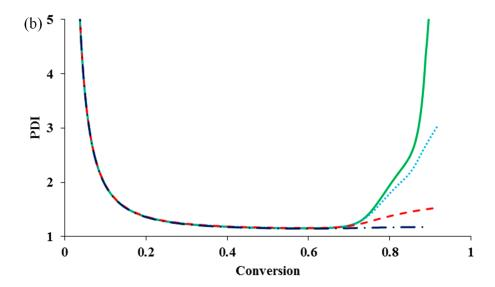


Figure 5. The influence of residual deactivation ($z_{de} = 0$) (——), ($z_{de} = 0.1$) (……), ($z_{de} = 1$) (——) and ($z_{de} = 10$) (——) on (**a**) conversion *versus* time and (**b**) PDI *versus* conversion for a system having diffusion-controlled termination ($k_{t,D}^0 = 10^{14}$), deactivation ($k_{de,D}^0 = 10^{10}$), activation ($k_{ac,D}^0 = 10^{10}$), propagation ($k_{p,D}^0 = 10^{16}$) and residual termination ($z_{tde} = 100$ & $z_{tp} = 10$).

4. Conclusions

High-conversion bulk controlled radical polymerization such as ATRP represents a great challenge. Various reactions, including radical termination, radical deactivation and activation, monomer propagation, can become diffusion controlled at high conversions. Diffusion-controlled reactions significantly influence the rate of polymerization and the control of polymer molecular weight. Using the modeling and simulation approach, these influences are systematically investigated in this work.

Radical termination onsets diffusion control first, at a relatively low conversion. It is because termination involves two chains, which easily experience diffusion limitations. It is also because termination has the highest rate coefficient among all the reactions, which makes diffusion easily become the rate-determining step. Diffusion-controlled termination increases radical concentration and thus polymerization rate slightly. Unlike conventional radical polymerization where diffusion-controlled termination causes "gel effect", the radical concentration in ATRP is mainly regulated by the equilibrium of activation and deactivation. At high conversions, translational diffusion of chains may be totally limited but the radical centers can still move around by the "hopping" mechanism via the activation/deactivation cycles, and by propagation. However, influence of the residual termination on polymerization rate and molecular weight control is negligible.

After termination, deactivation becomes diffusion controlled. Although both deactivation and activation reactions involve large chain and small catalyst species, the deactivation rate coefficient is several orders of magnitude higher than that of activation and thus it onsets diffusion control earlier. Diffusion-controlled deactivation dramatically increases the radical concentration, causing a severe auto-acceleration in rate ("gel effect"). It is also responsible for the loss of polymer molecular weight control. However, as along as monomer molecules can still move around, the migration of radical centers through propagation can also facilitate the deactivation to some extent. This residual deactivation helps

to lower PDI and improves the control at high conversions. Diffusion-controlled activation and propagation happen at very high conversions when the system approaches to its glassy state. Depending on the relative sizes and diffusivities of monomer and catalytic species, either one can onset diffusion control earlier than the other to stop polymerization, leading to a "dead-end polymerization".

Acknowledgments

We thank the Natural Science and Engineering Research Council of Canada (NSERC) and the Canada Foundation of Innovation for supporting this research and our research facilities. Ali Mohammad Rabea also acknowledges the Ontario Trillium Scholarship (OTS) that supports his study at McMaster University.

Author Contributions

Ali Mohammad Rabea wrote the first draft after discussing about the results with Shiping Zhu. Shiping Zhu revised the manuscript.

Conflicts of Interest

The authors declare no conflict of interest.

References

- 1. Georges, M.K.; Veregin, R.P.N.; Kazmaier, P.M.; Hamer, G.K. Narrow molecular weight resins by a free-radical polymerization process. *Macromolecules* **1993**, *26*, 2987–2988.
- 2. Wang, J.; Matyjaszewski, K. Controlled "living" radical polymerization. Atom transfer radical polymerization in the presence of transition-metal complexes. *J. Am. Chem. Soc.* **1995**, *117*, 5614–5615.
- 3. Kato, M.; Kamigaito, M.; Sawamoto, M.; Higashimuras, T. Polymerization of methyl methacrylate with the carbon tetrachloridel dichlorotris-(triphenylphosphine)ruthedum^(II)/methylaluminum bis(2,6-ditert-butylphenoxide) initiating system: Possibility of living radical polymerization. *Macromolecules* **1995**, *28*, 1721–1723.
- 4. Chiefari, J.; Chong, Y.K.B.; Ercole, F.; Krstina, J.; Jeffery, J.; Le, T.P.T.; Mayadunne, R.T.A.; Meijs, G.F.; Moad, C.L.; Moad, G.; *et al.* Living free-radical polymerization by reversible addition-fragmentation chain transfer: The RAFT process. *Macromolecules* **1998**, *31*, 5559–5562.
- 5. Matyjaszewski, K. Controlled radical polymerization: State-of-the-art in 2011. *Controlled Radical Polymerization: Mechanisms and Techniques*; American Chemical Society: Washingtom, DC, USA, 2012; pp. 1–13.
- 6. Tang, W.; Matyjaszewski, K. Effect of ligand structure on activation rate constants in ATRP. *Macromolecules* **2006**, *39*, 4953–4959.
- 7. Tang, W.; Matyjaszewski, K. Effects of initiator structure on activation rate constants in ATRP. *Macromolecules* **2007**, *40*, 1858–1863.
- 8. Kwak, Y.; Matyjaszewski, K. Effect of initiator and ligand structures on ATRP of styrene and methyl methacrylate initiated by alkyl dithiocarbamate. *Macromolecules* **2008**, *41*, 6627–6635.

9. Faucher, S.; Okrutny, P.; Zhu, S. Catalyst solubility and experimental determination of equilibrium constants for heterogeneous atom transfer radical polymerization. *Ind. Eng. Chem. Res.* **2007**, *46*, 2726–2734.

- 10. Fu, Y.; Mirzaei, A.; Cunningham, M.F.; Hutchinson, R.A. Atom-transfer radical batch and semibatch polymerization of styrene. *Macromol. React. Eng.* **2007**, *1*, 425–439.
- 11. Shen, Y.; Zhu, S.; Zeng, F.; Pelton, R. Supported atom transfer radical polymerization of methyl methacrylate mediated by CuBr-tetraethyldiethylenetriamine grafted onto silica gel. *J. Polym. Sci.* **2001**, *39*, 1051–1059.
- 12. Shen, Y.; Zhu, S.; Pelton, R. Effect of ligand spacer on silica gel supported atom transfer radical polymerization of methyl methacrylate. *Macromolecules* **2001**, *34*, 5812–5818.
- 13. Mohammad Rabea, A.; Zhu, S. Controlled radical polymerization at high conversion: Bulk ICAR ATRP of methyl methacrylate. *Ind. Eng. Chem. Res.* **2014**, *53*, 3472–3477.
- 14. Mohammad Rabea, A.; Zhu, S. Achieving high-conversion bulk ATRP with good livingness and well controlled by design and optimization of polymerization temperature profile. *Macromol. React. Eng.* **2014**, *8*, 771–776.
- 15. Zhu, S. Modeling of molecular weight development in atom transfer radical polymerization. *Macromol. Theory Simul.* **1999**, *8*, 29–37.
- 16. Delgadillo-Velazquez, O.; Vivaldo-Lima, E.; Quintero-Ortega, I.A.; Zhu, S. Effects of diffusion-controlled reactions on atom-transfer radical polymerization. *AIChE J.* **2002**, *48*, 2597–2608.
- 17. Tang, W.; Matyjaszewski, K. Kinetic modeling of normal ATRP, normal ATRP with [Cu^{II}]₀, reverse ATRP and SR&NI ATRP. *Macromol. Theory Simul.* **2008**, *17*, 359–375.
- 18. D'hooge, D.R.; Reyniers, M.F.; Marin, G.B. Methodology for kinetic modeling of atom transfer radical polymerization. *Macromol. React. Eng.* **2009**, *3*, 185–209.
- 19. D'hooge, D.R.; Konkolewicz, D.; Reyniers, M.F.; Marin, G.B.; Matyjaszewski, K. Kinetic modeling of ICAR ATRP. *Macromol. Theory Simul.* **2012**, *21*, 52–69.
- 20. Van Steenberge, P.H.M.; D'hooge, D.R.; Wang, Y.; Zhong, M.; Reyniers, M.F.; Konkolewicz, D.; Matyjaszewski, K.; Marin, G.B. Linear gradient quality of ATRP copolymers. *Macromolecules* **2012**, *45*, 8519–8531.
- 21. Matyjaszewski, K.; Jakubowski, W.; Min, K.; Tang, W.; Huang, J.; Braunecker, W.A.; Tsarevsky, N.V. Diminishing catalyst concentration in atom transfer radical polymerization with reducing agents. *Proc. Natl. Acad. Sci.* **2006**, *103*, 15309–15314.
- 22. Payne, K.A.; D'hooge, D.R.; van Steenberge, P.H.M.; Reyniers, M.R.; Cunningham, M.F.; Hutchinson, R.A.; Marin, G.B. ARGET ATRP of butyl methacrylate: Utilizing kinetic modeling to understand experimental trends. *Macromolecules* **2013**, *46*, 3828–3840.
- 23. Wang, A.R.; Zhu, S. ESR study on diffusion-controlled atom transfer radical polymerization of methyl methacrylate and ethylene glycol dimethacrylate. *Macromolecules* **2002**, *35*, 9926–9933.
- 24. Russell, G.T.; Napper, D.H.; Gilbert, R.G. Termination in free-radical polymerizing systems at high conversion. *Macromolecules* **1988**, *21*, 2133–2140.
- 25. Gao, X.; Feng, W.; Zhu, S.; Sheardown, H.; Brash, J.L. Kinetic modeling of surface-initiated atom transfer radical polymerization. *Macromol. React. Eng.* **2010**, *4*, 235–250.
- 26. Zhou, D.; Gao, X.; Wang, W.; Zhu, S. Termination of surface radicals and kinetic modeling of ATRP grafting from flat surfaces by addition of deactivator. *Macromolecules* **2012**, *45*, 1198–1207.

27. Derboven, P.; D'hooge, D.R.; Reyniers, M.F.; Marin, G.B.; Barner-Kowollik, C. The long and the short of radical polymerization. *Macromolecules* **2015**, *48*, 492–501.

- 28. D'hooge, D.R.; Reyniers, M.F.; Marin, G.B. The crucial role of diffusional limitations in controlled radical polymerization. *Macromol. React. Eng.* **2013**, *7*, 362–379.
- 29. Wang, A.R.; Zhu, S. Effects of diffusion-controlled radical reactions on RAFT polymerization. *Macromol. Theory Simul.* **2003**, *12*, 196–208.
- 30. Bueche, F. Physical Properties of Polymers; Interscience: New York, NY, USA, 1962; Volume 16.
- 31. Taylor, D.R.; van Berkel, K.Y.; Alghamdi, M.M.; Russell, G.T. Termination rate coefficients for radical homopolymerization of methyl methacrylate and styrene at low conversion. *Macromol. Chem. Phys.* **2010**, *211*, 563–579.
- © 2015 by the authors; licensee MDPI, Basel, Switzerland. This article is an open access article distributed under the terms and conditions of the Creative Commons Attribution license (http://creativecommons.org/licenses/by/4.0/).