



Correction

Correction: Zhu et al. Mineralized Collagen/Polylactic Acid Composite Scaffolds for Load-Bearing Bone Regeneration in a Developmental Model. *Polymers* 2023, 15, 4194

Wenbo Zhu ^{1,2,3,†}, Wenjing Li ^{1,2,3,†}, Mengxuan Yao ^{1,2,3,†}, Yan Wang ^{1,2,3}, Wei Zhang ⁴, Chao Li ^{1,2,3}, Xiumei Wang ⁵, Wei Chen ^{1,2,3,*} and Hongzhi Lv ^{1,2,3,*}

- Department of Orthopaedic Surgery, Hebei Medical University Third Hospital, No. 139 Ziqiang Road, Shijiazhuang 050051, China; spinezwb1917@163.com (W.Z.); m17865583127@163.com (W.L.); mengxuanyao@126.com (M.Y.); 18810310994@163.com (Y.W.); lichao1997@hotmail.com (C.L.)
- Key Laboratory of Biomechanics of Hebei Province, Orthopaedic Research Institution of Hebei Province, No. 139 Ziqiang Road, Shijiazhuang 050051, China
- National Health Commission Key Laboratory of Intelligent Orthopaedic Equipment, Hebei Medical University Third Hospital, No. 139 Ziqiang Road, Shijiazhuang 050051, China
- Department of Pathology, Hebei Medical University, No. 361 Zhongshan Road, Shijiazhuang 050017, China; zwbl201309@126.com
- State Key Laboratory of New Ceramics and Fine Processing, School of Materials Science and Engineering, Tsinghua University, No. 30 Shuangqing Road, Beijing 100084, China; wxm@mail.tsinghua.edu.cn
- * Correspondence: surgeonchenwei@126.com (W.C.); 18533112567@163.com (H.L.); Tel.: +86-311-8860-3682 (W.C.); +86-311-8860-3819 (H.L.)
- [†] These authors contributed equally to this work.

In the original publication [1], there was a mistake in Figure 6 as published. When we conducted this animal study, three sheep were operated on. When we prepared Figure 6, figure A was wrongly mixed up with figures B and C, which were from different sheep. The correct Figure 6 is listed below, with figure A, B, and C from the same sheep. The corrected Figure 6 appears below. The authors apologize for any inconvenience caused and state that the scientific conclusions are unaffected. This correction was approved by the Academic Editor. The original publication has also been updated.





Citation: Zhu, W.; Li, W.; Yao, M.; Wang, Y.; Zhang, W.; Li, C.; Wang, X.; Chen, W.; Lv, H. Correction: Zhu et al. Mineralized Collagen/Polylactic Acid Composite Scaffolds for Load-Bearing Bone Regeneration in a Developmental Model. *Polymers* 2023, 15, 4194. *Polymers* 2024, 16, 279. https://doi.org/10.3390/polym16020279

Received: 4 January 2024 Accepted: 5 January 2024 Published: 19 January 2024



Copyright: © 2024 by the authors. Licensee MDPI, Basel, Switzerland. This article is an open access article distributed under the terms and conditions of the Creative Commons Attribution (CC BY) license (https://creativecommons.org/licenses/by/4.0/).





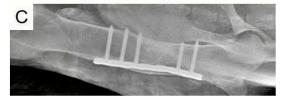


Figure 6. X-ray images of the femur defect at 1 (**A**), 3 (**B**), and 6 (**C**) months after the MC/PLA scaffold implantation in 3-month-old sheep.

Polymers **2024**, 16, 279

Reference

1. Zhu, W.; Li, W.; Yao, M.; Wang, Y.; Zhang, W.; Li, C.; Wang, X.; Chen, W.; Lv, H. Mineralized Collagen/Polylactic Acid Composite Scaffolds for Load-Bearing Bone Regeneration in a Developmental Model. *Polymers* **2023**, *15*, 4194. [CrossRef] [PubMed]

Disclaimer/Publisher's Note: The statements, opinions and data contained in all publications are solely those of the individual author(s) and contributor(s) and not of MDPI and/or the editor(s). MDPI and/or the editor(s) disclaim responsibility for any injury to people or property resulting from any ideas, methods, instructions or products referred to in the content.