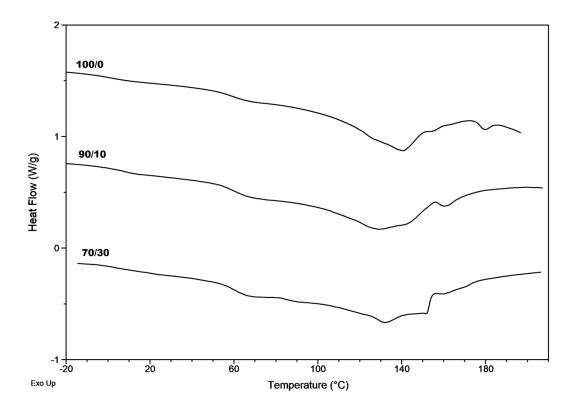
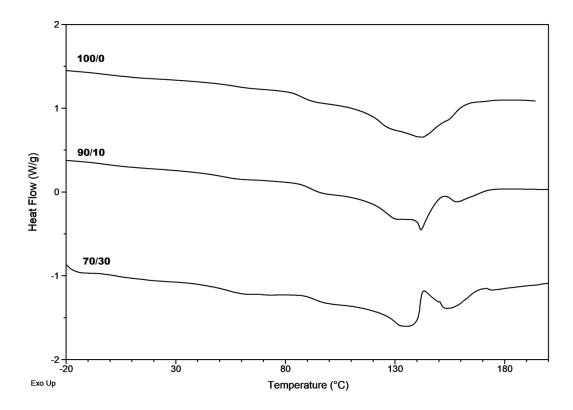
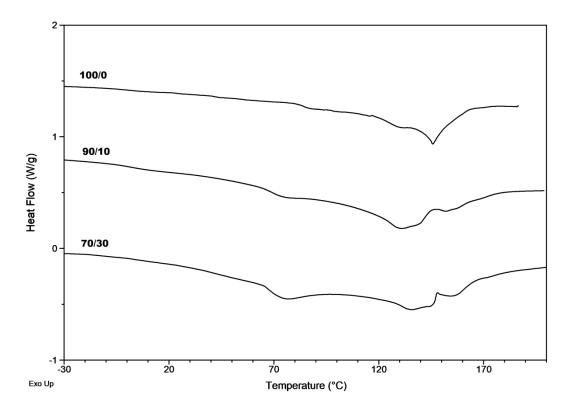
DSC plot of P(3HB-co-4HB)/cork composites (100/0), (90/10), (70/30) before degradation.



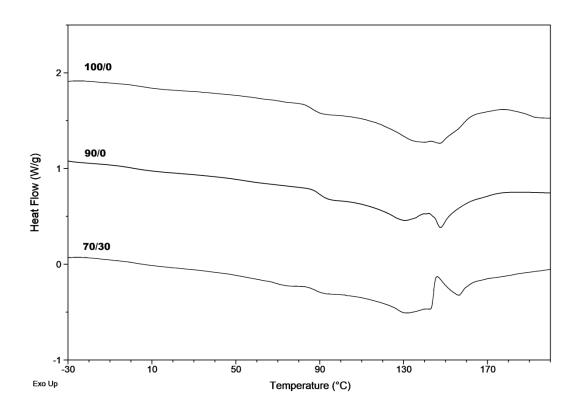
DSC plot of P(3HB-co-4HB)/cork composites (100/0), (90/10), (70/30) after 21 days of degradation in the water.



DSC plot of P(3HB-co-4HB)/cork composites (100/0), (90/10), (70/30) after 21 days of degradation in the container.



DSC plot of P(3HB-co-4HB)/cork composites (100/0), (90/10), (70/30) after 21 days of degradation in the BIODEGMA.



DSC plot of P(3HB-co-4HB)/cork composites (100/0), (90/10), (70/30) after 21 days of degradation in the respirometer.

