## Supplementary Materials: STAT5 is Expressed in CD34<sup>+</sup>/CD38<sup>-</sup> Stem Cells and Serves as a Potential Molecular Target in Ph-Negative Myeloproliferative Neoplasms

Emir Hadzijusufovic, Alexandra Keller, Daniela Berger, Georg Greiner, Bettina Wingelhofer, Nadine Witzeneder, Daniel Ivanov, Emmanuel Pecnard, Harini Nivarthi, Florian K. M. Schur, Yüksel Filik, Christoph Kornauth, Heidi A. Neubauer, Leonhard Müllauer, Gary Tin, Jisung Park, Elvin D. de Araujo, Patrick T. Gunning, Gregor Hoermann, Fabrice Gouilleux, Robert Kralovics, Richard Moriggl and Peter Valent

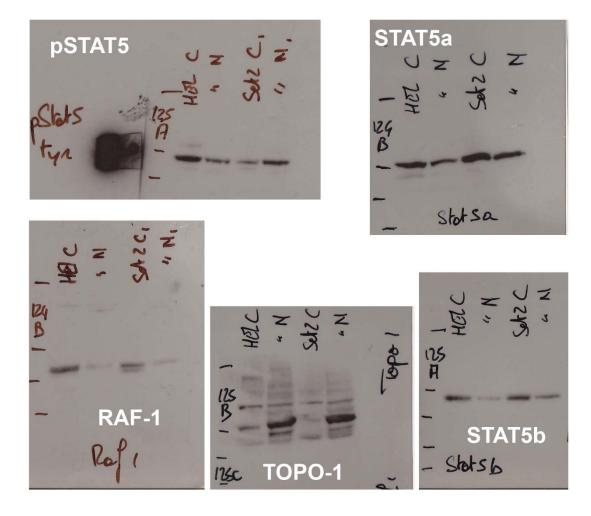
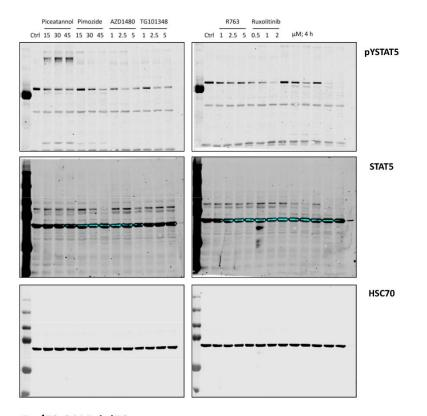


Figure S1. Uncropped Blots of Figure 3C.

## Ba/F3 JAK2 V617F



## Ba/F3 CALRdel52

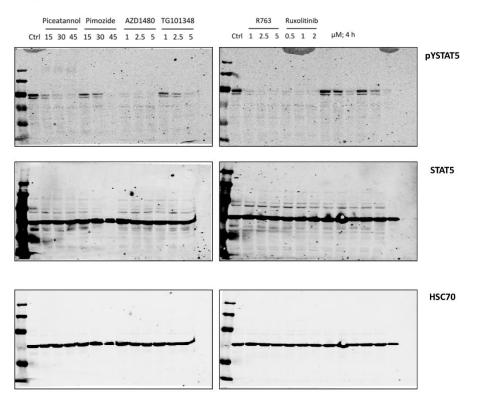


Figure S2. Uncropped Blots of Figure 4.

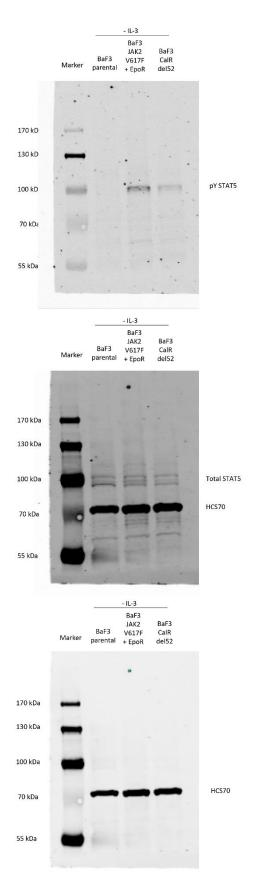
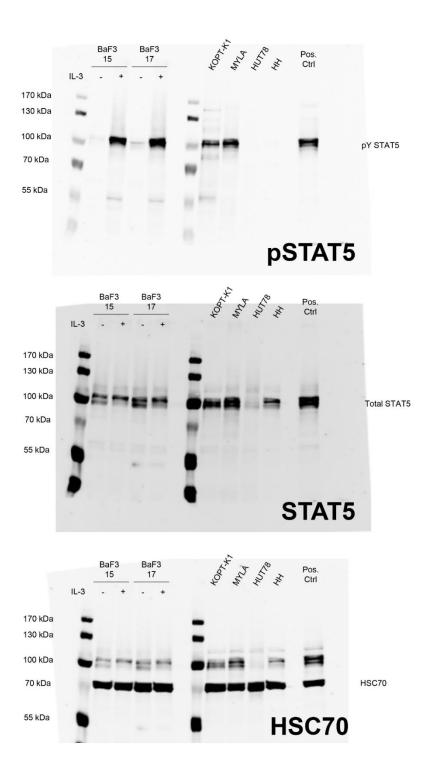
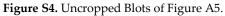


Figure S3. Uncropped Blots of Figure A3.







© 2020 by the authors. Licensee MDPI, Basel, Switzerland. This article is an open access article distributed under the terms and conditions of the Creative Commons Attribution (CC BY) license (http://creativecommons.org/licenses/by/4.0/).