

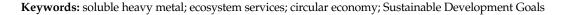


# Article Environmental Risk from Organic Residues

Teresa Rodríguez-Espinosa<sup>1,\*</sup>, Jose Navarro-Pedreño<sup>1,\*</sup>, Ignacio Gómez Lucas<sup>1</sup>, María Belén Almendro Candel<sup>1</sup>, Ana Pérez Gimeno<sup>1</sup>, Manuel Jordán Vidal<sup>1</sup>, Iliana Papamichael<sup>2</sup> and Antonis A. Zorpas<sup>2</sup>

- <sup>1</sup> Department of Agrochemistry and Environment, University Miguel Hernández of Elche, Avd. de la Universidad s/n, 03202 Elche, Alicante, Spain
- <sup>2</sup> Laboratory of Chemical Engineering and Engineering Sustainability, Faculty of Pure and Applied Sciences, Open University of Cyprus, Giannou Kranidioti 33, Latsia, 2220 Nicosia, Cyprus
- \* Correspondence: maria.rodriguez@umh.es (T.R.-E.); jonavar@umh.es (J.N.-P.)

**Abstract:** Soil nutrient imbalance is a global threat to food security and ecosystem sustainability but adding organic residues or constructing anthropogenic soils and technosols can optimize it. However, FAO considers organic residues not "risk-free", mainly due to their heavy metal content. Despite the fact that applying pruning residues to soil is a worldwide fertilization practice, its potential heavy metal risk has been poorly studied. This work characterizes Cu, Zn, Cd, Cr, Ni and Pb elemental composition concentration and their solubility content in almond tree pruning, commercial peat substrate, hay straw, olive tree pruning, pomegranate peel, pine needle, date palm leaf pruning, sewage sludge compost and vine pruning. Furthermore, we compare the legal frameworks governing heavy metal content in agricultural substrates to heavy metal concentration in each residue. Results show that commercial peat substrate is the only one among those studied that surpasses the threshold value for Cr in agricultural substrates. All pruning residues met the heavy metal threshold value; hence, their application to soil involves minimal soil toxicity. Moreover, the solubility index of heavy metals and the maximum quantity of each residue are crucial to discerning a heavy metal-free organic fertilization plan.



# 1. Introduction

Consequences for crops, human health and ecosystems due to improper use of inorganic fertilizers have been widely debated. However, an efficient supply of nutrients to the soil is increasingly necessary since soil nutrient imbalance is a global threat to food security and ecosystem sustainability [1]. To optimize soil nutrient cycles and solve functional problems, the Food and Agriculture Organization (FAO) of the United Nations (UN) [2] and other authors [3-5] propose adding organic residues or constructing technosols [6-8], in line with sustainable agriculture, circular economy strategy and Sustainable Development Goals (SDGs) [9–11]. At the same time, the European Green Deal (EGD) aims towards carbon neutrality until 2050, with midterm goals of at least 55% decrease in greenhouse gas emissions by 2030. EGD enables European countries and, by extension, citizens to benefit from sustainable practices toward green transition [12]. In this regard, the European Commission proposed innovative objectives linked directly and indirectly with EGD (i.e., European climate Law, Farm to Fork strategy) in order to establish cut-edging research and innovation in order to preserve the natural environment and ensure, among others, sustainable soil management [13,14]. In addition, applying organic residues synchronized with crop nutritional requirements can be key to its yield due to the rapid supply of soluble nutrients [15–18].

FAO defines organic fertilizer as "one derived from living organisms, such as manure, green manure, compost and crop residues, and municipal wastes" [19]. Although organic fertilizers' benefits are unquestionable (improve physical properties, microbial activity,



Citation: Rodríguez-Espinosa, T.; Navarro-Pedreño, J.; Gómez Lucas, I.; Almendro Candel, M.B.; Pérez Gimeno, A.; Jordán Vidal, M.; Papamichael, I.; Zorpas, A.A. Environmental Risk from Organic Residues. *Sustainability* **2023**, *15*, 192. https://doi.org/10.3390/su15010192

Academic Editor: Pablo Peri

Received: 18 November 2022 Revised: 13 December 2022 Accepted: 20 December 2022 Published: 22 December 2022



**Copyright:** © 2022 by the authors. Licensee MDPI, Basel, Switzerland. This article is an open access article distributed under the terms and conditions of the Creative Commons Attribution (CC BY) license (https:// creativecommons.org/licenses/by/ 4.0/). nutrient supply, biodiversity and ecosystem services provision and CO<sub>2</sub> storage, among others) [5,9,17,18,20–22], according to FAO [23], they are not "risk-free" either, and is mainly associated with the material that it is made of, such as excreted matter or industrial process waste. Consequently, aspects to keep in mind are heavy metal concentration, polluting substances (microplastics, chemical substances, pharmaceutical products and other emerging contaminants), salt concentration and the presence of pathogenic microorganisms [24–26]. Although a priori crop residues are the ones with the lowest risk of toxicity or pathogenicity, this work focuses on dangers that are not so obviously related to crop residues' nutrient content and transfer. Both the lack and excess of nutrients in soils pose problems for public health (i.e., malnutrition, human diseases), for the development of crops (i.e., food insecurity) and for ecosystem sustainability [23,27,28].

Plants need nutrients for their development. Depending on the amount of nutrients required by plants, they are categorized as macronutrients (N, P, K, Ca, Mg and S) or micronutrients (Fe, Mn, B, Mo, Cu, Zn and Cl) and are considered essential in completing the stages of the plant life cycle. Na, Si, Co and V are essential for some plants. In addition, plants uptake from the soil solution; other elements are not essential (Cd, Cr, Ni, Pb, Hg, As, Li, Rb, Al, Se, etc.) if they are in available forms [23,29]. However, when concentrations of these elements in the soil are unbalanced due to excess or deficiency, they can lead to plant toxicity or malnutrition, respectively. Deficiency-yield-toxicity margins of the elements depend mainly on the type of element, plant species, soil physical–chemical properties and climatic conditions [28,30]. In general, plants have better tolerance for macronutrient excess than micronutrients, where the limits between yield and loss are closer [29].

Among micronutrients, although Cu and Zn are heavy metals (HMs), both are essential micronutrients for human and animal nourishment. Moreover, other HMs, such as Cd, Cr and Pb, are essential too [30] but only at very low concentrations to avoid ecosystem contamination and food chain accumulation [28], as Cd and Pb are the most toxic elements to the human body [27]. Knowing the HM concentration that plants uptake from soil solution and store in edible parts is vital for human health, as well as knowing the HM concentration in non-edible tissues that can be applied to soil, as when HM concentration is high, a loop of contamination can be initiated. Moreover, HMs affect soil microorganisms, which hinders organic waste decomposition [28].

HM presence in agricultural soil, due to anthropogenic causes, may be related to inorganic fertilizers or waste application [30]. In the European Union, even though the amount of agricultural land affected is not very high, it is estimated that 137,000 km<sup>2</sup> (6.24%) of agricultural land has an HM concentration above the guideline values [31]. Following the FAO's recommendation [2,23], we provide an analysis of some nutrients and HM legal threshold concentrations, depending on the crop residue applied to the soil. Currently, we do not have a legal framework on a European level for the formulation and use of anthropogenic man-made soils and technosols that sets technical and safety criteria for crops, the environment and human health [32].

Characterization and monitoring of residue mixtures are important, as well as the soil to which they are applied, since there may be an enhancement or a reduction in adverse effects, as in the case of metal mobilization and leaching [8]. Therefore, this work analyzes Cu, Zn, Cd, Cr, Ni and Pb elemental composition concentration in organic residues and their solubility content that may pose a risk after soil application, as HM can cause great concern [33]. In addition, the legal framework related to HM content in agricultural substrates is compared to the heavy metal concentration in each residue. Furthermore, this research calculates from what number of applications organic residues can entail a potential HM risk.

# 2. Materials and Methods

# 2.1. Selected Residues

Based on its availability (proximity to consider circular economy and zero waste strategy) and potentiality to be part of technosols (considering man-made and transformed soils), the following organic residues were selected:

- Almond tree pruning (AP).
- Commercial brown peat (CP).
- Hay straw (HS).
- Olive tree (*Olea europaea* L.) pruning (OP).
- Pomegranate (*Punica granatum* L.) peel (PG).
- Pine (*Pinus halepensis*) needle fall (PN).
- Date palm (*Phoenix dactylifera* L.) leaf pruning (PP).
- Sewage sludge compost (SC).
- Vine (*Vitis vinifera*) pruning (VP).

Pruning and harvesting residues (AP, HS, OP, PG, PN, PP and VP) were collected from agricultural areas close to Elche (Alicante, Spain). SC was processed and obtained from Aspe Wastewater Treatment Plant (Alicante, Spain). PP was subjected to an initial shredding after pruning and PN was collected directly from the ground surface in a nearby *Pinus halepensis* forest area.

#### 2.2. Residue Characterization and Methods

All residues were subjected to conditioning processes consisting of air drying at room temperature inside a greenhouse (reaching temperatures over 40  $^{\circ}$ C), shredded and sieved (2 mm).

HM elemental composition (Cu, Zn, Cd, Cr, Ni and Pb) was determined by atomic absorption spectrometer (AAS) (Thermo Scientific, iCE 3000 Series AA Spectrometer, Waltham, MA, USA) after acid digestion (69% nitric acid +  $H_2O_2$ ) of samples (0.2 g) in a microwave [34]. AAS is calibrated before use by testing the absorbance with solutions of quantitative certificated standards. AAS detection limits are Cu, 0.04; Zn, 0.01; Cd, 0.005; Cr, 0.02; Ni, 0.01 and Pb, 0.02 mg L<sup>-1</sup>. Cr is evaluated as total Cr content.

HM aqueous extraction (1:10 w/v) of each residue was obtained by using 100 mL deionized water added to 10 g of residue and shaking for 2 h. After filtering, HM soluble content was measured by using AAS (Thermo Scientific, iCE 3000 Series AA Spectrometer).

Additionally, HM solubility index ( $I_{HM}$ ) was calculated as the percentage of HM extracted in aqueous solution with respect to elemental composition in each residue, both expressed in dry weight basis, according to Equation (1) [35]:

$$I_{HM} = (W_{HM}/C_{HM}) \times 100 \tag{1}$$

where

HM: heavy metal;

 $W_{HM}$ : water extractable heavy metal average content;

C<sub>HM</sub>: heavy metal average concentration in elemental composition.

# 2.3. Statistical Analysis

Descriptive statistics were used to calculate mean and standard deviation for each individual analysis of residues (five repetitions per each one). Analysis of variance (ANO-VA) and Tukey's multiple comparisons test were performed to compare the mean value of HM content by using SPSS Statistics (v.26).

## 3. Results and Discussion

#### 3.1. Elemental Composition

Table 1 provides the total content of Cu, Zn, Cd, Cr, Ni and Pb results in organic residue elemental composition (dry matter).

Destaure	Cu (mg l	Cu (mg kg $^{-1}$ )		$Zn$ (mg kg $^{-1}$ )		$\mathrm{Cd}~(\mathrm{mg}~\mathrm{kg}^{-1})$		$ m Cr~(mg~kg^{-1})$		Ni (mg kg $^{-1}$ )		Pb (mg kg $^{-1}$ )	
Residue	Ave.	Std.	Ave.	Std.	Ave.	Std.	Ave.	Std.	Ave.	Std.	Ave.	Std.	
AP	4.0 a	0.3	4.6 a	1.7	nd	-	nd	-	nd	-	nd	-	
СР	11.2	1.4	5.3 ab	0.7	0.629	0.005	2.8	0.4	nd	-	nd	-	
HS	3.6 a	0.1	31.3	3.7	nd	-	nd	-	nd	-	nd	-	
OP	4.9 a	0.3	12.4 c	0.6	nd	-	nd	-	nd	-	nd	-	
PG	5.3 a	0.2	110.8	2.0	nd	-	nd	-	nd	-	nd	-	
PN	7.0 a	0.8	11.4 bc	1.0	nd	-	nd	-	nd	-	nd	-	
PP	3.8 a	0.4	15.7 cd	0.9	nd	-	nd	-	nd	-	nd	-	
SC	79.7	14.6	249.5	8.4	0.686	0.108	26.4	0.7	6.2	0.5	10.8	1.9	
VP	8.2 a	1.3	19.4 d	1.5	nd	-	nd	-	nd	-	nd	-	
F <sup>1</sup>	100.4 ***		2474 ***										

**Table 1.** HM elemental composition, average content (Ave.) and standard deviation (Std.) of each residue.

<sup>1</sup> F values followed by \*\*\* indicate significant differences at p = 0.001. By columns, mean values with letters in common (a, b, c, d) are statistically equal to p = 0.05. nd: under detection limit.-: not calculated.

As expected, SC is the residue with the highest concentration of those studied HM (Table 1). The most striking result to emerge from our data (Table 1) is that Cd and Cr presence has been detected in CP, which is provided as a gardening substrate. Nevertheless, no organic pruning or harvesting residues studied (AP, HS, OP, PG, PN, PP and VP) achieve Cd, Cr, Ni or Pb concentrations above the equipment detection limit. Consequently, they can be used as an essential micronutrient source (Cu, Zn) if their legal threshold concentration is not exceeded and thus does not pose a threat to soil toxicity.

Cu concentration in SC (79.7 mg kg<sup>-1</sup>) is higher among the other residues (Table 1). CP includes 11.2 mg kg<sup>-1</sup> of Cu elemental composition, which is similar data to pruning residue although a bit higher, as Cu concentration in pruning residue is between 3.6 and 8.2 mg kg<sup>-1</sup>.

Regarding Zn elemental composition, SC achieves the highest concentration (Table 1). Curiously, PG has the second-highest Zn content compared with the other pruning residues. Woody or more lignified residues have a lower Zn concentration, between 4.6 and 31.3 mg kg<sup>-1</sup>. These findings suggest that all studied residues (except for AP) can provide more Zn than the commercial peat studied (CP). SC and CP have similar Cd concentrations (0.686 and 0.625 mg kg<sup>-1</sup>, respectively). However, there are high levels of Cr in SC (26.4 mg kg<sup>-1</sup>) than in CP (2.8 mg kg<sup>-1</sup>). SC is the only waste that provides Ni and Pb.

Although SC is at the top of the HM concentration in Table 1, data are much lower than those detected by consulted references. Milik et al. [36] and Alonso et al. [37] obtained Cd (1.16 mg kg<sup>-1</sup>), Ni (53.85 mg kg<sup>-1</sup>), Pb (23.92 mg kg<sup>-1</sup>), Cd (2.69 mg kg<sup>-1</sup>), Cr (53.9 mg kg<sup>-1</sup>), Ni (28.4 mg kg<sup>-1</sup>) and Pb (108 mg kg<sup>-1</sup>), respectively. However, the data obtained (Table 1) for Cr (26.4 mg kg<sup>-1</sup>) are higher than the one achieved by Milik et al., Cr (15.32 mg kg<sup>-1</sup>) [36]. It is worth mentioning that there are raised levels of HM in SC from several European countries, compared to Table 1 values [36]. For instance, SC values obtained for Cu vary from 1467.13 to 237.5 mg kg<sup>-1</sup>; Zn from 7026.66 to 620.5 mg kg<sup>-1</sup>; Cd from 36.81 to 1.5 mg kg<sup>-1</sup>; Cr from 210.35 to 38.4 mg kg<sup>-1</sup>; Ni from 214.29 to 19.3 mg kg<sup>-1</sup> and Pb from 221.5 to 48.2 mg kg<sup>-1</sup>. The presence of HM in wastewater fluctuates as it is closely linked to the amount and type of industrial activity developed in each city. Therefore, for this type of waste, where HM elemental composition is highly variable, characterization of each batch is needed.

The presence of HM in peat bogs has been studied before. Sypalov et al. [38] considered that HM concentration varies depending on the depth at which each peat sample was taken, while the concentration ranges from Cu, 0.98–3.92 mg kg<sup>-1</sup>; Zn, 3.89–23.8 mg kg<sup>-1</sup>; Cd,

35.3–125  $\mu$ g kg<sup>-1</sup>; Cr, 0.18–1.89 mg kg<sup>-1</sup>; Ni, 0.46–1.9 mg kg<sup>-1</sup> and Pb, 0.59–10.2 mg kg<sup>-1</sup>. Similar research reached even higher values of HM in peat, as 333, 8.8 and 245 mg kg<sup>-1</sup> for Zn, Cd and Pb, respectively [39], thus explaining the presence of HP in CP (Table 1).

References related to HM elemental composition content in pruning residue are scarce. Musa Ozcan et al. [40] analyzed the presence of HM in pomegranate peel. HM concentration in PN can vary on the strength of spice type: Cu, 0.705–1.48; Zn, 6.45–22.2; Cd, 0.021–0.091; Ni, 0.144–0.351 and Pb, 0.172–0.147 mg kg<sup>-1</sup> [41] and of needle age too: Cu, 3.7–11.2; Zn, 18.6–59.2; Cd, 0.1–2.5 and Ni, 3.5–17.1 mg kg<sup>-1</sup> [42]. Al-Busaidi et al. [43] obtained HM in PP elemental composition: Cu, 0.001; Zn, 6.5–12.92; Cd, 0.001; Ni, 9.93–10.19 and Pb, 0.001 mg L<sup>-1</sup>.

## 3.2. Soluble Elements and Solubility Index

HM water extractable content is shown in Table 2 (dry matter).

Residue	Cu (mg kg <sup>-1</sup> )		${ m Zn}~({ m mg}~{ m kg}^{-1})$		$Cd (mg kg^{-1})$		$Cr (mg kg^{-1})$		Ni (mg kg $^{-1}$ )		Pb (mg kg $^{-1}$ )	
Residue	Ave.σ	Std.	Ave.	Std.	Ave.	Std.	Ave.	Std.	Ave.	Std.	Ave.	Std.
AP	0.240 ab	0.020	4.2 ab	0.3	nd	-	nd	-	nd	-	nd	-
CP	0.091 a	0.009	4.3 ab	0.3	nd	-	nd	-	nd	-	nd	-
HS	1.024 de	0.267	7.8 d	1.9	nd	-	nd	-	nd	-	nd	-
OP	1.144 e	0.187	5.6 bc	0.6	nd	-	nd	-	nd	-	nd	-
PG	1.797	0.329	13.9	1.0	nd	-	nd	-	nd	-	nd	-
PN	0.437 b	0.046	4.7 ab	0.4	nd	-	nd	-	nd	-	nd	-
PP	0.819 cd	0.105	10.5	0.6	nd	-	nd	-	nd	-	nd	-
SC	0.522 bc	0.051	4.0 a	0.2	nd	-	nd	-	nd	-	0.38	0.25
VP	1.116 de	0.103	6.7 cd	0.5	nd	-	nd	-	nd	-	nd	-
F <sup>1</sup>	45.0 ***		89.6 ***									

Table 2. HM water extractable average content (Ave.) and standard deviation (Std.) of each residue.

<sup>1</sup> F values followed by \*\*\* indicate significant differences at p = 0.001. By columns, mean values with letters in common (a, b, c, d, e) are statistically equal to p = 0.05. nd: under the detection limit. -: not calculated.

Curiously, in SC and CP, the Cd, Cr Ni and Pb water extractable content are below equipment detection limits, compared to elemental composition values (Table 1), except for Pb in SC (0.38 mg kg<sup>-1</sup>). These findings suggest that, in general, Cu and Zn are the most soluble elements among the studied metals. Scaling soluble Cu results from highest concentration to lowest, the order revealed is PG > OP > VP > HS > PP > SC > PN > AP > CP. In such a way, all studied residues provide more Cu in a short time than CP, and PG can release the most quantity (1.797 mg kg<sup>-1</sup>). Related to Zn water extractable content (Table 2), the list of studied residues scaled from the highest to lowest are PG > PP > HS > VP > OP > PN > CP > AP > SC. PG has the highest concentration of soluble Cu and Zn. Nevertheless, CP and SC are at the bottom, SC, due to the loss of soluble elements during the composting process [35,44].

It is important to be aware of the presence of rapidly soluble HM because, with the first rain or irrigation, they would be released into the soil solution, so the HM solubility index ( $I_{HM}$ ) is calculated (Table 3).

It can be seen from the data in Table 3 that Zn and Cu are the metals with the highest solubility index, with certain peculiarities associated with residue origin and composition. Zn achieves the highest rates of solubility in most of the residues. AP involves 90% of Zn solubility, and the list from top to bottom is AP > CP > PP > OP > PN > VP > HS > PG > SC. Although AP and CP have a low concentration of Zn in their elemental composition (Table 1), most of Zn is in a soluble form (between 90 and 82%, respectively) (Table 3). However, PP is the second residue related to the concentration of soluble Zn (Table 2) and PP has the third place for solubility index (67%).

Residues with higher  $I_{Cu}$  are PG > HS > OP > PP > VP > PN > AP > CP > SC. Notwithstanding, SC is the residue with the lowest  $I_{Cu}$  and  $I_{Zn}$ , and is the only one that has  $I_{Pb}$  (4%). Accordingly, although SC is the residue with the highest concentration of Cu and Zn in its elemental composition (Table 1), its low  $I_{Cu}$  and  $I_{Zn}$  show that SC can have an optimum performance as a long-term nutrient source. None of the pruning residue, nor CP, have  $I_{Cd}$ ,  $I_{Cr}$ ,  $I_{Ni}$  and  $I_{Pb}$ . So, in addition to its high  $I_{Cu}$  and  $I_{Zn}$ , pruning residues can rapidly release Cu and Zn to nourish crops.

Residue	I <sub>Cu</sub>	IZn	I <sub>Cd</sub>	I <sub>Cr</sub>	I <sub>Ni</sub>	I <sub>Pb</sub>
AP	6	90	-	-	-	-
СР	1	82	-	-	-	-
HS	29	25	-	-	-	-
OP	23	45	-	-	-	-
PG	34	13	-	-	-	-
PN	6	42	-	-	-	-
PP	21	67	-	-	-	-
SC	1	2	-	-	-	4
VP	14	35	-	-	-	-

Table 3. Solubility index (%) of each metal (I<sub>HM</sub>).

-: not calculated.

Although the bibliography on the subject is scarce and focuses mainly on SC, Milik et al. [36] considered Ni and Cd in SC as the most easily movable elements. However, other references obtain high rates of exchangeable Ni and Zn among the elements studied in this article [37]. Even so, Alonso et al. [37] concluded that the rapidly soluble HM percentage in SC is low, at only 7%.

## 3.3. Potential Toxicity

The presence of soluble HM can be a short-term harmful potential indicator. However, HM total concentration is needed to ensure crops, environment and human safety since they can become bioavailable over time. Although there is no Cd, Cr, Ni or Pb concentration in the elemental composition of pruning residues (above equipment detection limit) (Table 1), this paper checks whether its Cu and Zn content fulfill legal requirements, as well as whether Cu, Zn, Cd, Cr, Ni and Pb concentrations in SC and CP, can entail a certain risk.

Regulations taken as reference include Council Directive 86/278/EEC [45] related to environmental protection, and in particular soil protection, when sewage sludge is used in agriculture. It was transposed into Spanish law by the Real Decreto 1310/1990 [46]. For the rest of the analyzed residues, we investigated the Spanish Real Decreto 865/2010 [47] regarding crop substrates. Regulation EU 2019/1009 [48] lays down rules on fertilizing and amending products, establishing HM content that cannot be exceeded depending on type and use (Table 4).

**Table 4.** Threshold value (mg kg<sup>-1</sup> dry matter) for metals in substrates, amendments and fertilizers used in agriculture.

Substance		EEC [ <mark>45]</mark> and )/1990 [ <mark>46</mark> ]	R.D 865/2010 [47]	EU 2019/1009 [48]			
_	Soil pH < 7	Soil pH > 7	_				
Cu	1000	1750	70	200 (GM)/300 (OF, L, SI)/600 (OMF) *			
Zn	2500	4000	200	500 (GM)/800 (OF, L, SI)/1500 (OMF) *			
Cd	20	40	0.7	1.5 (GM, OF)/2 (L, SI)/3-60 <sup>1</sup> (OMF) *			
Cr	1000	1500	70	2			
Ni	300	400	25	50 (GM, OF, SI, OMF)/90 (L) *			
Pb	750	1200	45	120			

\* GM: growing medium. OF: organic fertilizer. L: liming material. SI: organic and inorganic soil improver. OMF: organo-mineral fertilizer. <sup>1</sup> Related to phosphorus content.

Comparing data of elemental composition HM total content (Table 1) with respect to the threshold value (Table 4), SC complies with Council Directive 86/278/EEC [45] and with Real Decreto 1310/1990 [46]. In the same way, pruning residues AP, HS, OP, PG, PN, PP and VP met permissible limits according to Real Decreto 865/2010 [47] and EU 2019/1009 [48]. On the contrary, Cr elemental composition concentration (Table 1) in CP (2.8 mg kg<sup>-1</sup>) exceeds EU 2019/1009 [48] threshold. Furthermore, Cd elemental composition in CP (0.629 mg kg<sup>-1</sup>) is close to the maximum extent (0.7 mg kg<sup>-1</sup>) permitted by applicable law Real Decreto 865/2010 [47]. Cd is a metal with high toxicity, mobility and bioavailability, so the interest is focused on soil and plant health. These characteristics are self-evident in the most restrictive threshold value in current law compared with the other HM (Table 4).

None of the water-extractable HM content (Table 2) supposes a non-compliance of the threshold value for metals in substrates, amendments and fertilizers used in agriculture (Table 4).

Another key aspect to consider is prior HM concentration in agricultural soils where pruning residues will be applied. Table 5 presents the HM concentration threshold in agricultural soils that cannot be exceeded to set organic residues. SC application is controlled by Council Directive 86/278/EEC [45] and Real Decreto 1310/1990 [46]. In addition, Table 5 provides international HM concentration limits considered by the UN Environment Programme (UNEP) for agricultural land [31,49], chosen by the wide range of legal approaches in each European country.

Substance		EEC [45] and //1990 [46]	UNEP [49]						
_	Soil pH < 7	Soil pH > 7	Threshold Value <sup>1</sup>	Lower Guide Value <sup>1</sup>	Higher Guide Value <sup>1</sup>				
Cu	50	140/210 *	100	150	200				
Zn	150	300/450 *	200	250	400				
Cd	1	3	1	10	20				
Cr	100	150	100	200	300				
Ni	30	75/112 *	50	100	150				
Pb	50	300	60	200	750				

**Table 5.** Threshold value (mg  $kg^{-1}$  dry matter) for metals in agricultural soil.

\* 140, 300 and 75 mg kg<sup>-1</sup> are limits defined by C.D 86/278/EEC; 210, 450 and 112 mg kg<sup>-1</sup> by R.D 1310/1990. <sup>1</sup> "Threshold value is equally applicable for all sites, and it indicates the need for further assessment of the area. If guideline value is exceeded, the area has a contamination level that presents ecological or health risks. Different guideline values are set for industrial and transport areas (higher guideline value) and for all other land uses, such as agriculture areas (lower guideline value)".

If HM concentrations in the soil do not exceed the threshold in Table 5, it will depend on the quantity and frequency of each residue application. As a preliminary approach, SC is the only residue with HM concentration in its elemental composition (Table 1) that surpasses the Table 5 threshold value. Cu and Zn elemental composition concentrations in SC (79.7 and 249.5 mg kg<sup>-1</sup>, respectively) rise above threshold data for acidic soils [45]. Acidification of soils increases the solubility of HM and their absorption by plants [36]. Furthermore, Zn elemental composition in SC (249.5 mg kg<sup>-1</sup>) is higher than the threshold value stipulated by UNEP (200 mg kg<sup>-1</sup>) [49]. To conclude, due to the HM concentration variability of SC (stated before) and Cu and Zn elemental composition concentration surpassing the Table 5 threshold, SC is the residue that can involve potential soil toxicity.

It is worth mentioning the difference between permissible limits established according to each regulation (Tables 4 and 5).

#### 3.4. HM Contribution to Soil

This paper calculates HM contribution by applying  $30,000 \text{ kg ha}^{-1}$  of each residue to soil (Table 6) from elemental composition and extractable content obtained in Tables 1 and 2. Table 6 illustrates that though high HM concentration can be available in the soil after SC

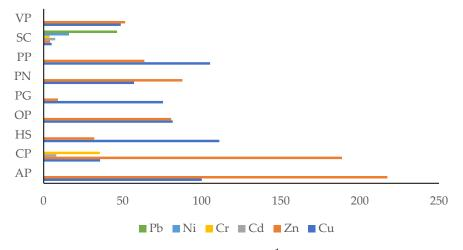
application, very low quantity is rapidly available in their soluble forms. Pruning residue contributes to most of the release of soluble metals (Cu and Zn).

Residue	El	ementa	Aqueous Extract (kg ha $^{-1}$ )									
	Cu	Zn	Cd	Cr	Ni	Pb	Cu	Zn	Cd	Cr	Ni	Pb
AP	0.120	0.138	-	-	-	-	0.007	0.126	-	-	-	-
CP	0.336	0.159	0.019	0.085	-	-	0.003	0.129	-	-	-	-
HS	0.108	0.939	-	-	-	-	0.031	0.234	-	-	-	-
OP	0.147	0.372	-	-	-	-	0.034	0.168	-	-	-	-
PG	0.159	3.324	-	-	-	-	0.054	0.417	-	-	-	-
PN	0.210	0.342	-	-	-	-	0.013	0.141	-	-	-	-
PP	0.114	0.471	-	-	-	-	0.025	0.315	-	-	-	-
SC	2.391	7.485	0.021	0.793	0.186	0.323	0.016	0.120	-	-	-	0.011
VP	0.246	0.582	-	-	-	-	0.033	0.201	-	-	-	-

**Table 6.** HM concentration added to soil by applying  $30,000 \text{ kg ha}^{-1}$  of each residue (related to its elemental composition and aqueous extract content).

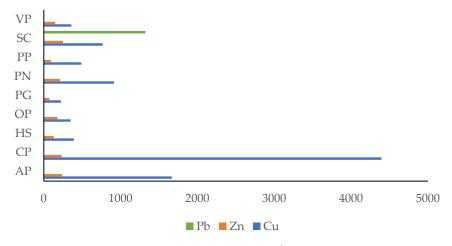
-: not calculated.

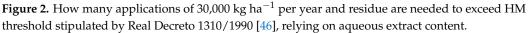
However, this paper estimates how many applications of 30,000 kg ha<sup>-1</sup> per year and residue in agricultural soil can be performed without surpassing the HM guideline value (Figures 1 and 2). Real Decreto 1310/1990 [46] is used as a reference, although this law has to do with SC application. Real Decreto 1310/1990 [46] HM threshold values are Cu: 12; Zn: 30; Cd: 0.15; Cr: 3; Ni: 3; Pb: 15 kg ha<sup>-1</sup> year.



**Figure 1.** How many applications of 30,000 kg ha<sup>-1</sup> per year and residue are needed to exceed HM threshold stipulated by Real Decreto 1310/1990 [46], relying on elemental composition content.

As expected, HM elemental composition concentration is the limiting factor (Figure 1). SC is the residue that can exceed Zn and Cr thresholds with four applications, Cu threshold with five applications, Cd threshold with seven applications and Ni with 16 applications per year. CP showed non-compliance with the Cd threshold after eight applications per year. All pruning residues do not surpass Real Decreto 1310/1990 [46] HM permissible levels after monthly application over a one-year period. In fact, except for PG, where Zn can be exceeded after nine applications per year, the rest of the pruning residues needed between 32 and 217 applications per year to surpass HM critical levels. Related to soluble HM concentration (Figure 2), the HM threshold value (only for three elements) is exceeded by applying between 72 applications of PG and 4396 applications of CP.





Several authors consider there to be a small risk of exceeding trace element toxicity limits by applying residues to soil [24,50,51], thus confirming these results. However, organic fertilizer from animal sources can entail a higher toxicity risk to soil and human health than organic fertilizer from plant residues [52–54]. The presence of HM in the elemental composition of pruning residues a priori does not involve a potential risk for soil or crops but depends on HM concentration, mobility, bioavailability and HM crop tolerance. Soil toxicity prevention is linked with food and water security (SDGs 2 and 6), pollution of marine (SDG 14) and terrestrial (SDG 15) environments due to land-based nutrients, as well as urban development (SDG 11) [55,56].

# 4. Conclusions

The application of pruning residues contributes to improving soil properties, ecosystem functioning, ecosystem services provision, food security and nutrition despite the fact that FAO urges the analysis of HM content in organic residues, which has been poorly studied, especially in relation to pruning residues.

Regarding the HM concentrations obtained, SC is the one with the highest content in the elemental composition. However, SC has very low HM solubility rates, so their availability must be tested in the long term. Although HM concentration in SC elemental composition met permissible limits for agricultural substrates, Cu and Zn content are above the HM concentration threshold in agricultural soils that cannot be exceeded to set organic residues. In addition, SC is the residue with more use constraints since an application of 30,000 kg ha<sup>-1</sup> can be made less than four times per year. CP has Cu, Zn, Cd and Cr in its elemental composition, which can be a matter of concern due to its use as a gardening substrate. Its I<sub>Cu</sub>, I<sub>Cd</sub>, I<sub>Cr</sub>, I<sub>Ni</sub> and I<sub>Pb</sub> are very low or practically nonexistent; on the contrary, its I<sub>Zn</sub> is 82%. Moreover, CP is the only residue among those studied that exceeds the threshold value for Cr in agricultural substrates.

None of the organic pruning or harvesting residues (AP, HS, OP, PG, PN, PP and VP) achieved Cd, Cr, Ni or Pb concentrations above the equipment detection limit. All pruning residues met HM threshold values; hence, their application to the soil does not involve any potential soil toxicity. Pruning residues can be an effective soil amendment and an invaluable source for short and long-term soil nutrition because of their high Cu and Zn solubility (between 6 and 34% and 13 and 90%, respectively) and because 30,000 kg ha<sup>-1</sup> can be applied to soil 31 to 216 times (except PG). These findings suggest that Cu and Zn are the most soluble elements among the studied metals. Due to the variability in residue origin, environmental conditions and adaptive mechanisms of each species, it would be useful to have a legal framework at the European level for the formulation and use of technosols that sets technical and safety criteria for crops.

Author Contributions: Conceptualization, T.R.-E., J.N.-P. and I.G.L.; methodology, T.R.-E., J.N.-P. and M.B.A.C.; software, I.G.L.; validation, J.N.-P., I.G.L. and A.A.Z.; formal analysis, T.R.-E., I.G.L., M.J.V. and A.P.G.; investigation, T.R.-E. and J.N.-P.; resources, M.B.A.C. and M.J.V.; data curation, I.G.L., A.P.G. and I.P.; writing—original draft preparation, T.R.-E., J.N.-P. and I.P.; writing—review and editing, T.R.-E., J.N.-P., I.P. and A.A.Z.; visualization, M.B.A.C. and A.P.G.; supervision, I.G.L., M.B.A.C. and M.J.V.; project administration, J.N.-P. and A.P.G. All authors have read and agreed to the published version of the manuscript.

Funding: This research received no external funding.

Institutional Review Board Statement: Not applicable.

**Informed Consent Statement:** Not applicable.

Data Availability Statement: Not applicable.

Acknowledgments: This work has been supported by the University Miguel Hernández of Elche.

**Conflicts of Interest:** The authors declare no conflict of interest.

#### References

- Food and Agriculture Organization of the United Nations and Intergovernmental Technical Panel on Soils. Status of the World's Soil Resources (SWSR)—Main Report; Food and Agriculture Organization of the United Nations and Intergovernmental Technical Panel on Soils: Rome, Italy, 2015.
- 2. Food and Agriculture Organization of the United Nations. *Voluntary Guidelines for Sustainable Soil Management;* Food and Agriculture Organization of the United Nations: Rome, Italy, 2017.
- El-Ramady, H.R.; Alshaal, T.A.; Amer, M.; Domokos-Szabolcsy, E.; Elhawat, N.; Prokisch, J.; Fári, M. Soil Quality and Plant Nutrition. In Sustainable Agriculture Reviews 14: Agroecology and Global Change; Lichtfouse, E., Ed.; Springer International Publishing: Cham, Switzerland, 2014; Volume 14, pp. 345–447. [CrossRef]
- El Chami, D.; Daccache, A.; El Moujabber, M. How Can Sustainable Agriculture Increase Climate Resilience? A Systematic Review. Sustainability 2020, 12, 3119. [CrossRef]
- Rabary, B.; Sall, S.; Letourmy, P.; Husson, O.; Ralambofetra, E.; Moussa, N.; Chotte, J.L. Effects of living mulches or residue amendments on soil microbial properties in direct seeded cropping systems of Madagascar. *Appl. Soil Ecol.* 2008, 39, 236–243. [CrossRef]
- 6. Rodríguez-Espinosa, T.; Navarro-Pedreño, J.; Gómez Lucas, I.; Almendro-Candel, M.B. Land Recycling, Food Security and Technosols. J. Geogr. Res. 2021, 4, 3. [CrossRef]
- Rokia, S.; Séré, G.; Schwartz, C.; Deeb, M.; Fournier, F.; Nehls, T.; Damas, O.; Vidal-Beaudet, L. Modelling agronomic properties of Technosols constructed with urban wastes. *Waste Manag.* 2014, 34, 2155–2162. [CrossRef] [PubMed]
- 8. Coull, M.; Butler, B.; Hough, R.; Beesley, L. A Geochemical and Agronomic Evaluation of Technosols Made from Construction and Demolition Fines Mixed with Green Waste Compost. *Agronomy* **2021**, *11*, 649. [CrossRef]
- 9. Diacono, M.; Persiani, A.; Testani, E.; Montemurro, F.; Ciaccia, C. Recycling agricultural wastes and by-products in organic farming: Biofertilizers production, yield performance and carbon footprint analysis. *Sustainability* **2019**, *11*, 3824. [CrossRef]
- 10. Fortunati, S.; Morea, D.; Mosconi, E.M. Circular economy and corporate social responsibility in the agricultural system: Cases study of the Italian agri-food industry. *Agric. Econ.* **2020**, *66*, 489–498. [CrossRef]
- FAO; FIDA; OMS; PMA y UNICEF. El Estado de la Seguridad Alimentaria y la Nutrición en el Mundo 2021. In Transformación de los Sistemas Alimentarios en Aras de la Seguridad Alimentaria, Una Nutrición Mejorada y Dietas Asequibles y Saludables para Todos; Food and Agriculture Organization of the United Nations: Rome, Italy, 2021. [CrossRef]
- 12. Loizia, P.; Voukkali, I.; Zorpas, A.A.; Navarro Pedreño, J.; Chatziparaskeva, G.; Inglezakis, V.J.; Vardopoulos, I.; Doula, M. Measuring the level of environmental performance in insular areas, through key performed indicators, in the framework of waste strategy development. *Sci. Total Environ.* **2021**, 753, 141974. [CrossRef]
- 13. Montanarella, L.; Panagos, P. The relevance of sustainable soil management within the European Green Deal. *Land Use Policy* **2021**, *100*, 104950. [CrossRef]
- Zorpas, A.A.; Navarro-Pedreño, J.; Jeguirim, M.; Dimitriou, G.; Almendro Candel, M.B.; Argirusis, C.; Vardopoulos, I.; Loizia, P.; Chatziparaskeva, G.; Papamichael, I. Crisis in leadership vs waste management. *Euro-Mediterr. J. Environ. Integr.* 2021, 6, 80. [CrossRef]
- 15. Parr, J.F.; Colacicco, D. Organic materials as alternative nutrient sources. In *Energy in Plant Nutrition and Pest Control*; Elsevier Science Publishers: Amsterdam, The Netherlands, 1987; Volume 4, pp. 81–99.
- Oueriemmi, H.; Kidd, P.S.; Trasar-Cepeda, C.; Rodríguez-Garrido, B.; Zoghlami, R.I.; Ardhaoui, K.; Prieto-Fernández, Á.; Moussa, M. Evaluation of Composted Organic Wastes and Farmyard Manure for Improving Fertility of Poor Sandy Soils in Arid Regions. *Agriculture* 2021, 11, 415. [CrossRef]
- 17. Cavalli, E.; Lange, A.; Cavalli, C.; Behling, M. Decomposition and release of nutrients from crop residues on soybean-maize cropping systems. *Rev. Bras. Cienc. Agrar. Recife* **2018**, *13*, e5527. [CrossRef]

- Cole, J.C.; Smith, M.W.; Penn, C.J.; Cheary, B.S.; Conaghan, K.J. Nitrogen, phosphorus, calcium, and magnesium applied individually or as a slow release or controlled release fertilizer increase growth and yield and affect macronutrient and micronutrient concentration and content of field-grown tomato plants. *Sci. Hortic.* 2016, 211, 420–430. [CrossRef]
- 19. Food and Agriculture Organization of the United Nations. Global Soil Doctors Programme—A Farmer-to-Farmer Training Programme. In *Fertilizer Training Aid Modules;* Food and Agriculture Organization of the United Nations: Rome, Italy, 2020.
- Hossain, M.Z.; Von Fragstein und Niemsdorff, P.; Heß, J. Effect of Different Organic Wastes on Soil Properties and Plant Growth and Yield: A Review. Sci. Agric. Bohem. 2017, 48, 224–237.
- 21. Rico Hernández, J.R.; Navarro-Pedreño, J.; Gómez Lucas, I. Evaluation of plant waste used as mulch on soil moisture retention. SJSS Span. J. Soil Sci. 2016, 6, 2. [CrossRef]
- 22. Anwar, Z.; Irshad, M.; Fareed, I.; Saleem, A. Characterization and Recycling of Organic Waste after Co-Composting A Review. J. Agric. Sci. 2015, 7, 4. [CrossRef]
- 23. Food and Agriculture Organization of the United Nations. *Soils for Nutrition: State of the Art;* Food and Agriculture Organization of the United Nations: Rome, Italy, 2022. [CrossRef]
- 24. Oliver, M.A.; Gregory, P.J. Soil, food security and human health: A review. Eur. J. Soil Sci. 2015, 66, 257–276. [CrossRef]
- Deeb, M.; Groffman, P.M.; Blouin, M.; Egendorf, S.P.; Vergnes, A.; Vasenev, V.; Cao, D.L.; Walsh, D.; Morin, T.; Séré, G. Using constructed soils for green infrastructure—Challenges and limitations. *Soil* 2020, *6*, 413–434. [CrossRef]
- 26. White, P.J.; Brown, P.H. Plant nutrition for sustainable development and global health. Ann. Bot. 2010, 105, 1073–1080. [CrossRef]
- 27. Guerra, F.; Trevizam, A.R.; Muraoka, T.; Chaves Marcante, N.; Canniatti-Brazaca, S.G. Heavy metals in vegetables and potential risk for human health. *Sci. Agric.* 2011, *69*, 54–60. [CrossRef]
- 28. Jiwan, S.; Ajay, K. Effects of Heavy Metals on Soil, Plants, Human Health and Aquatic Life. *Int. J. Res. Chem. Environ.* **2011**, *1*, 15–21.
- 29. Navarro García, G. Los Elementos Químicos y la Vida Vegetal. Química Agrícola. El Suelo y los Elementos Químicos Esenciales para la Vida Vegetal, 2nd ed.; Ediciones Mundi-Prensa: Madrid, Spain, 2003; pp. 135–150.
- 30. Alloway, B. Heavy Metals in Soils Trace Metals and Metalloids in Soils and their Bioavailability, 3rd ed.; Springer: London, UK, 2013.
- Tóth, G.; Hermann, T.; Da Silva, M.R.; Montanarella, L. Heavy metals in agricultural soils of the European Union with implications for food safety. *Environ. Int.* 2016, 88, 299–309. [CrossRef] [PubMed]
- 32. Rodríguez-Espinosa, T.; Navarro-Pedreño, J.; Gómez, I.; Jordán Vida, M.M.; Bech Borras, J.; Zorpas, A.A. Urban areas, human health and Technosols for the Green Deal. *Environ. Geochem. Health.* **2021**, 43, 5065–5086. [CrossRef] [PubMed]
- Tella, M.; Doelsch, E.; Letourmy, P.; Chataing, S.; Cuoq, F.; Bravin, M.N.; Saint Macary, H. Investigation of potentially toxic heavy metals in different organic wastes used to fertilize market garden crops. *Waste Manag.* 2013, 33, 184–192. [CrossRef]
- 34. Moral, R.; Navarro-Pedreño, J.; Gómez, I.; Mataix, J. Quantitative analysis of organic wastes: Effects of sample preparation in the determination of metals. *Commun. Soil Sci. Plant Anal.* **1996**, 27, 753–761. [CrossRef]
- Jamroz, E.; Bekier, J.; Medynska-Juraszek, A.; Kaluza-Haladyn, A.; Cwielag-Piasecka, I.; Bednik, M. The contribution of water extractable forms of plant nutrients to evaluate MSW compost maturity: A case study. *Nat. Sci. Rep.* 2020, 10, 12842. [CrossRef] [PubMed]
- Milik, J.; Pasela, R.; Lachowicz, M.; Chalamoński, M. The concentration of trace elements in sewage sludge from wastewater treatment plant in Gniewino. J. Ecol. Eng. 2017, 18, 118–124. [CrossRef]
- Alonso, E.; Villar, P.; Santos, A.; Aparicio, I. Fractionation of heavy metals in sludge from anaerobic wastewater stabilization ponds in southern Spain. Waste Manag. 2006, 26, 1270–1276. [CrossRef]
- Sypalov, S.A.; Kozhevnikova, A.Y.; Ivanchenkoa, N.L.; Popovaa, Y.A.; Soboleva, N.A. Assessment of Peat Pollution by Heavy Metals Depending on the Depth of Occurrence. *Solid Fuel Chem.* 2020, 54, 32–36. [CrossRef]
- Borgulat, J.; Metrak, M.; Staszewski, T.; Wiłkomirski, B.; Suska-Malawska, M. Heavy Metals Accumulation in Soil and Plants of Polish Peat Bogs. Pol. J. Environ. Stud. 2018, 27, 1–8. [CrossRef]
- Musa Ozcan, M.; Dursun, N.; Saglam, C. Heavy metals bounding ability of pomegranate (*Punica granatum*) peel in model system. *Int. J. Food Prop.* 2011, 14, 550–556. [CrossRef]
- Asam, Z.; Nieminen, M.; Kaila, A.; Laiho, R.; Sarkkola, S.; O'Connor, M.; O'Driscoll, C.; Sana, A.; Rodgers, M.; Zhan, X.; et al. Nutrient and heavy metals in decaying harvest residue needles on drained blanket peat forests. *Eur. J. Forest Res.* 2014, 133, 969–982. [CrossRef]
- 42. Parzych, A.; Mochnacký, S.; Sobisz, Z.; Kurhaluk, N.; Pollákov, N. Accumulation of heavy metals in needles and bark of Pinus species. *Folia For. Pol. Ser. A For.* 2017, *59*, 34–44. [CrossRef]
- 43. Al-Busaidi, A.; Al-Yahyai, R.; Ahm, M. Heavy metal concentrationes in soils and date palm irrigated by groundwater and treated wastewater. *Pak. J. Agric. Sci.* 2015, 52, 129–134.
- 44. Foereid, B. Nutrients Recovered from Organic Residues as Fertilizers: Challenges to Management and Research Methods. *World J. Agric. Soil Sci.* 2019, 1, 4. [CrossRef]
- 45. European Union. Council Directive 86/278/EEC of 12 June 1986 on the Protection of the Environment, and in Particular of the Soil, when Sewage Sludge is Used in Agriculture. Available online: https://eur-lex.europa.eu/legal-content/EN/TXT/?uri= celex%3A31986L0278 (accessed on 10 November 2022).

- Gobierno de España. Real Decreto 1310/1990, de 29 de Octubre, Por el Que se Regula la Utilización de los Lodos de Depuración en el Sector Agrario. Available online: <a href="https://www.boe.es/buscar/doc.php?id=BOE-A-1990-26490">https://www.boe.es/buscar/doc.php?id=BOE-A-1990-26490</a> (accessed on 10 November 2022).
- Gobierno de España. Real Decreto 865/2010, de 2 de Julio, Sobre Sustratos de Cultivo. Available online: https://www.boe.es/ buscar/act.php?id=BOE-A-2010-11153 (accessed on 10 November 2022).
- 48. European Union. Regulation 2019/1009 of the European Parliament and of the Council of 5 June 2019 laying Down Rules on the Making Available on the Market of EU Fertilising Products and Amending Regulations (EC) No 1069/2009 and (EC) No 1107/2009 and Repealing Regulation (EC) No 2003/2003. Available online: https://eur-lex.europa.eu/legal-content/EN/TXT/ ?uri=celex%3A32019R1009 (accessed on 10 November 2022).
- Van der Voet, E.; Salminen, R.; Eckelman, M.; Mudd, G.; Norgate, T.; Hischier, R. Environmental Risks and Challenges of Anthropogenic Metals Flows and Cycles, A Report of the Working Group on the Global Metal Flows to the International Resource Panel; United Nations Environment Programme: Nairobi, Kenya, 2013.
- 50. Marschner, H. Marschner's Mineral Nutrition of Higher Plants; Academic Press: New York, NY, USA, 2011.
- 51. Paradelo, R.; Villada, A.; González, D.; Barral, M.T. Evaluation of the toxicity of heavy metals and organic compounds in compost by means of two germination-elongation tests. *Fresenius Environ. Bull.* **2010**, *19*, 5.
- 52. Yi, X.Y.; Fang, L.; Yang, X.D.; Ma, L.F.; Liu, M.Y.; Zhang, Q.F.; Ni, K.; Shi, Y.Z. Status of heavy metal in organic fertilizers in main tea growing regions of China. *Environ. Sci.* 2022.
- Naz, S.; Fazio, F.; Habib, S.S.; Nawaz, G.; Attaullah, S.; Ullah, M.; Hayat, A.; Ahmed, I. Incidence of Heavy Metals in the Application of Fertilizers to Crops (Wheat and Rice), a Fish (Common carp) Pond and a Human Health Risk Assessment. *Sustainability* 2022, 14, 13441. [CrossRef]
- Hussain, M.I.; Khan, Z.I.; Akhter, P.; Al-Hemaid, F.M.; Al-Hashimi, A.; Elshikh, M.S.; Ahmad, K.; Yang, H.-H. Potential of Organic Amendments for Heavy Metal Contamination in Soil–Coriander System: Environmental Fate and Associated Ecological Risk. Sustainability 2022, 14, 11374. [CrossRef]
- Tóth, G.; Hermann, T.; Da Silva, M.R.; Montanarella, L. Monitoring soil for sustainable development and land degradation neutrality. *Environ. Monit. Assess.* 2018, 190, 57. [CrossRef]
- De Vries, W.; Römkens, P.F.A.M.; Kros, J.; Voogd, J.C.; Schulte-Uebbing, L.F. Impacts of Nutrients and Heavy Metals in European Agriculture. Current and Critical Inputs in Relation to Air, Soil and Water Quality; European Topic Centre-Data Integration: Copenhagen, Denmark, 2022; p. 72.

**Disclaimer/Publisher's Note:** The statements, opinions and data contained in all publications are solely those of the individual author(s) and contributor(s) and not of MDPI and/or the editor(s). MDPI and/or the editor(s) disclaim responsibility for any injury to people or property resulting from any ideas, methods, instructions or products referred to in the content.