



Supplementary Materials: Xylan-Based Hydrogels as a Potential Carrier for Drug Delivery: Effect of Pore-Forming Agents

Minmin Chang, Xinxin Liu, Ling Meng, Xiaohui Wang and Junli Ren

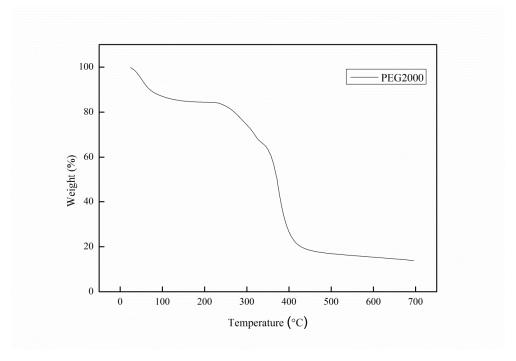


Figure S1. Thermogravimetric curve of hydrogels with PEG2000.

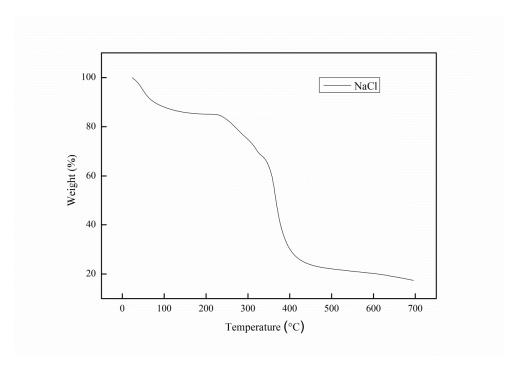


Figure S2. Thermogravimetric curve of hydrogels with NaCl.

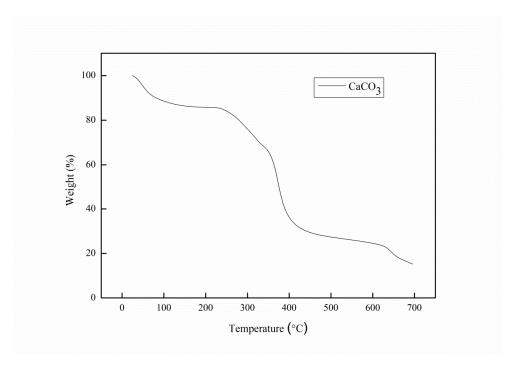


Figure S3. Thermogravimetric curve of hydrogels with CaCO₃.

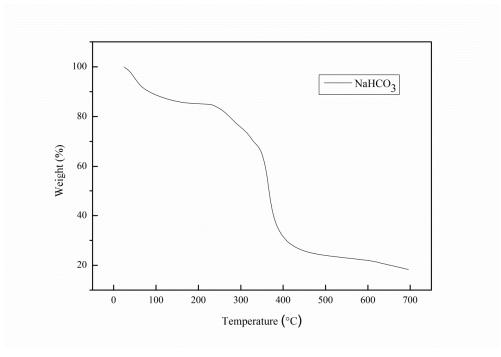


Figure S4. Thermogravimetric curve of hydrogels with NaHCO₃.

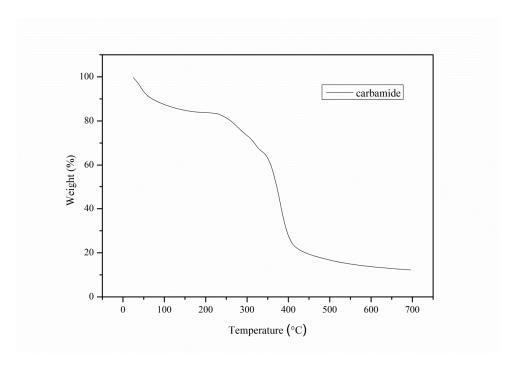


Figure S5. Thermogravimetric curve of hydrogels with carbamide.

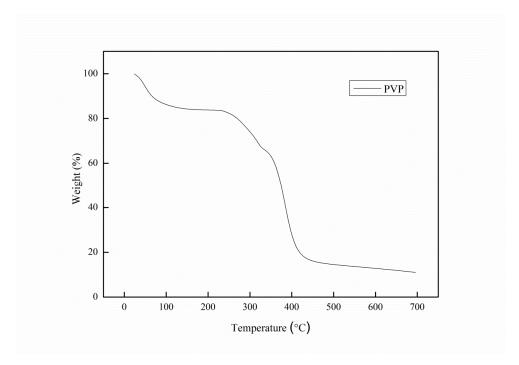


Figure S6. Thermogravimetric curve of hydrogels with PVP.

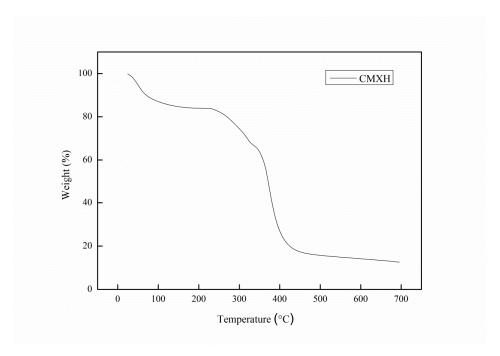


Figure S7. Thermogravimetric curve of hydrogels without pore-forming agents.