

Article Fundamental Studies on CO₂ Sequestration of Concrete Slurry Water Using Supercritical CO₂

Sang-Rak Sim 🗅 and Dong-Woo Ryu *🗅

Department of Architectural Engineering, Daejin University, Pocheon-si 11159, Korea; simsr@daejin.ac.kr * Correspondence: dwryu@daejin.ac.kr; Tel.: +82-31-539-1949

Abstract: To prevent drastic climate change due to global warming, it is necessary to transition to a carbon-neutral society by reducing greenhouse gas emissions in all industrial sectors. This study aims to prepare measures to reduce the greenhouse gas in the cement industry, which is a large source of greenhouse gas emissions. The research uses supercritical CO₂ carbonation to develop a carbon utilization fixation technology that uses concrete slurry water generated via concrete production as a new CO₂ fixation source. Experiments were conducted using this concrete slurry water and supernatant water under different conditions of temperature (40 and 80 °C), pressure (100 and 150 bar), and reaction time (10 and 30 min). The results showed that reaction for 10 min was sufficient for complete carbonation at a sludge solids content of 5%. However, reaction products of supernatant water could not be identified due to the presence of Ca(HCO₃)₂ as an aqueous solution, warranting further research.

Keywords: concrete slurry water; CO₂ sequestration; supercritical CO₂



Citation: Sim, S.-R.; Ryu, D.-W. Fundamental Studies on CO₂ Sequestration of Concrete Slurry Water Using Supercritical CO₂. *Materials* **2022**, *15*, 94. https:// doi.org/10.3390/ma15010094

Academic Editor: Eddie Koenders

Received: 28 November 2021 Accepted: 21 December 2021 Published: 23 December 2021

Publisher's Note: MDPI stays neutral with regard to jurisdictional claims in published maps and institutional affiliations.



Copyright: © 2021 by the authors. Licensee MDPI, Basel, Switzerland. This article is an open access article distributed under the terms and conditions of the Creative Commons Attribution (CC BY) license (https:// creativecommons.org/licenses/by/ 4.0/).

1. Introduction

Concrete is the most widely used construction material, and approximately 4100 million metric tons of concrete were produced globally in 2020 [1–3]. According to a United Nations (UN) report, the current world population is predicted to increase from 7.7 billion to 9.7 billion by 2050, i.e., an increase of nearly 2 billion [4]. Such population growth is expected to increase the demand for social infrastructure facilities and housing, especially in developing countries, which will lead to a sharp increase in concrete consumption [5,6].

Cement, the main binder material of concrete, is produced by mixing and pulverizing limestone (primary raw material; CaCO₃) with other clay minerals (SiO₂, Al₂O₃, Fe₂O₃, etc.) and sintering at a high temperature above 1450 °C. The amount of CO₂ generated during sintering accounts for approximately 93% of the total emissions during cement manufacturing, where 33% originates from the combustion of fossil fuels and 60% from the decomposition of limestone. The process of limestone decomposition proceeds according to Equation (1) [7–9].

$$CaCO_3 + heat \rightarrow CaO + CO_2 \tag{1}$$

Various other industries are also responsible for emitting a significant amount of greenhouse gases, and such increase in greenhouse gas emissions leads to intensified global warming and rapid climate change [10]. Carbon capture and sequestration (CCS) technology has been developed for capturing CO_2 emitted from industrial sectors and sequestering it in the Earth's strata to maintain environmental sustainability by preventing the average global temperature from reaching 1.5 °C above pre-industrial levels. However, problems such as leakage of CO_2 isolated in the stratum and groundwater pollution are recognized as concerns associated with CCS [11]. Therefore, extensive research has been directed to developing carbon capture and utilization (CCU) technology based on mineral carbonation, which chemically bonds the captured CO_2 as carbonate minerals and utilizes it as an effective resource [12]. Since typical conversion of CO_2 to carbonate is very slow and

inefficient under the conditions of ambient temperature and pressure, there has recently been an increasing trend in research on maximizing the mineral carbonation reaction using supercritical CO_2 . Existing studies on mineral carbonation using supercritical CO_2 have revealed an absence of any significant effect of temperature in the supercritical state and have also shown that the carbonation efficiency increases with increasing pressure [12–21]. The temperature–pressure conditions explored in recent studies on mineral carbonation using supercritical CO_2 are summarized in Figure 1.

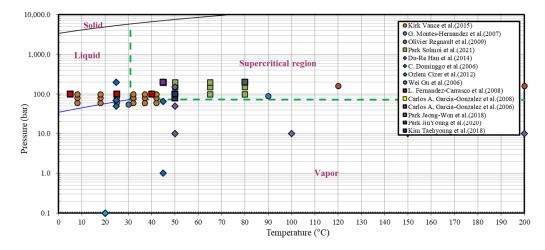


Figure 1. Temperature–pressure conditions reported in the current literature on supercritical CO₂ mineral carbonation.

During concrete production, the generation of concrete slurry water is inevitable. Concrete slurry water refers to the surplus concrete returned from over orders or from failure to meet the requirements of construction sites and concrete cleaning requirements, which ensure that concrete does not adhere to truck agitators or mixers in batching plants at ready-mixed concrete factories. Since concrete slurry waste is strongly alkaline, it may contaminate the soil and water and, thus, needs to be neutralized or treated with recycling equipment, such as a filter press [22–24].

In general, concrete slurry waste is a dehydrated cake primarily obtained from air drying or filter pressing concrete slurry water upon separation into residual aggregate and coarse aggregate in a ready-mixed concrete factory. The waste contains a large amount of Ca^{2+} derived from the non-hydrated cement component; therefore, it shows promise for application as a material for immobilizing a substantial amount of CO_2 [25,26].

However, most reported studies on concrete slurry waste have primarily explored the use of a small amount of dry/wet concrete slurry waste as a cement substitute, and there is currently a lack of reported research on the use of concrete slurry waste for large-scale CO_2 capture.

In addition, for supernatant water that lies above the precipitate of concrete slurry water, hydration is delayed by 0.5–2 h or more due to the coating of cement gel formed around the non-hydrated cement. It is understood that the Ca^{2+} concentration increases in the supernatant water during this induction period and that CO_2 may react with the ions to be sequestered in the form of $CaCO_3$ [27].

Therefore, in this study, we investigate the possibility of large-scale CO_2 sequestration by concrete slurry water and supernatant water by utilizing a supercritical CO_2 reaction and exploring the effects of temperature (40 and 80 °C), pressure (100 and 150 bar), and reaction time (10 and 30 min).

2. Experimental

2.1. Materials

Concrete slurry water was obtained from a ready-mixed concrete factory owned by company "Y", located in Gyeonggi-do, South Korea. The concrete slurry water extraction

is illustrated in Figure 2. The concrete slurry water used in experiments was separated into supernatant water and concrete slurry waste to obtain equal sludge solids content. The concrete slurry waste was dried at 105 °C until it reached a constant weight. Then, the dried concrete slurry waste was pulverized to control the particle size to 75 μ m or below using a 200 mesh. Mineral carbonation using a supercritical CO₂ reaction was initiated by diluting 2 kg of supernatant water and 100 g of dried concrete slurry waste. The chemical compositions of the supernatant water and concrete slurry waste are presented in Tables 1 and 2, respectively.



Figure 2. Concrete slurry water extraction.

Table 1. Chemical composition of supernatant water (obtained by ICP spectroscopy).

	Chen	nical Composition (mg/L)	
Ca	Mg	Na	Fe	К
812	0	242	0	711

Table 2. Chemical composition of concrete slurry waste (obtained by XRF spectroscopy).

Chemical Composition (wt.%)							
CaO	SiO ₂	Al ₂ O ₃	SO ₃	MgO	Fe ₂ O ₃	K ₂ O	TiO ₂
29.69	23.82	5.15	2.11	1.94	2.58	0.93	0.39

2.2. Supercritical CO₂ Reactor

Figure 3 shows a schematic representation of the supercritical CO_2 reactor, comprising a gas booster (Maximator, Nordhausen, Germany) and a reactor (PHOS-ENTECH, Seoul, Korea). The reactor is equipped with an electrical heater for temperature control, an agitator for mixing, and a thermocouple and a pressure gauge for temperature and pressure measurements, respectively. The gas booster is connected to an air compressor that maintains the CO_2 in its supercritical state by pressurizing the reactor vessel with CO_2 gas at high pressure.

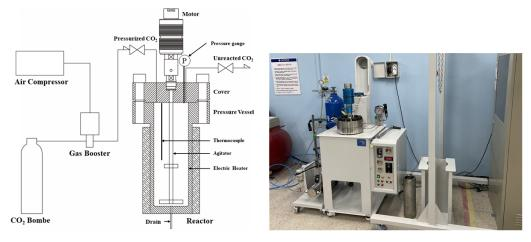


Figure 3. Schematic and photograph of the supercritical CO₂ reactor.

The maximum operating temperature and pressure of the supercritical CO_2 reactor were 80 °C and 200 bar, respectively, and the internal volume of the reactor was 4 L. In addition, the agitator was designed to enable control of the rotation speed up to 400 rpm.

2.3. Supercritical CO₂ Carbonation

Carbonation experiments using supercritical CO₂ were performed using the following algorithm:

- The sample diluted with supernatant water and concrete slurry waste is added to the reactor, which is then assembled. The concrete slurry water used in this study is shown in Figure 4.
- The electric heater is powered on. Once the reactor vessel reaches the target temperature, CO₂ is injected until the desired pressure is achieved.
- Once the CO₂ inside the vessel reaches the target pressure, the agitator is operated at 200 rpm to perform accelerated carbonation over the specified reaction time, while maintaining the temperature and pressure.
- After the specified reaction time has elapsed, CO₂ is released, the reactor is disassembled, and the sample is retrieved.
- The supernatant water and concrete slurry waste are separated from the sample. The concrete slurry waste is dried at 105 °C until it reaches a constant weight.
- SEM (Philips XL30 ESEM, Eindhoven, The Netherlands), XRD (Rigaku D/max 2200+ Ultima, Tokyo, Japan), and TG–DTA (Hitachi STA 7300, Tokyo, Japan) characterizations and pH (Hanna Instruments HI2215, Woonsocket, RI, USA) measurements are conducted on the dehydrated concrete slurry waste to determine the degree of carbonation reaction.



Figure 4. Concrete slurry water.

2.4. Chemical Analysis

To investigate the mineralogical phase transition of the concrete slurry waste upon carbonation by supercritical CO₂, SEM, XRD, and TG–DTA analyses and pH measurements were performed on samples before and after the carbonation reaction. The pH measurements were conducted on the eluate after mixing the sample with distilled water at a ratio of 1:5. To quantify the amount of CaCO₃ produced from the reaction, TG–DTA measurements were performed at a ramp rate of 10 °C/min over a temperature range from 25 to 1000 °C.

3. Results

3.1. PH Measurement

The pH measurement results before and after supercritical CO₂ carbonation are shown in Figure 5. Prior to reaction, the supernatant water and concrete slurry waste had a pH above 12, while after reaction the pH was significantly lower (9.0–9.3). Moreover, pH measurements on supercritical CO₂ carbonation revealed no temperature and pressure dependence, but the pH was shown to decrease by 2% as the reaction time increased from 10 to 30 min. In general, the pH of high-purity CaCO₃ is 9.4; therefore, the pH of the products of the supercritical CO₂ carbonation reaction (9.0–9.3) indicate the conversion of CO₂ to CaCO₃ via the reaction shown in Equation (2).

$$CaO + CO_2 \rightarrow CaCO_3$$
 (2)

In contrast, no products were formed from supernatant water and pH measurements could not be performed. As shown in Equation (3), CaCO₃ converts to Ca(HCO₃)₂ when CO₂ is supplied continuously. In generally Ca(HCO₃)₂ exists as an aqueous solution. It is understood that no products were formed due to the presence of Ca(HCO₃)₂ in its aqueous solution state because an excessive amount of CO₂ is available under supercritical CO₂ conditions of supernatant water that contains a small amount of Ca²⁺ (800 mg/L). However, since the reaction shown in Equation (2) is reversible, Ca(HCO₃)₂ reverts to CaCO₃ at room temperature, along with release of CO₂ gas, and further research is required to clarify this point [28,29].

$$CaCO_{3}(s) + CO_{2}(g) + H_{2}O \rightarrow Ca(HCO_{3})_{2}(aq)$$
(3)

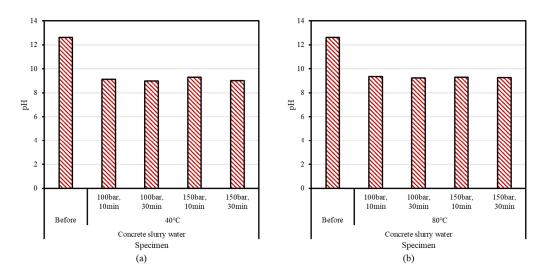


Figure 5. Results of pH measurements for supercritical CO₂ carbonation at (a) 40 $^{\circ}$ C or (b) 80 $^{\circ}$ C.

3.2. SEM

Figure 6 shows the SEM characterization results of concrete slurry waste produced during supercritical CO₂ carbonation. In general, in the case of Ca(OH)₂, a microcrystalline

layer of $CaCO_3$ is densely formed on the surface of the particle during the carbonation reaction with supercritical CO_2 and diffuses inwards to approach complete carbonation as the reaction proceeds [13]. In this study, particles of the concrete slurry waste before reaction showed spherical morphology without any crystal layers on the surface; however, after supercritical CO_2 carbonation, this morphology changed to microcrystalline layers on the surface of the particle regardless of temperature, pressure, and reaction time, indicating the progression of carbonation by supercritical CO_2 .




Figure 6. SEM characterization results.

3.3. XRD Measurement Results

XRD patterns obtained before and after supercritical CO₂ carbonation are displayed in Figures 7 and 8, respectively. Peaks indicating the presence of Ca(OH)₂ and a small amount of calcite were found in the XRD pattern of concrete slurry waste before reaction; after reaction, the Ca(OH)₂ peak disappeared, while peaks reflecting the presence of calcite and a small amount of aragonite were detected. Further, comparing the XRD patterns of the reaction products obtained at different reaction temperatures, pressures, and times showed that similar peaks appeared irrespective of the reaction conditions. The three crystal structures of CaCO₃ are aragonite, vaterite, and calcite, among which calcite is the most stable form [21,30]. According to reported studies, calcite is mainly formed when $Ca^{2+}/CO_3^{2-} \leq 1$. The supercritical CO₂ conditions in this study also produce a large amount of CO_3^{2-} and, therefore, a decrease in Ca^{2+}/CO_3^{2-} ratio indicates that calcite is the main reaction product [16].

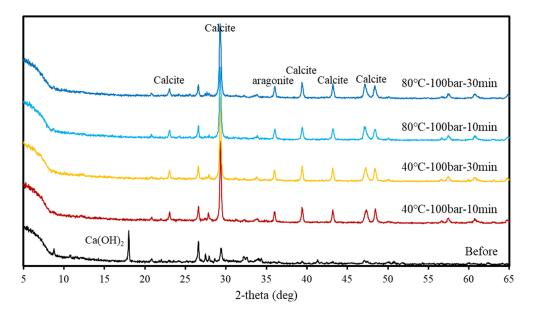


Figure 7. XRD patterns obtained at 100 bar.

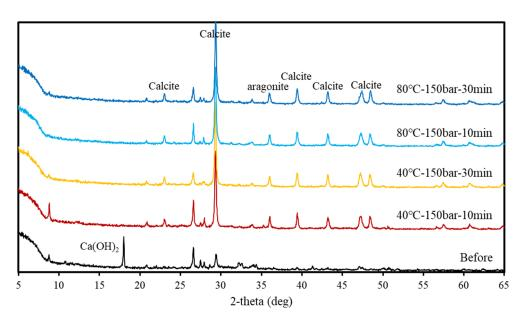


Figure 8. XRD patterns obtained at 150 bar.

3.4. TG-DTA Measurement Results

Figure 9 and Table 3 present the TG-DTA results obtained before and after supercritical CO_2 carbonation. Generally, the major cement hydrate, $Ca(OH)_2$, undergoes pyrolysis near 450–550 °C and reacts with CO_2 to form $CaCO_3$, which pyrolyzes at 600–800 °C. The TG–DTA measurement on the sample before supercritical CO_2 carbonation revealed small weight losses for $Ca(OH)_2$ and $CaCO_3$. Measurements after the reaction showed no signs of $Ca(OH)_2$ weight loss, but showed signs of $CaCO_3$ weight loss regardless of the temperature, pressure, and reaction time. Therefore, it was confirmed that the sludge with a solids content of 5% underwent complete carbonation in only 10 min via supercritical CO_2 carbonation.

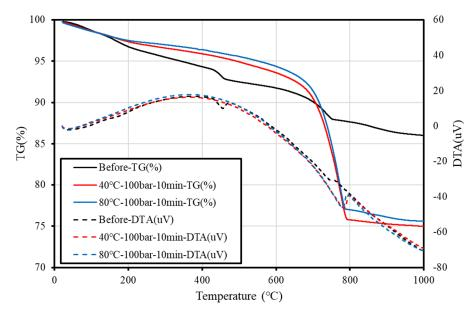


Figure 9. TG-DTA results obtained before and after supercritical CO₂ carbonation.

Specimens	Amount of Ca(OH) ₂ (%)	Amount of CaCO ₃ (%)
Before	1.11	2.79
40 °C-100 bar-10 min	0	15.94
80 $^{\circ}$ C-100 bar-10 min	0	15.55

Table 3. The amount of $Ca(OH)_2$ and $CaCO_3$ before and after supercritical CO_2 carbonation.

4. Conclusions

In this study, supercritical CO_2 reactions were shown to reduce CO_2 emissions when utilized in the developed carbon capture and utilization technology using concrete slurry water produced during concrete manufacturing as a new means for CO_2 sequestration. The major findings are as follows:

- For supernatant water under supercritical CO₂ conditions, reaction products could not be confirmed due to Ca(HCO₃)₂ existing as an aqueous solution in the presence of an excess amount of injected CO₂. However, since the reaction is reversible, CaCO₃ can precipitate from aqueous Ca(HCO₃)₂ over time at room temperature, along with the release of CO₂ gas; hence, further research is necessary.
- Mineral carbonation of concrete slurry water by supercritical CO₂ demonstrated that complete carbonation can be achieved in only 10 min of reaction at a sludge solids content of 5%. However, the reaction seemed to be independent of the supercritical CO₂ temperature and pressure at 5% sludge solids content. Further investigation on the change in the reaction with respect to sludge solids content is to be performed.
- In future studies, quantitative analyses on supercritical CO₂ carbonation (optimal temperature, pressure, and reaction time) and CO₂ storage capacity with respect to sludge solids content will be conducted.
- Collating the results, it is possible to fix CO₂ via supercritical CO₂ carbonation, and the implementation of a new CO₂ fixation source with concrete slurry water is considered viable. The implementation of supercritical CO₂ mineral carbonation technology using concrete slurry water will enable carbon-neutrality to be achieved by reducing greenhouse gas emissions from not only cement industries, but all industrial sectors.

Author Contributions: Performing the experiments, original draft manuscript, S.-R.S.; supervision, project administration, D.-W.R. All authors have read and agreed to the published version of the manuscript.

Funding: This research was supported by the Korea Agency for Infrastructure Technology (KAIA) grant funded by the Ministry of Land, Infrastructure and Transport (Grant 21CTAP-C164096-01).

Institutional Review Board Statement: Not applicable.

Informed Consent Statement: Not applicable.

Data Availability Statement: The data presented in this study are available upon request from the corresponding author.

Conflicts of Interest: The authors declare no conflict of interest.

References

- Behera, M.; Bhattacharyya, S.K.; Minocha, A.K.; Deoliya, R.; Maiti, S. Recycled aggregate from C&D waste & its use in concrete—A breakthrough towards sustainability in construction sector: A review. *Constr. Build. Mater.* 2014, *56*, 501–516.
- Xuan, D.; Zhan, B.; Poon, C.S.; Zheng, W. Innovative reuse of concrete slurry waste from ready-mixed concrete plants in construction products. J. Hazard. Mater. 2016, 312, 65–72. [CrossRef] [PubMed]
- 3. Cement Production in the United States and Worldwide from 2010 to 2020. Available online: https://www.statista.com/statistics/ 219343/cement-production-worldwide/ (accessed on 1 September 2021).
- 4. United Nations. World Population Prospects 2019; United Nations: New York, NY, USA, 2019.
- 5. Haas, W.; Krausmann, F.; Wiedenhofer, D.; Heinz, M. How circular is the global economy? An assessment of material flows, waste production, and recycling in the European Union and the world in 2005. *J. Ind. Ecol.* **2015**, *19*, 765–777. [CrossRef]
- 6. Papi, J.A.F. Recycling of fresh concrete exceeding and wash water in concrete mixing plants. *Mater. Constr.* 2014, 64, 004.
- 7. Andersson, R.; Stripple, H.; Gustafsson, T.; Ljungkrantz, C. Carbonation as a method to improve climate performance for cement based material. *Cem. Concr. Res.* **2019**, *124*, 105819. [CrossRef]
- 8. Izumi, Y.; Lizuka, A.; Ho, H.J. Calculation of greenhouse gas emissions for a carbon recycling system using mineral carbon capture and utilization technology in the cement industry. *J. Clean. Prod.* **2021**, *312*, 127618. [CrossRef]
- 9. Miler, S.A.; Habert, G.; Myers, R.J.; Harver, J.T. Achieving net zero greenhouse gas emission in the cement industry via value chain mitigation strategies. *One Earth* **2021**, *4*, 1398–1411. [CrossRef]
- 10. IPCC. Climate Change 2007: The Physical Science Basis. In Fourth Assessment Report; IPCC Secretariat: Geneva, Switzerland, 2007.
- 11. Alcalde, J.; Stephanie, S.; Wilkinson, M.; Johnson, G.; Edlmann, K.; Bond, C.E.; Scott, V.; Gilfillan, S.M.V.; Ogaya, X.; Haszeldin, R.S. Estimating geological CO₂ storage security to deliver on climate mitigation. *Nat. Commun.* **2018**, *9*, 2201. [CrossRef] [PubMed]
- Han, D.R.; Namkung, H.; Lee, H.M.; Huh, D.G.; Kim, H.T. CO₂ sequestration by aqueous mineral carbonation of limestone in a supercritical reactor. *J. Ind. Eng. Chem.* 2015, *21*, 792–796. [CrossRef]
- 13. Vance, K.; Falzone, G.; Pignatelli, I.; Bauchy, M.; Balonis, M.; Sant, G. Direct Carbonation of Ca(OH)₂ Using Liquid and Supercritical CO₂: Implications for Carbon-Neutral Cementation. *Ind. Eng. Chem. Res.* **2015**, *51*, 8908–8918. [CrossRef]
- Montes-Hernandez, G.; Renard, F.; Geoffroy, N.; Charlet, L.; Pironon, J. Calcite precipitation from CO₂-H₂O-Ca(OH)₂ slurry under high pressure of CO₂. J. Cryst. Growth 2007, 308, 228–236. [CrossRef]
- 15. Regnault, O.; Lagneau, V.; Schneider, H. Experimental measurement of portlandite carbonation kinetics with supercritical CO₂. *Chem. Geol.* **2009**, *265*, 113–121. [CrossRef]
- 16. Gu, W.; Bousfield, D.W.; Tripp, C.P. Formation of calcium carbonate particles by direct contact of Ca(OH)₂ powders with supercritical CO₂. *J. Mater. Chem.* **2006**, *16*, 3312–3317. [CrossRef]
- 17. Park, S.M.; Moon, H.; Kim, J.H.; Lee, M.H.; Chung, C.W. Reaction of hydrated cement paste with supercritical carbon dioxide. *Constr. Build. Mater.* **2021**, *281*, 122615–122622. [CrossRef]
- 18. Fernandez-Carrasco, L.; Rius, J.; Miravitlles, C. Supercritical carbonation of calcium aluminate cement. *Cem. Concr. Res.* 2008, *38*, 1033–1037. [CrossRef]
- Garcia-Gonzalez, C.A.; Hidalgo, A.; Andrade, C.; Alonso, M.C.; Frail, J.; Lopez-Periago, A.M.; Domingo, C. Modification of Composition and Microstructure of Portland Cement Pastes as a Result of Natural and Supercritical Carbonation Procedures. *Ind. Eng. Chem. Res.* 2006, 45, 4985–4992. [CrossRef]
- Garcia-Gonzalez, C.A.; Grouh, N.E.; Hidalgo, A.; Fraile, J.; Lopez-Periago, A.M.; Andrade, C.; Dominggo, C. New insights on the use of supercritical carbon dioxide for the accelerated carbonation of cement pastes. *J. Supercrit. Fluids* 2008, 43, 500–509. [CrossRef]
- Domingo, C.; Loste, E.; Gomez-Morales, J.; Garcia-Carmona, J.; Fraile, J. Calcite precipitation by a high-pressure CO₂ carbonation route. J. Supercrit. Fluids 2006, 36, 202–215. [CrossRef]
- Lizuka, A.; Sasaki, T.; Honma, M.; Yoshida, H.; Hayakawa, Y.; Yanagisawa, Y.; Yamasaki, A. Pilot-scale operation of a concrete sludge recycling plant and simultaneous production of calcium carbonate. *Chem. Eng. Commun.* 2017, 204, 79–85.

- 23. Lagrega, M.D.; Buckingham, P.L.; Evans, J.C.; McGraw, H. *Hazardous Waste Management*, 2nd ed.; Waveland Press: Long Grove, IL, USA, 2010.
- 24. Tsimas, S.; Zervaki, M. Reuse of waste water from ready-mixed concrete plants. *Manag. Environ. Qual. Int. J.* 2011, 22, 7–17. [CrossRef]
- 25. Sandrolini, F.; Franzoni, E. Waste wash water recycling in ready-mixed concrete plants. *Cem. Concr. Res.* **2001**, *31*, 485–489. [CrossRef]
- Charveera, B.; Lertwattanaruk, P.; Makul, N. Effect of sludge water from ready-mixed concrete plant on properties and durability of concrete. *Cem. Concr. Compos.* 2006, 28, 441–450. [CrossRef]
- 27. Korea Concrete Institute. New Concrete Engineering; Kimoondang: Seoul, Korea, 2005.
- Zhao, D.F.; Buchholz, A.; Mentel, T.F.; Muller, K.P.; Borchardt, J.; Kiendler-Scharr, A.; Spindler, C.; Tillmann, R.; Trimborn, A.; Zhu, T.; et al. Novel method of generation of Ca(HCO₃)₂ and CaCO₃ aerosols and first determination of hygroscopic and cloud condensation nuclei activation properties. *Atmos. Chem. Phys.* 2010, *10*, 8009–8049. [CrossRef]
- Fairchild, I.J.; Smith, C.L.; Baker, A.; Fuller, L.; Spötl, C.; Mattey, D.; McDermott, F. Modification and preservation of environmental signals in speleothems. *Earth-Sci. Rev.* 2006, 75, 105–153. [CrossRef]
- Saulat, H.; Cao, M.; Khan, M.M.; Khan, M.M.; Rehman, A. Preparation and applications of calcium carbonate whisker with a special focus on construction materials. *Constr. Build. Mater.* 2020, 236, 117613. [CrossRef]