

MDPI

Article

Analysis of 105 IT Project Risks

Valentin Nikolaenko 🗅 and Anatoly Sidorov *🗅

Department of Data Processing Automation, Tomsk State University of Control Systems and Radioelectronics, 634050 Tomsk, Russia

* Correspondence: anatolii.a.sidorov@tusur.ru

Abstract: The article is aimed at increasing the probability of successful IT project completion by identifying the sources of 105 universal risks as well as establishing cause-and-effect relationships between these risks. The article presents the results of an analysis of 105 risks relevant to IT projects; five of them are commercial risks, 45 are compliance risks and 55 are project risks. Risk analysis was carried out using the 5Why, SWIFT and Harrington coefficients. Based on the results of the analysis, the root causes initiating the onset of risks were identified, such as the user, customer, project manager, project team, subcontractor and competitor. Moreover, it was found that the share of the users in the total number of risk sources is 2%, 15% for the customer, 43% for the project manager, 36% for the project team, 2% for the subcontractor and 2% for the competitor. The article also shows models of cause-and-effect relationships of compliance and project risks, presents the results of assessing the risks occurrence probability and their possible impact in cases of materialization, and establishes the most likely and dangerous scenarios in IT projects. The results obtained allowed the development of a criterion to assess the management maturity of a contractor (executor, supplier) planning to develop an computer program as part of an IT project.

Keywords: risk; IT project; commercial risk; compliance risk; project risk; source of risk



Citation: Nikolaenko, Valentin, and Anatoly Sidorov. 2023. Analysis of 105 IT Project Risks. *Journal of Risk* and Financial Management 16: 33. https://doi.org/10.3390/ jrfm16010033

Academic Editor: Cristina Raluca Gh. Popescu

Received: 30 November 2022 Revised: 22 December 2022 Accepted: 30 December 2022 Published: 5 January 2023



Copyright: © 2023 by the authors. Licensee MDPI, Basel, Switzerland. This article is an open access article distributed under the terms and conditions of the Creative Commons Attribution (CC BY) license (https://creativecommons.org/licenses/by/4.0/).

1. Introduction

Analysis of scientific papers has shown that risk in IT projects are generally understood as a probable event derived from particular sources and can lead to certain consequences and have a negative and/or positive impact on the planned project goals (Lee and Baby 2013; Brandas et al. 2012; Paladino et al. 2009; Mishra et al. 2014; Aven 2012; Beer et al. 2015; De Bakker et al. 2014; Luckmann 2015). Causes that create risk are usually understood as conditions that have the potential to create probable events, sources of risk as objects that create probable events, and consequences from the onset of risk as circumstances that arise from risk materialization (Nikolaenko 2018b). The risk structure model is shown in Figure 1.

According to the general rule of the international set of best practices for project management outlined in the PMBOK Guide[®], a project must be considered a unique work process with a fixed start date and end date (PMBOK Guide[®] 2017). In this regard, an IT project must be understood as a unique process with start and end dates for the execution of work that is aimed at creating an IT result, i.e., a result designed to ensure the functioning of electronic computers and other digital devices (Keil et al. 2018).

Risk management in IT projects is one of the management areas that can significantly increase the chances of successfully achieving project goals; this is confirmed by numerous studies (O'Neill 2018; Bushuyev and Wagner 2014; Backlund et al. 2014; Gładysz and Kuchta 2022; Sidorov and Senchenko 2020). For example, studies conducted by The Standish Group in 50,000 IT projects have shown that the material damage resulting from the occurrence of one negative risk is estimated at an average of \$1000 (The Standish Group 2014). A thorough analysis of the reasons for the onset of negative risks enabled the determination that these material losses could have been avoided by a preventive impact on negative risks.

Moreover, The Standish Group experts note in their studies that one preventive measure would not cost more than \$1.

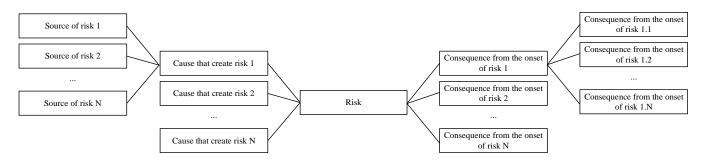


Figure 1. Risk structure—risk, causes that create risk, sources of risk and consequences from the onset of risk.

The need for risk management in IT projects is also confirmed by the results of research by Nikolaenko (Nikolaenko 2018b). In particular, scientists have found that any IT project, regardless of its size, complexity, duration, type and management methods, is exposed to 105 risks: five of them are commercial risks, 45 are compliance risks and 55 are project risks. (Nikolaenko 2022). It should be noted that while analyzing 447 IT organizations, it was established that the cumulative material damage from the occurrence of 363 compliance risks amounted to more than \$4 million, where the damage of one compliance risk occurrence averaged \$12,000. Compliance risks are probable events caused by the possibility of violating the rules stipulated by current legislation, standards and codes of conduct, where the consequences of these violations can manifest themselves in the form of legal sanctions from regulatory and supervisory authorities, industry associations as well as persons whose rights and interests have been violated (ERP 2017; ISO 2018).

In order to increase the likelihood of successful completion of IT projects, this article presents the results of a 105 risk analysis.

To achieve this goal, the authors of this article solved the following tasks:

- 1. Sources of 105 risks relevant to IT projects were identified.
- 2. Models of cause-and-effect relationships between universal compliance and project risks have been created.
- 3. A criterion for assessing the management maturity of a contractor (performer, supplier) planning to develop a computer program within an IT project has been developed.

It should be noted that these risks are universal since their materialization is relevant to any IT project. Special risks, i.e., risks that may occur in a private IT project, are not included in the list under study.

2. Background

A project can only be considered successful when the planned requirements are met, stakeholder expectations are satisfied, and the planned goals are achieved (Powell and Klein 1996). It must be emphasized that achieving the planned results in project activities is a difficult task. This statement is confirmed by Ewusi-Mensah K. and Przasnyski Z.H.'s study results, which proved that about 35% of projects are terminated before their goals are achieved (Ewusi-Mensah and Przasnyski 1991). Scientists note that especially dangerous are those projects that, going beyond the planned budgets and schedules, continuously absorb valuable resources but, despite this, do not achieve their goals. The data obtained allows Ewusi-Mensah K. and Przasnyski Z.H. to conclude that project managers and project teams do not fully understand the problems they may encounter in the process of project implementation and how these problems need to be dealt with. Cule P., Schmidt R., Lyytinen K., and Keil M. in their writings argue that failure to achieve project goals is a result of the fact that project managers and project teams do not take the necessary measures to influence risks (Cule et al. 2000). Vujovic V., Dinic N. and other scientists claim that risk

management is a key factor that ensures project success (Vujovic et al. 2020). Perez-Apaza F., Ramirez-Valenzuela A. and Peraz-Apaza J.D. note that the constant improvement of processes and risk management methods can significantly reduce the number and impact of problems occurring in projects (Perez-Apaza et al. 2021).

Risk management in IT projects is a set of principles, processes and methods that seek to assess and eliminate the most dangerous computer and project risks (Ropponen and Lyytinen 2000). Risk management is one of the most important competencies of IT project managers and teams, through which they can eliminate possible threats and risks in advance, thus increasing the chances of successful achievement of planned goals. Heemstra F.J. and Kusters R.J. note in their works that risk assessment and prevention lower the likelihood of large-scale disruptions during the development of software and also reduce the duration of IT projects that create software for computers (Heemstra and Kusters 1996). Odeh A., El-Hassan A. and other scholars have noted that the use of special methods for determining maturity in IT projects, such as CMMI or PMMM, can not only identify strengths and weaknesses of management, but also increase the loyalty of potential customers who seek to conclude contracts with reliable contractors (contractors, suppliers) (Odeh et al. 2021; Hutabarat et al. 2021).

Inefficient use or absence of risk management in IT projects is accompanied by constant «fire fighting», stress, uncertainty, repeated breakdowns of schedules and their revisions, as well as frequent lawsuits (Phelps 1996). Analyzing similar problems, Phan D., Vogel D. and Nunamaker J. came to the conclusion that IT projects can arise, both technical and managerial problems (Phan et al. 1998). This conclusion is confirmed by studies by Addison T. and Vallabh S., who found that IT projects may materialize about 14 project risks directly related to the management of IT projects and the creation of software code (Addison and Vallabh 2002). Stevens K. J. and Fowell S. identify 11 current risks for IT projects (Stevens and Fowell 2003). Sumner M. highlights 16 universal risks that can materialize during the implementation of the IT project (Sumner 2000).

In addition to the above, it is necessary to mention the results of the analysis of 447 ITorganizations conducted by Nikolaenko V.S. has established that any IT project, regardless of its scale, complexity, or duration, is exposed to 105 risks, of which five are commercial risks, 45 are compliance risks and 55 are project risks (Nikolaenko 2018a). A retrospective analysis of the scientific literature showed that the list of risks compiled by Nikolaenko V.S. at the time of writing this article is the most comprehensive and complete. Therefore, identifying sources for these risks and establishing cause-and-effect relationships between them is an urgent scientific and practical task, the solution to which should significantly contribute to increasing the efficiency and effectiveness of risk management in IT projects.

3. Methodology

The analysis of 105 risks relevant to IT projects was carried out using the 5Why, SWIFT and coefficients of the Harrington Verbal-Numeric School (Harrington coefficients).

Let us consider the application of these methods to the scope of the tasks in more detail. The 5Why method is a method focused on the identification of risk sources (Wijayanti et al. 2022). The method was first proposed by Toyoda in order to increase the quality of Toyota products. Subsequently, the method began to be applied in other areas. For example, 5Why is often practiced in lean manufacturing, Kaizen, Six Sigma, and IT (Shirinkina et al. 2022; Sahu et al. 2022). The essence of the method is to consistently ask the question: «Why does the risk occur?». If the root cause is not established, then the same question is asked again to consider the answers received. The process is repeated until the source of the risk is identified. Note that when using 5Why, risks that were not previously identified can be identified, and this is an indisputable advantage of the method.

The next method used to analyze 105 risks was the Structured What If Technique (SWIFT) (Card et al. 2012). To deal with risks, SWIFT uses a set of phrases such as «What if ...?», «What will it lead to ...?», «What happens if ...?», «Can anyone ...?», «Can

anything ...?». These phrases help project teams not only identify sources of risk but also develop scenarios for the possible development of events in their projects.

To assess the probability of risks occurrence and the possible impact from their materialization, this article used a qualitative assessment and Harrington coefficients (Merna and Al-Thani 2008). Examples of Harrington coefficients for assessing the degree of influence and the degree of probability are presented in Tables 1 and 2.

Table 1. Harrington coefficients for assessing the possible impact of risk in the event of its materialization.

The Degree of Risk Impact	Harrington Coefficient	Comments	
Very high	5	Work on the IT project was completely stopped	
High	4	Work on the IT project was completed, but with a long delay	
Medium	3	There is a delay in the completion of work, but the IT project is accepted	
Low	2	Work on the IT project was completed with a short delay	
Very low	1	Slightly behind schedule	
No impact	0	No material damage	

Table 2. Harrington coefficients for assessing the probability of risk materialization.

Risk Materialization Probability	Harrington Coefficient	Comments
Very high	5	Guaranteed risk materialization
High	4	Risk will materialize
Medium	3	Risk materialization is not guaranteed but possible
Low	2	Risk materialization is possible
Very low	1	Low materialization probability but still possible
No impact	0	No materialization probability

10 respondents were chosen for expert evaluation of probability and impact. All respondents had a professional education and at least 4 years' experience in the field of information technology. It should be noted that this number is due to two factors: first, the verification of expert assessments; and second, the possibility of obtaining more reliable estimates (Nikolaenko 2016). More detailed information on respondents' competencies is presented in Table 3.

To assess the probabilities of universal risks materialization and their possible impact in the event of their occurrence, the Harrington coefficients were used. Each expert presented three types of assessment for each universal risk: optimistic, most probable (realistic) and pessimistic. The obtained estimates were substituted into Formulas (1) and (2).

$$P(x_i) = \frac{p_1(x_i) + 4 \times p_2(x_i) + p_3(x_i)}{6} \tag{1}$$

$$P(y_i) = \frac{p_1(y_i) + 4 \times p_2(y_i) + p_3(y_i)}{6}$$
 (2)

where $p_1(x_i)$, $p_2(x_i)$ and $p_3(x_i)$ —optimistic, most probable (realistic) and pessimistic risk materialization probability assessments; $p_1(y_i)$, $p_2(y_i)$ and $p_3(y_i)$ —optimistic, most probable (realistic) and pessimistic assessments of possible impact in case of risk; $P(x_i)$ —calculated risk materialization value; $P(y_i)$ —calculated value of the possible influence in case of risk.

Further, for each risk, the arithmetic mean of the probability of the risk materialization and the possible impact in the event of its occurrence were calculated according to Formulas (3) and (4).

$$\text{Likelihood }_{i} = \frac{\sum\limits_{i=1}^{N} P(x_i)}{N}, \tag{3}$$

Impact_i =
$$\frac{\sum_{i=1}^{N} P(y_i)}{N}$$
 (4)

where *N*—expert opinions number.

Table 3. Information on respondents' competencies.

Respondents №	Experience in IT, Years	Availability of Professional Education	Age, Years	Using the Risk Register during IT Project Implementation
1	4	Yes	26	No
2	4	Yes	26	No
3	4	Yes	27	Yes
4	10	Yes	34	Yes
5	6	Yes	28	Yes
6	5	Yes	27	Yes
7	4	Yes	26	No
8	4	Yes	26	Yes
9	25	Yes	47	Yes
10	7	Yes	29	Yes

4. Results

4.1. Results of Risk Analysis Using the 5Why Method

In the process of identifying risk sources using the 5Why method, it was found that the sources are the stakeholders of the IT project, such as the user, customer, project manager, project team, subcontractor (co-executor), and competitor. It should be noted that according to the PMBOK Guide[®] international code of the best project management practices, project stakeholders are understood to be individuals and/or legal entities that are actively involved in the project or whose interests may be affected during the implementation of the project or upon its completion (PMBOK Guide[®] 2017).

The results of the analysis of 105 risks relevant to IT projects using the 5Why method are presented in Table 4.

Depending on the specifics of the implementing IT projects and creating programs process, the stakeholders may also include the product manager, project sponsor, contractor (performer, project owner, general contractor, supplier), etc. In particular, the product manager in the field of information technology is a specialist who manages the life cycle of IT products by organizing their creation, market launch, promotion, sales, support, development and withdrawal from the market (Petroşanu et al. 2022). The project sponsor (project curator) is a senior manager who oversees the IT project on the contractor's (executor) part, provides overall control, and also supports the project team with material, human, financial and other resources (Martínez et al. 2021).

Table 4. Sources of IT project risks.

№	Source Name	Share of Total Volume, %	Comments
1	User	2	A person (or group of persons) who, following the completion of an IT project, will use the created program in their own interests. The analysis of universal risks showed that the end user is the source for three risks.
2	Customer	15	A person (group of persons) who issues a task to create a ECM program and/or to provide an IT service and, upon the IT project completion, accepts and pays for the result of the work performed and/or the IT service provided. The customer is the source of 27 risks.
3	Project manager	43	A contractor specialist (executor, supplier), responsible for the effective achievement of the project goals within the requirements, budgets and deadlines approved by the customer. The project manager is the source of 81 risks.
4	Project team	36	A group of specialists that cooperates for the IT project duration to create a program and/or to provide an ITservice. IT project team may include project managers, programmers, testers, database administrators, system analysts, designers, lawyers, and others. The project team is the source of 69 risks.
5	Subcontractor (co-contractor)	2	If the terms of the IT project do not imply the obligation of the contractor to create a program and/or provide an ITservice personally, then the contractor has the right to involve a third person, i.e., a subcontractor, in the performance. The subcontractor is the source of four risks.
6	Competitor	2	A person (group of persons) that competes for the loyalty of an end user with another person (group of persons). The competitor is the source of three risks.

Depending on the customers task, the interested party of the project, which assumes obligations to perform certain work to create a program and/or provide paid IT services, is called a contractor (performer, supplier, general contractor, etc.). The term «project owner» can also be found in the literature (Wiegers and Beatty 2013). It should be noted that if the contractor involved other persons (subcontractors, co-executors) in the performance of his obligations, then in this case he will act as a general contractor (general contractor). Given this circumstance and also the fact that the project manager most often acts on the project owner's side, it seems possible to combine sources of risk, such as the project manager, the project team and the subcontractor, into one source—the contractor. Therefore, in this case, the contractor's share of the total number of risk sources will be 76%.

This circumstance clearly demonstrates the importance of assessing the contractor from the standpoint of risk management, because if a contract is signed with a contractor who does not carry out preventive actions on 105 risks, then the likelihood of material damage during the program's development increases significantly.

4.2. Results of Risk Analysis Using the SWIFT Method

The list of 105 risks relevant to IT projects can be divided into commercial, compliance and project risks.

The commercial risks of IT projects are understood as any potential threats that may prevent interested parties from making a profit from the operation of the created programs. For example, the actions of competitors, piracy and/or the presence of substitute goods on the IT market can adversely affect the commercial potential of computer programs developed within the IT project framework (Table 5).

№	Name of the Risk	Risk Materialization Probability	Impact of the Risk Materialization	Sphere
Risk 1	Risk that the work performed (service rendered, goods delivered) will not meet the expectations of the user (client)	3.7	4.8	Risks associated with the user (client)
Risk 2	Risk of low user's (client's) involvement in the process of performing work (rendering a service, supplying goods)	1.7	3.5	Risks associated with the user (client)
Risk 3	Risk that the work performed (service rendered, goods delivered) will not have the expected commercial effect	3.8	4.9	Risks associated with the commercial effect
Risk 4	Risk that competitors will influence the progress of work (delivery of services, delivery of goods)	1.5	3.7	Risks associated with competitors
Risk 5	Risk that substitute goods will affect the progress of the work (delivery of a service, delivery of goods)	4.3	3.7	Risks associated with substitute products

Table 5. Commercial risks of IT projects.

Despite its small percentage of the total risks—only 4.7%—one commercial risk materialization can offset all the resources expended and the project team's efforts, causing catastrophic material damage. First of all, this is due to the fact that commercial risks most often occur when the program creation is in the last phases of the project life cycle.

Next, we analyze the compliance risks of IT projects. It is worth noting that the first formal consolidation of the compliance risk management principles took place on 29 April 2005, when the Basel Committee published the document «Compliance and Compliance-Function in Banks» (Basel Committee 2005). According to the opinion of the Basel Committee, the main risk management tool in the field of compliance is the Code of Corporate Conduct, which sets out the norms of behavior for employees when interacting with clients, colleagues, counterparties, supervisory authorities, and other persons that employees encounter in the course of performing their professional duties. For example, the Code formalizes the rules for accepting and giving gifts, for counteraction to bribery and corruption, for legalization of proceeds from crime, etc.

T. Merna and F. Al-Thani in their writings note that the emergence of compliance risks is a rather rare occurrence; however, the materialization of such a risk is a sufficient condition for causing significant material damage (Merna and Al-Thani 2008). These risks come from the customer, the contractor, the exclusive right to the result of intellectual activity, the subcontractor, property, crime and the external compliance environment (Table 6).

Compliance risk analysis of IT projects using the SWIFT method showed that these risk events have cause-and-effect relationships. For example, if the contractor does not fulfill his obligations under the contract, this will lead to a deception of the customer's expectations. If this happens, the customer will refuse to accept and pay for the work performed by the contractor. In worst case scenarios, a dispute between the customer and the contractor will lead to litigation. The model of cause-and-effect relationships for compliance risks in IT projects is shown in Figure 2.

The construction of cause-and-effect relationships between compliance risks was carried out based on answering the question "What if ...?". As an example, consider the process of answering the question, "What happens if the requirements change during the implementation of the project?". The answers were "The contractor (performer) will not fulfill its obligations under the contract" and "The work performed (service rendered) will not meet the customer's expectations". Thus, between the risks of changing requirements during the course of the work (Risk 20), the risk that the contractor will not fulfill its

obligations under the contract (Risk 29), and the risk that the work performed will not meet the expectations of the customer (Risk 30), causal relationships have been established.

Table 6. Compliance risks of IT projects.

№	Name of the Risk	Risk Materialization Probability	Impact of the Risk Materialization	Sphere
Risk 6	Risk that the customer does not have a corporate culture, employees and experience of doing business in a single information space	1.7	2.7	Risks associated with the customer
Risk 7	Risk that the customer will not have well-established corporate procedures for information exchange	2.4	2.7	Risks associated with the customer
Risk 8	Risk that there are no key and qualified specialists on the customer's side	2.8	2.8	Risks associated with the customer
Risk 9	Risk that there will be a customer restructuring	0.3	4.8	Risks associated with the customer
Risk 10	Risk of low customer involvement in the performing work (rendering a service) process	2.1	2.3	Risks associated with the customer
Risk 11	Risk of absence of a common vision of the final product among stakeholders	2.3	3.8	Risks associated with the contractor (executor, supplier)
Risk 12	Risk that not all interested parties on the customer side are included in the project documents	2.1	4.1	Risks associated with the customer
Risk 13	Risk that the contract subject matter will be formulated inaccurately and/or formalized incorrectly	1.9	4	Risks associated with the customer
Risk 14	Risk of incorrect and imprecise formulation in the contract text	2	4.7	Risks associated with the customer
Risk 15	Risk of incorrect transaction type qualification	2.5	3	Risks associated with the customer
Risk 16	Risk that the specification is incomplete, unreliable and/or does not meet the requirements of national standards	4.3	4.3	Risks associated with the customer
Risk 17	Risk of absence of communication with the customer	4.6	2.6	Risks associated with the customer
Risk 18	Risk that the customer will not provide and/or will provide with a long delay the information necessary for the work performance	3.6	4.1	Risks associated with the customer
Risk 19	Risk that the transaction concluded between the parties will be invalid	0.5	4.8	Risks associated with the customer
Risk 20	Risk of changing requirements in the work course	4.6	4.8	Risks associated with the customer
Risk 21	Risk that during the work performing process the contractor will not be able to fulfill the obligations stated in the contract on his own	2.7	4.1	Risks associated with the contractor (executor, supplier)

 Table 6. Cont.

№	Name of the Risk	Risk Materialization Probability	Impact of the Risk Materialization	Sphere
Risk 22	Risk that the contractor will reveal hidden sources of additional costs that were not discovered at the planning stage	4.1	2	Risks associated with the contractor (executor, supplier)
Risk 23	Risk of loss and/or damage to electronic equipment and other property due to fire, water flooding, etc.	0.3	4.8	Risks associated with property
Risk 24	Risk of loss and/or damage to electronic equipment and other property as the result of illegal actions of third parties	0.3	4.8	Risks associated with property
Risk 25	Risk of lack of communication with the subcontractor	3.6	2.1	Subcontractor risk
Risk 26	Risk that the result obtained by the subcontractor will not meet the expectations of interested parties	4.2	3.2	Subcontractor risk
Risk 27	Risk of force majeure circumstances will materialization and have a significant impact on the work progress	0.3	4.2	Risks associated with the contractor (executor, supplier)
Risk 28	Risk that the contractor will withhold information about the real state of affairs from the customer and/or distort it	0.4	4.1	Risks associated with the contractor (executor, supplier)
Risk 29	Risk that the contractor (executor) will not fulfill his obligations under the contract	2.2	4.5	Risks associated with the contractor (executor, supplier)
Risk 30	Risk that the work performed (service rendered) will not meet the customer's expectations	2.1	4.8	Risks associated with the customer
Risk 31	Risk that the customer will refuse to accept the work performed (service rendered)	3.5	4.9	Risks associated with the customer
Risk 32	Risk of changing the norms of the current legislation	3.2	3.2	Risks associated with the contractor (executor, supplier)
Risk 33	The risk of violating the norms of the current legislation	4.2	4.8	Risks associated with the contractor (executor, supplier)
Risk 34	Risk of fines for violating the norms of the current legislation	2.6	4.9	Risks associated with the contractor (executor, supplier)
Risk 35	Risk of dissemination of information discrediting the business contractor (performer)reputation	2.2	4.3	Risks associated with the contractor (executor, supplier)
Risk 36	Risk of industrial espionage	1.3	4	Criminal risks
Risk 37	Risk of confidential data leakage	2	3.6	Criminal risks
Risk 38	Risk of a delay in payment for the work performed by the contractor (services rendered by the contractor)	3	3.2	Risks associated with the customer

Table 6. Cont.

<i>N</i> ⁵	Name of the Risk	Risk Materialization Probability	Impact of the Risk Materialization	Sphere
Risk 39	Risk of a customer's refusal to pay for the work performed (service rendered)	3.2	4.9	Risks associated with the customer
Risk 40	Risk of impossibility to terminate the transaction early and unilaterally	1.7	3.9	Risks associated with the customer
Risk 41	Risk that the parties will not negotiate the distribution of savings that can be obtained	1.4	3.8	Risks associated with the customer
Risk 42	Risk of limitation for subsequent sublicensing agreements	0.5	3.1	Risks associated with the exclusive right to the result of intellectual activity
Risk 43	Risk of contract termination in the «sublicense chain» of contracts	0.3	3.1	Risks associated with the exclusive right to the result of intellectual activity
Risk 44	Risk of creating an unwanted derivative work	0.3	4.8	Risks associated with the exclusive right to the result of intellectual activity
Risk 45	Risk of collection of compensation by the right holder for the use of his exclusive rights to the results of intellectual activity	0.6	4.8	Risks associated with the exclusive right to the result of intellectual activity
Risk 46	Risks associated with the exclusive right to the result of intellectual activity	1.4	3.6	Risks associated with the exclusive right to the result of intellectual activity
Risk 47	Risk that the copyright holder (author) will prohibit the use of the result of intellectual activity	0.7	4.9	Risks associated with the exclusive right to the result of intellectual activity
Risk 48	Risk of impossibility to recognize the exclusive right to the result of intellectual activity for the right holder (author)	0.3	4.9	Risk associated with the prohibition of using intellectual activity by the copyright holder (author)
Risk 49	Risk of legal action from the customer/contractor (executor, supplier)	1.8	4.7	Risks associated with the contractor (executor, supplier)
Risk 50	Subcontractor lawsuit risk	1.5	3.4	Subcontractor risk

The analysis of the cause-and-effect relationships of IT project compliance risks established:

• Initiating risks, whose materialization leads to subsequent risk occurrence, are risk events associated with the customer. In particular, «the risk that the customer does not have a corporate culture, employees and experience in conducting activities in a single information space»; «the risk that the customer will not have well-functioning corporate procedures for information interaction»; «the risk that there are no key and qualified specialists on the customer's side»; and «the risk that there will be customer restructuring». In this regard, it is logical to assume that in order to reduce

- the likelihood of the possible subsequent occurrence of compliance risks, it is necessary to take actions in advance to prevent the above probable events.
- Compliance risks of the external environment, such as "the risk of changing the norms of the current legislation"; "the risk of violating the norms of the current legislation"; and "the risk of fines for violating the current legislation" are not included in the general causal relationship of the model. This circumstance can be explained by the indirect influence of these compliance risks on the process of implementing IT projects and the progress of creating programs.
- The risk that the work performed (service rendered) will not meet the customer's expectations is the most dangerous position in the scenario.
- For IT projects, in the negative scenario development, three outcomes are relevant: receiving a fine for violating the current legislation; lawsuit from the customer (contractor); lawsuit from a subcontractor.

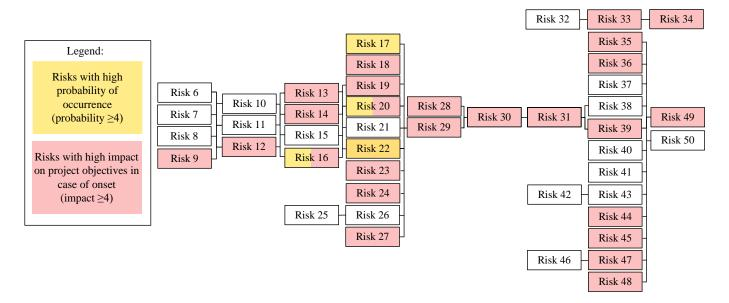


Figure 2. Model of cause-and-effect relationships for IT project compliance risks.

Let us analyze project risks using the SWIFT method. Project risks are those whose materialization affects one goal of the project or a combination of them (content, duration, cost and quality of the project). These risks become relevant due to the actions (or inactions) of project managers and members of project teams, as well as the equipment, technologies and equipment used (Table 7).

The cause-and-effect relationship model of project risks of IT projects, obtained during the analysis by the SWIFT method, is shown in Figure 3. The model clearly demonstrates that the initiating risks, whose materialization leads to the onset of subsequent risks, are risk events associated with the project manager and the project team. An analysis of these risks reveals that the main reason for their occurrence is the low professional training of the project team members. Therefore, for the effective and efficient management of project risks, systematic accreditation of project participants is required. Violations of this requirement adversely affect the project objectives and reduce the likelihood of their successful achievement.

Table 7. IT project risks.

№	Name of the Risk	Risk Materialization Probability	Impact of the Risk Materialization	Sphere
Risk 51	Risk that the project manager does not have knowledge, skills and experience	4.3	4.7	Project Manager
Risk 52	Risk that the project participants do not have the knowledge, skills and experience necessary to implement the requirements	3.6	4.2	Risks associated with project participants
Risk 53	Risk of a lack of project management tools in the project	2.3	4.1	Project Manager
Risk 54	Risk that information about materialized risks that the project manager may need in subsequent projects will be lost	3.4	2.5	Project Manager
Risk 55	Risk of involving a project manager who has a professional education in the project management field	1.4	4.4	Project Manager
Risk 56	Risk of involving a project manager who has more than 2 years' experience in project management	2.5	4.7	Project Manager
Risk 57	Risk that the project manager will form the project team independently	1.1	4.3	Project Manager
Risk 58	Risk of involvement of a highly qualified worker to the project	1.3	4.8	Risks associated with project participants
Risk 59	Risk that project participants do not understand what result should be obtained at the end of the project	2.1	1.4	Risks associated with project participants
Risk 60	Risk that, in fact, the design work will turn out to be much more difficult than originally envisaged	4.8	3	Risks associated with project participants
Risk 61	Risk of overestimating quality by the project manager	2	4.2	Project Manager
Risk 62	Risk of making mistakes by project participants in the project implementation (bugs)	4.1	2.6	Risks associated with project participants
Risk 63	Risks of conflict of interest among stakeholders	1.4	4.1	Risks associated with project participants
Risk 64	Risk of conflict between the project manager and stakeholders (e.g., customer, team members, etc.)	1.2	4.3	Project Manager
Risk 65	Risk of the Cassandra effect, i.e., there will be an overabundance of communication channels conveying up-to-date information	3	2.1	Risks associated with project participants
Risk 66	Risk of long-term coordination of information by interested parties in the management decisions development	2	1.7	Project Manager
Risk 67	Risk of a significant time delay in obtaining answers to questions asked between project participants	3.6	2.3	Risks associated with project participants

 Table 7. Cont.

№	Name of the Risk	Risk Materialization Probability	Impact of the Risk Materialization	Sphere
Risk 68	Risk that the project manager will make a mistake when estimating the project's work duration	4.5	4.5	Project Manager
Risk 69	Risk of incorrect ranking of tasks by the project manager	2.3	3.1	Project Manager
Risk 70	Risk of loss and/or lack of control by the project manager	3.9	4.4	Project Manager
Risk 71	Risk of lack of interest among project participants in the successful completion of the project	0.4	2.1	Risks associated with project participants
Risk 72	Risk of lack of interest among project participants in the successful completion of the project	1.2	2	Project Manager
Risk 73	Risk of low project manager labor productivity	4.1	2.6	Project Manager
Risk 74	Risk of low labor productivity among project participants	2.1	2.6	Risks associated with project participants
Risk 75	Risk that the project manager will make a mistake when estimating the project's work cost	4.5	4	Project Manager
Risk 76	Risk that the project manager will make a mistake when estimating resources	4.1	3	Project Manager
Risk 77	The risk that project participants will not correctly estimate the labor costs that are necessary to complete the design work	3.6	3.6	Risks associated with project participants
Risk 78	Risk that project participants will not correctly decompose design work	4.3	3.2	Risks associated with project participants
Risk 79	Risk of changing the project participants list in the process of project implementation	3.8	4.1	Risks associated with project participants
Risk 80	Risk of changing the scope of the project	3.4	4.6	Project Manager
Risk 81	Project quality risk	4.9	4.5	Project Manager
Risk 82	Risk of a negative socio-psychological atmosphere	3	1.7	Risks associated with project participants
Risk 83	Risk of insufficient communication between project participants	2.9	3.7	Risks associated with project participants
Risk 84	Risk that the actual working time of project participants will be less than 8 h per day	4.3	2.1	Risks associated with project participants
Risk 85	Risk of not accounting for vacations and public holidays when creating a project plan	3.6	2.1	Project Manager
Risk 86	Risk of downtime for labor resources	3.7	2.2	Risks associated with project participants

Table 7. Cont.

Nº	Name of the Risk	Risk Materialization Probability	Impact of the Risk Materialization	Sphere
Risk 87	Risk of uncoordinated actions by project participants	4.6	1.2	Risks associated with project participants
Risk 88	Risk that the number of project participants will not exceed 6 people	0.5	2.7	Risks associated with project participants
Risk 89	Risk of involving third-party experts and advisers in the project	0.4	4.6	Risks associated with project participants
Risk 90	Risk of lack of resources necessary for the implementation of design work	4.2	3.1	Project Manager
Risk 91	Risk of overloading labor resources (for example, due to working long hours and overtime, etc.)	4.2	2.1	Risks associated with project participants
Risk 92	Risk of misappropriation of limited project resources	4.3	4.7	Project Manager
Risk 93	Risk of a lack of reserves necessary to accept materialized risks	2.7	3.7	Project Manager
Risk 94	The risk of using previously unused technologies by project participants (for example, programming languages, etc.)	2.6	1.4	Risks associated with machinery, technologies and equipment
Risk 95	Power outage risk	2.6	1.3	Risks associated with machinery, technologies and equipment
Risk 96	Risk of collaboration between the leader and project participants	1.3	1.2	Risks associated with project participants
Risk 97	Risk of using outdated technologies by project participants	1.3	2.1	Risks associated with project participants
Risk 98	Risk of project participants' involvement in other projects	3.5	4.3	Risks associated with project participants
Risk 99	Risk of project manager involvement in other projects	4	4.6	Project Manager
Risk 100	Risk that the PM will leave the project	2	4.5	Project Manager
Risk 101	Risk that the key participant on the project will leave the project.	2.1	4.7	Риски, связанные с участниками проекта
Risk 102	Project participant's sick leave risk	4.8	2.1	Риски, связанные с участниками проекта
Risk 103	Project duration risk	4.2	4.1	Project Manager
Risk 104	Project cost risk	4.3	4.8	Project Manager
Risk 105	Internet outage risk	2.6	1.3	Risks associated with machinery, technologies and equipment

Furthermore, the analysis of the cause-and-effect relationship model of project risks in IT projects made it possible to establish that the onset of these risks leads to a change in the content, duration, cost and/or quality of the project. In particular, «project duration risk» and «project cost risk» are the most dangerous compared to other project risk events since the occurrence of any project risk affects the duration and cost of an IT project.

It is important to emphasize that in the case of a negative scenario, when the duration and/or cost of an IT project does not meet the customer's expectations, his refusal to accept and pay for the work performed (service rendered) may follow, initiating the onset of compliance risks.

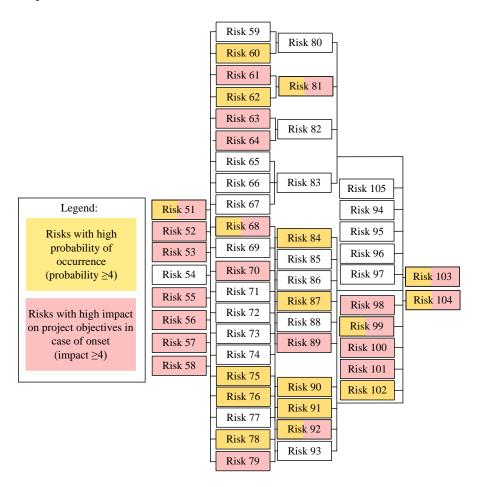


Figure 3. Model of cause-and-effect relationships of project risks of IT projects.

4.3. Criteria for Evaluating the Maturity of IT Project Management

Based on the results of the 105 universal risks analysis using 5Why, SWIFT and Harrington coefficients, it was found that the main sources of risks are the project manager (43%) and the project team (36%). The remaining share (21%) is distributed among the customer, end user, subcontractor and competitor. It follows that in order to successfully achieve the project goals, it is necessary that the project manager and team members acting on the contractor (executor, supplier) side possess the necessary professional competencies. For example, the IT project manager is obliged to organize the process of concluding contracts and additional agreements with them, monitor the implementation of contracts, audit information system configurations, etc. In this regard, it is logical to assume that a systematic audit of the professional knowledge and skills of the project manager and project team members can be a preventive measure that eliminates this problem. Crawford's studies support this assumption; he found that the formation and development of professional competencies recorded in the PMBOK Guide® require the systematic accreditation of project participants (Crawford 2006).

The contractor was also found to be the main source of risk. The only exception is the risk that competitors will influence the progress of work (the provision of services). This means that the contractor is obliged to assess risks in advance and develop the necessary measures to eliminate them, since it is the contractor who is responsible for the possible materialization of these risks.

In this regard, it can be concluded that the implementation of preventive measures aimed at the elimination of 105 risks can be a criterion providing the possibility to assess the maturity of a contractor (performer, supplier) planning to develop a program within the IT project framework.

It should be noted that the relevance of this problem is also confirmed by the results of studies by Hochstetter J., Vairetti C., Cares C., Ojeda M.G. and Maldonado S. In their works, they examine the characteristics that determine the reliability of contractors involved in fulfilling IT orders for government needs and come to the conclusion that reliable contractors have a high level of maturity in terms of risk management (Hochstetter et al. 2021). Scientists argue that the higher the level of maturity of risk management, the more reliable the contractor, since, as a rule, there are no unforeseen circumstances in the process of fulfilling an IT order.

5. Discussion

Addison T. and Vallabh S. in their work, discuss the occurrence of 14 risks that can materialize in the process of implementing an IT project (Addison and Vallabh 2002). The list of these risks is presented in Table 8.

Table 8. List of current IT p	orojects' risks acco	rding to Addison	T. and Valla	abh S. studies results.
--------------------------------------	----------------------	------------------	--------------	-------------------------

№	Risk
Risk 1	Risk of unclear objectives
Risk 2	Risk of «unrealistic» project schedules and budgets
Risk 3	Risk that manager will not be interested in the successful completion of the project
Risk 4	Risk of a lack of senior management involvement
Risk 5	Risk of failure to gain user involvement
Risk 6	Risk of aclack of effective project management methodology
Risk 7	Risk of misunderstanding the requirements
Risk 8	The risk of overestimating the quality of the project or «gold platting»
Risk 9	Risk of continuous requirement changes
Risk 10	Risk of software functionality incorrect development
Risk 11	Risk of default by subcontractors
Risk 12	Risk of low productivity
Risk 13	Risk of introduction of new technology
Risk 14	Risk of not managing user expectations

Based on the risk analysis presented in Table 8, the following can be concluded:

- Addison T. and Vallabh S. risk list identifies the most dangerous risks for IT projects, the materialization of which can have a significant impact on the process of achieving project goals. However, the Nikolaenko V.S. risk list is of greater practical interest, as it captures not only dangerous risks for IT projects but also evaluates them, groups them, and establishes a causal relationship between them.
- There are no commercial or compliance risks in the risk lists of Addison T. and Vallabh
 S. According to the authors of this article, this is a significant omission, since the material damage of one compliance risk occurrence is on average \$12,000.
- The list developed by Addison T. and Vallabh S. contains 14 risks, which, according to the authors of this article, is insufficient. In particular, the authors of the article believe that leveling the risks presented in Table 8 cannot guarantee the successful achievement of project objectives since the list does not contain such dangerous risks as "the risk of changing the norms of the current legislation", "the risk of violating

the norms of the current legislation" and others, the materialization of which can completely shut down the work in the IT project.

Stevens K. J. and Fowell S. in their writings, note that about 11 risks can materialize in IT projects (Stevens and Fowell 2003). The list of these risks is presented in Table 9.

Table 9. List of current IT projects' risks according to Stevens K. J. и Fowell S. studies' results.

<u>№</u>	Risk
Risk 1	Risk of a lack of top management commitment to the project
Risk 2	Risk of failure to gain user commitment to the project
Risk 3	Risk of misunderstanding of requirements by the developers
Risk 4	Risk of a lack of adequate user involvement (absence) in the project
Risk 5	Risk of failure to manage end-user expectations with regard to the project's outcomes
Risk 6	Risk of changing the objectives of the project
Risk 7	Risk of a lack of required knowledge/skills in the project personnel
Risk 8	Risk of a lack of «frozen» requirements
Risk 9	Risk of introduction of new technology
Risk 10	Risk of insufficient/inappropriate staffing
Risk 11	Risk of conflict between project stakeholders

Based on the analysis of the risk list presented in Table 9, it can be concluded that Stevens K. J. and Fowell S. do not pay due attention to the group of compliance risks.

Sumner M. identifies 16 universal risks that can materialize during the implementation of an IT project (Sumner 2000). The list of these risks is presented in Table 10.

Table 10. List of current IT project risks according to Sumner M. research results.

<u></u>	Risk
Risk 1	Risk of failure to redesign business processes
Risk 2	Risk that the manager will not be interested in the successful completion of the project
Risk 3	Risk of a lack of appropriate workshops
Risk 4	Risk of key employees leaving the project
Risk 5	Risk of a lack of appropriate workshops
Risk 6	Risk that in fact the project will be much more complicated
Risk 7	Risk of failure to manage end-user expectations with regard to the project's outcomes
Risk 8	Risk of a lack of integration with other platforms
Risk 9	Lack of proper management control structure
Risk 10	Risk of a lack of internal expertise
Risk 11	Risk of a lack of a champion
Risk 12	Risk of a lack of a business analyst
Risk 13	Risk of reducing the quality of work
Risk 14	Risk of insufficient information in project documentation
Risk 15	Risk of a lack of standardization and discipline
Risk 16	Risk of ineffective communications

Analysis of the Sumner M. risk list shows that among the presented probable events, as well as in other cases, there is no group of compliance risks.

Based on the considered risk lists, it can be concluded that the authors of this article, unlike their predecessors, conducted a study for 45 compliance risks relevant to IT projects, assessed their probabilities and impacts, identified the sources of these risks, and also established causal relationships between them.

6. Conclusions

The results of the analysis of 105 risks relevant to IT projects made it possible to formulate a criterion for the management maturity of a contractor (performer, supplier) planning to develop a computer program within the framework of an IT project. Using this criterion allows contracting with a more mature contractor who can guarantee the successful achievement of project objectives. It also means that customers are not recommended to conclude contracts with a contractor (executor, supplier) for the creation of computer programs until the necessary preventive measures are taken to eliminate risks.

It should be noted that the list of 105 risks is universal, i.e., these risks can materialize in any IT project regardless of the scale, complexity, duration, type and methods of management. Special risks are not included in this list because they are unique and occur in private IT projects. In this regard, the presence of a mechanism for identifying, evaluating and impacting special risks on the side of the contractor (executor, supplier) may be an additional criterion to assess its managerial maturity.

In 18 subsequent works, the authors, taking into account the results obtained in this study, are posed to develop and present the concept of the contractor (performer, supplier) maturity model, which will allow for the identification of the best counterparties that guarantee the successful completion of IT projects.

Author Contributions: Conceptualization, V.N. and A.S.; methodology, V.N.; validation, V.N.; formal analysis, V.N. and A.S.; investigation, V.N.; resources, V.N. and A.S.; data curation, V.N.; writing—original draft preparation, V.N. and A.S.; writing—review and editing, V.N. and A.S.; visualization, V.N.; supervision, A.S.; project administration, A.S.; funding acquisition, A.S. All authors have read and agreed to the published version of the manuscript.

Funding: This research was funded by Ministry of Science and Higher Education; project FEWM-2023-0013.

Data Availability Statement: Not applicable.

Conflicts of Interest: The authors declare no conflict of interest.

References

Addison, Tom, and Seema Vallabh. 2002. Controlling Software Project Risks—An Empirical Study of Methods used by Experienced Project Managers. Paper presented at 2002 Annual Research Conference of the South African Institute of Computer Scientists and Information Technologists on Enablement through Technology, Gqeberha, South Africa, September 16–18; pp. 128–40.

Aven, Terje. 2012. The risk concept—Historical and recent development trends. *Reliability Engineering and System Safety* 99: 33–44. [CrossRef]

Backlund, Fredrick, Diana Chronéer, and Erik Sundqvist. 2014. Project Management Maturity Models—A Critical Review. A case study within Swedish engineering and construction organizations. *Procedia-Social and Behavioral Sciences* 119: 837–46. [CrossRef] Basel Committee. 2005. *Compliance and the Compliance Function in Banks*. Basel: Basel Committee on Banking Supervision.

Beer, Martina, Thomas Wolf, and Tirazheh Zare Garizy. 2015. Systemic risk in IT portfolios—An integrated quantification approach. Paper presented at International Conference on Information Systems: Exploring the Information Frontier, Fort Worth, TX, USA, December 13–16; pp. 1–18.

Brandas, Claudiu, Otniel Didraga, and Nicolae Aurelian Bibu. 2012. Study on risk approaches in software development project. *Informatica Economica* 16: 148–57.

Bushuyev, Sergey D., and Reinhard Friedrich Wagner. 2014. IPMA Delta[®] and IPMA Organisational Competence Baseline (OCB): New approaches in the field of project management maturity. *International Journal of Managing Projects in Business* 7: 1–12. [CrossRef] Card, Alan J., James R. Ward, and P. John Clarkson. 2012. Beyond FMEA: The structured what-if technique (SWIFT). *Healthcare Risk*

Manage 31: 23–29. [CrossRef]

Crawford, Kent. 2006. Project Management Maturity Model. New York: Auerbach Publications.

Cule, Pual, Roy Schmidt, Kalle Lyytinen, and Mark Keil. 2000. Strategies for Heading off Project Failure. *Information Systems Management* 17: 65–73. [CrossRef]

- De Bakker, Karel, Albert Boonstra, and Hans Wortmann. 2014. The Communicative Effect of Risk Identification on Project Success. *Project Organisation and Management* 6: 138–56. [CrossRef]
- ERP. 2017. Enterprise Risk Management. Integrating with Strategy and Performance. New York: Committee of Sponsoring Organizations of the Treadway Commission.
- Ewusi-Mensah, Kweku, and Zbigniew H. Przasnyski. 1991. On Information Systems Project Abandonment: An Exploratory Study of Organizational Practice. MIS Quarterly 15: 67–88. [CrossRef]
- Gładysz, Barbara, and Dorota Kuchta. 2022. Sustainable Metrics in Project Financial Risk Management. Sustainability 12: 4247. [CrossRef]
- Heemstra, Fred J., and Rob J. Kusters. 1996. Dealing with Risk: A Practical Approach. *Journal of Information Technology* 11: 333–46. [CrossRef]
- Hochstetter, Jorge, Carla Vairetti, Carlos Cares, Mauricio García Ojeda, and Sebastián Maldonado. 2021. A Transparency Maturity Model for Government Software Tenders. *IEEE Access* 9: 45668–82. [CrossRef]
- Hutabarat, Novalina, Teguh Raharjo, Bob Hardian, Agus Suhanto, and Andi Wahbi. 2021. PMMM Kenzner Questionnaire Validation for Project Management Maturity Level Assessment: One of the Largest Indonesia's State-Owned Banks. Paper presented at 2021 International Conference on Advanced Computer Science and Information Systems (ICACSIS), Depok, Indonesia, December 14; pp. 1–5.
- International Organization for Standardization (ISO). 2018. ISO 31000:2018 Risk Management—Guidelines. Geneva: International Organization for Standardization.
- Keil, Mark, Kambiz Saffarizadeh, and Wael Jabr. 2018. Update Assimilation in App Markets: Is There Such a Thing as Too Many Updates? Paper presented at Thirty Ninth International Conference on Information Systems, San Francisco, CA, USA, December 13–16; pp. 1–9.
- Lee, One-Ki Daniel, and Deepa Varghese Baby. 2013. Managing dynamic risks in global IT projects: Agile risk management using the principles of service-oriented architecture. *International Journal of Information Technology & Decision Making* 12: 1121–50.
- Luckmann, John Arthur. 2015. Positive risk management: Hidden wealth in surface mining. *The Journal of The Southem Africa Institute of Mining and Metallurgy* 115: 1027–34. [CrossRef]
- Martínez, Pablo, Isidro A. Pérez, María Luisa Sánchez, María de los Ángeles García, and Nuria Pardo. 2021. Wind Speed Analysis of Hurricane Sandy. 2021. Wind Speed Analysis of Hurricane Sandy. Atmosphere 12: 1480. [CrossRef]
- Merna, Tony, and Faisal F. Al-Thani. 2008. Corporate Risk Management. New York: John Wiley & Sons, Ltd.
- Mishra, Anant, Sidhartha Das, and James Murray. 2014. Managing Risk in Government Information Technology Projects: Does Process Maturity Matter? *Production and Operations Management* 24: 365–68. [CrossRef]
- Nikolaenko, Valentin S. 2016. Implementation of Risk Management in IT projects. Public Administration. E-Journal 54: 63–88.
- Nikolaenko, Valentin S. 2018a. Negative and Positive Risks in IT projects. Moscow University Bulletin. Series 21. *Public Administration* 3: 91–124.
- Nikolaenko, Valentin S. 2018b. Risk, risk management and uncertainty: Clarifying concepts. Public Administration. *E-Journal* 81: 91–119. [CrossRef]
- Nikolaenko, Valentin S. 2022. With the hope of taking a risk. A new approach to project management is proposed. *Search* 30–31: 4–5. O'Neill, D. 2018. The Way Forward: A Strategy for Harmonizing Agile and CMMI. CrossTalk. *The Journal of Defense Software Engineering* 29: 4–9.
- Odeh, Ammar, Ammar El-Hassan, Ismail Keshta, and Tareq AlHajahjeh. 2021. A Model for Understanding Project Requirements based on CMMI Specifications. Paper presented at 7th International Conference on Engineering and Emerging Technologies (ICEET), Istanbul, Turkey, October 27–28; pp. 1–6.
- Paladino, Bob, Larry Cuy, and Mark L. Frigo. 2009. Missed opportunities in performance and enterprise risk management. *Journal of Corporate Accounting & Finance* 20: 43–51.
- Perez-Apaza, Fernando, Andre Ramírez-Valenzuela, and Juan D. Perez-Apaza. 2021. The Toyota Kata methodology for managing the maturity level pf Last Planner[®] System. Paper presented at 29th Annual Conference of the International Group for Lean Construction (IGLC29), Lima, Perú, July 12–18; pp. 514–23.
- Petroșanu, Dana-Mihaela, Alexandru Pîrjan, George Căruţaşu, Alexandru Tăbuşcă, Daniela-Lenuţa Zirra, and Alexandra Perju-Mitran. 2022. E-Commerce Sales Revenues Forecasting by Means of Dynamically Designing, Developing and Validating a Directed Acyclic Graph (DAG) Network for Deep Learning. *Electronics* 11: 2940. [CrossRef]
- Phan, Dien, Douglas Vogel, and Jay Nunamaker. 1998. The Search for Perfect Project Management. Computerworld 22: 95-100.
- Phelps, Robert. 1996. Risk Management and Agency Theory in IS Projects: An Exploratory Study. *Journal of Information Technology* 11: 297–307.
- PMBOK Guide®. 2017. Project Management Body of Knowledge, Guide, 6th ed.Newtown Square: Project Management Institute.
- Powell, Philip L., and Jonathan H. Klein. 1996. Risk Management for Information Systems Development. *Journal of Information Technology* 11: 309–19. [CrossRef]
- Ropponen, Janne, and Kalle Lyytinen. 2000. Components of Software Development Risk: How to Address Them? *IEEE Transactions on Software Engineering* 26: 98–111. [CrossRef]

Sahu, Rekhraj, Bhuneshwar Choudhuri, and Shravan Yadav. 2022. Usages of six sigma in library services. Paper presented at Conference: Library as a Medium of Communication. Available online: https://www.researchgate.net/publication/364011786_Usages_of_six_sigma_in_library_services (accessed on 20 November 2022).

Shirinkina, Elena, Alsu Kuramshina, Nadezhda Antonova, and Oleg Kravets. 2022. Multi-aspect model for lean manufacturing implementation. Paper presented at II International Scientific Conference on Advances in Science, Engineering and Digital Education: (Asedu-II 2021), Krasnoyarsk, Russia, October 28.

Sidorov, Anatoly, and Pavel Senchenko. 2020. Regional Digital Economy: Assessment of Development Levels. *Mathematics* 8: 2143. [CrossRef]

Stevens, Kenneth, and Sue Fowell. 2003. Perspective on E-Business Software Project Risk. Paper presented at 7th Pacific Asia Conference on Information Systems, Adelaide, Australia, July 10–13; pp. 95–107.

Sumner, Mary. 2000. Risk factors in enterprise-wide/ERP projects. *Journal of Information Technology* 15: 317–27. [CrossRef]

The Standish Group. 2014. The CHAOS Manifesto. West Yarmouth: The Standish Group.

Vujovic, Vuk, Nebojša Denić, Vesna Stevanović, Mališa Stevanović, Jelena Stojanović, Yan Cao, Yasir Alhammadi, Kittisak Jermsittiparsert, Hiep Van Le, Karzan Wakil, and et al. 2020. Project planning and risk management as a success factor for IT project in agricultural schools in Serbia. *Technology in Society* 63: 101371. [CrossRef]

Wiegers, Karl, and Joy Beatty. 2013. Software Requirements. Redmond: Microsoft Press.

Wijayanti, Dewayani Nur, Tatan Sukwika, and Soehatman Ramli. 2022. Analisis Insiden Fatality Akibat Covid-19 Menggunakan Metode 5 Why, SCAT, BowTie, dan ISM. *Jurnal Migasian* 6: 84–92. [CrossRef]

Disclaimer/Publisher's Note: The statements, opinions and data contained in all publications are solely those of the individual author(s) and contributor(s) and not of MDPI and/or the editor(s). MDPI and/or the editor(s) disclaim responsibility for any injury to people or property resulting from any ideas, methods, instructions or products referred to in the content.