

MDPI

Article

Social Networks Marketing, Value Co-Creation, and Consumer Purchase Behavior: Combining PLS-SEM and NCA

Farzin Arbabi ¹, Seyed Mohammad Khansari ², Aidin Salamzadeh ³, Abbas Gholampour ⁴, Pejman Ebrahimi ^{5,*} and Maria Fekete-Farkas ⁶

- Department of Economics, Central Tehran Branch, Islamic Azad University, Tehran 1955847781, Iran
- Department of Economics, Faculty of Administrative Sciences and Economics, Shahid Ashrafi Esfahani University, Isfahan 4999981799, Iran
- Department of Business Management, Faculty of Management, University of Tehran, Tehran 141556311, Iran
- The Innovation and Entrepreneurship Research Lab, London EC4N 7TW, UK
- Doctoral School of Economic and Regional Sciences, Hungarian University of Agriculture and Life Sciences (MATE), 2100 Gödöllő, Hungary
- Institute of Agricultural and Food Economics, Hungarian University of Agriculture and Life Sciences (MATE), 2100 Gödöllő, Hungary
- * Correspondence: ebrahimi.pejman@stud.uni-mate.hu

Abstract: Given the mediating role of value co-creation, this paper tries to demonstrate how social network marketing (SNM) could influence consumer purchase behavior (CPB). The proposed hypotheses are empirically tested in this study using a PLS-SEM and Necessary Condition Analysis (NCA) method combination. The novel methodology adopted in this study includes the use of NCA, IPMA matrix, permutation test, CTA, and FIMIX. The assessment of the outer model, the inner model, the NCA matrix, and the IPMA matrix are the four steps that the paper takes. Instagram users with prior experience making purchases online made up the statistical population of the study. Four hundred twenty-seven questionnaires were analyzed by SmartPLS3 software. Based on the findings, SNM positively and significantly influenced economic, enjoyment, and relational values. Furthermore, these three types of values significantly and directly influenced CPB. For CPB, the model accounted for 73.8% of the variance. The model had high predictive power because it outperformed the PLS-SEM benchmark for all of the target construct's indicators in terms of root mean square error (RMSE). According to the NCA's findings, SNM, economic, recreational, and relational values are necessary conditions for CPB that are meaningful ($d \ge 0.1$) and significant (p < 0.05). Four prerequisites must be met for CPB to reach a 50% level: relational value at no less than 8.3%, enjoyment value at no less than 16.7%, economic value at no less than 33.3%, and SNM at no less than 31.1%. The highest importance score for SNM is shown to be 0.738, which means that if Instagram channels improve their SNM performance by one unit point, their overall SNM will also improve by 0.738.

Keywords: social media; social networks marketing; value co-creation; consumer purchase behavior; Instagram



Citation: Arbabi, Farzin, Seyed Mohammad Khansari, Aidin Salamzadeh, Abbas Gholampour, Pejman Ebrahimi, and Maria Fekete-Farkas. 2022. Social Networks Marketing, Value Co-Creation, and Consumer Purchase Behavior: Combining PLS-SEM and NCA. *Journal of Risk and Financial Management* 15: 440. https://doi.org/10.3390/jrfm15100440

Academic Editor: Cristina Raluca Gh. Popescu

Received: 24 August 2022 Accepted: 23 September 2022 Published: 28 September 2022

Publisher's Note: MDPI stays neutral with regard to jurisdictional claims in published maps and institutional affiliations.



Copyright: © 2022 by the authors. Licensee MDPI, Basel, Switzerland. This article is an open access article distributed under the terms and conditions of the Creative Commons Attribution (CC BY) license (https://creativecommons.org/licenses/by/4.0/).

1. Introduction

Marketing science has been witnessing significant changes because of the birth of social networks (Tang et al. 2019). Social networks have modified the rules of the game, and new formal and informal institutions have been presented. New threats and opportunities have been presented by the institutions to enhance marketing tools and inform, encourage, and persuade consumers to alter their purchase behavior (Ebrahimi et al. 2020; Salem and Salem 2021).

Recently, the business world has experienced the accelerated transition from brick-and-mortar to click-and-mortar business models due to technological trends, such as modern

digital technologies leading to modified CPB (Naresh and Reddy 2019). These changes have influenced the status of SNM as a novel, developing, important, and underexplored boundary, attracting the attention of marketing experts, researchers, practitioners, and policymakers.

Utilizing various social media platforms, users interact with ease in this technological environment (Alves et al. 2016). The platforms have also facilitated the exchange of information between them (Salamzadeh et al. 2019), and have decreased information asymmetry in several developing markets. In addition, time and location impose no limitations for firm-consumer interactions (Carr et al. 2015), and the communications in social networks are two-way communications that are done effectively and efficiently compared to traditional one-way communications (Farook and Abeysekara 2016). On the contrary, it is simple to use the features of social media platforms to facilitate the application of new means to achieve new goals (Gustafsson and Khan 2017). However, the widespread use of social media platforms has influenced the actions of consumers (Parker and Brennan 2020). Then, social networks marketing attracted the attention of experts interested in exploiting various opportunities and conducting research in this field (Sheth and Kellstadt 2021).

Furthermore, widespread social media use practically modified the SNM approach for firms trying to influence CPB (Akar and Dalgic 2018; Salamzadeh and Markovic 2018). Generally, individuals spending significant time on social media platforms are exposed to hundreds of advertisements and marketing campaigns (Zhu and Chen 2015; Harris et al. 2019). Consequently, for monetizing their investments, discovering, assessing, and exploiting such opportunities should be learnt by firms. Moreover, they must improve their knowledge of social media and SNM, and they should gather data on users' interactions on such media platforms and on how SNM could influence the meeting of their key performance indicators (KPIs) (Dwivedi et al. 2021).

It is believed that economic, enjoyment, and relational values are created through SNM methods by consumers' engagement with firms (Khajeheian and Ebrahimi 2021; Horn et al. 2015; Sheth 2018). Moreover, through SNM firms will be capable of laying the foundation for consumers to communicate their ideas, make recommendations, and contribute to value co-creation in those firms (Pitafi et al. 2020). Thus, consumers' contribution to firms' value creation processes is boosted, the chance of changing CPB is increased, and sales key performance indicators are enhanced (Keegan and Rowley 2017). Consequently, value co-creation may influence CPB.

So continuous advances in technology, linked to globalization, changes in buying habits, and consumers' revised behaviors, have made it more difficult for firms to differentiate themselves from competitors in saturated markets. This new economic and social framework demands a rethinking of the role of marketing in the value creation process (Kotler et al. 2019). As a result of this paradigm shift, companies must stop focusing solely on increasing their internal efficiency and instead seek to develop external resources in their search for value co-creation with consumers (Prahalad and Ramaswamy 2004).

Despite the focus on social media leverage, start-ups and small businesses often suffer from a lack of understanding and knowledge of the utilization of social media tools (Fischer and Reuber 2011). Although substantial research points to successful strategies and the key features of social media to manage businesses in the current age of value co-creation, research is still scarce regarding how small businesses and start-ups can better utilize social media and user participation. Further, few companies have achieved viable results, as many have faced challenges in creating strategies to tap social media's potential. Many companies have also struggled to adapt to an environment requiring more open and collaborative relationships (Kaplan and Haenlein 2010).

Hence, this paper tries to show how SNM could influence CPB (Poulis et al. 2018) given the reconciling role of value co-creation (Moghadamzadeh et al. 2020). Scholars have studied this relationship during the last decade, but this research presents a more detailed view by covering several value co-creation kinds and their influence on CPB. The authors

try to show if SNM could positively affect CPB and if this could happen through value co-creation. Research on this topic is scarce. Then, the literature is reviewed, and some hypotheses are made accordingly. Clarification of the research methodology is followed by an introduction of the findings. Finally, some practical implications, future research recommendations, research limitations, and concluding remarks are provided.

2. Literature Review

Businesses should consider social media influencers as one of the ways to market their products and services in the current challenging times, where many of the activities of businesses are shifting to online platforms (Koay et al. 2021). Olanrewaju et al. (2020) emphasize the significance of social media usage for the development of digital businesses (Franco-Riquelme and Rubalcaba 2021). Managers have used social media to advertise their goods and services and make sure that potential customers are chosen during the screening process (Aggarwal and Singh 2013). Thus, among the most significant and valuable e-business models that are currently emerging in today's world are digital platforms (Saberian et al. 2020). The continuation intention theory is one of the social media usage theories.

The goal of continuation intention is to determine users' intentions to continue using a particular technology or system by analyzing their post-adoption behavior (J.-H. Park 2014). Adoption is a crucial step toward the initial success of social networking sites (SNS), according to Bhattacherjee (2001), but long-term success depends on an SNS user's continued use (Sibona et al. 2017).

The Technology Continuity Theory is an additional social media usage theory. The Technology Continuance Theory (TCT), which forecasts whether users intend to continue using a technology or not, was first developed by Liao et al. (2009). The TCT was recommended as a more effective model for evaluating an information system's continuity intention over its entire life cycle of acceptance (Khayer and Bao 2019). This theory was created by combining three widely used information system models, including the expectation-confirmation model, the technology acceptance model, and the cognitive model, in order to predict how innovative technologies will be used over the long term with respect to their applicability and descriptive power (Liao et al. 2009).

New financial technologies (Fintech) are being introduced as a result of society's digital transformation for use in payments, fund transfers, and other financial transactions. These financial transactions are processed using highly technical mechanisms that include hardware, software, APIs, cryptography, and network protocols (Nikkel 2020). Social media play a significant role in fintech. Because some users of these services shared positive testimonials on social media, which may have piqued people's interest in using this technology (Buchak et al. 2018). On the other hand, some misinformation that circulated via social media may have scared some people away from using these technologies, especially financial ones (Piscicelli et al. 2015). The widespread use of Instagram as a platform can greatly aid the advancement of this technology. Followers are more likely to view Instagram influencers as attractive and reliable when they perceive their social media marketing activities favorably (Koay et al. 2021).

One of the key phases of the consumer decision-making process is the information search. When a need is identified, consumers look for information about the goods or services that can meet it (T. Park 2020). New methods of looking for and obtaining information on the wide range of goods and services available have been made possible by the social media revolution. It has made it possible for customers to communicate with one another about brands quickly and easily (Powers et al. 2012). Most people believe that content created by Internet users, who are also consumers, is free from commercial influences (Bronner and De Hoog 2010). Due to their trust, consumers turn to forums, blogs, and other unbiased social media platforms to gather data for making decisions (Powers et al. 2012).

2.1. SNM and Value Co-Creation (VCC)

SNM behavior is rapidly evolving, but most experts have yet to agree on a comprehensive definition (Ibrahim et al. 2020). Some researchers define it simply as using social media platforms for marketing; however, some scholars have defined it differently by focusing on many aspects of this phenomenon, including but not limited to (Agichtein et al. 2008; Kim and Ko 2010, 2012; Naaman et al. 2011; Wang et al. 2019):

- Entertainment: the experience of using social media is what leads to play and fun;
- Interaction: it is mutual or reciprocal action through which the parties can affect each another;
- Trendiness: By giving customers the most recent information on the newest trends, it is a social media tool for grabbing attention;
- Customization: Giving customers the option to design and customize products is an
 efficient way for businesses to increase customer interactions;
- Word of mouth: It is described as "the believability of the product position information contained in a brand, which depends on the willingness and stability of firms to deliver what they promise".

Two general approaches have been introduced toward SNM: promotional and relational approaches (Ibrahim et al. 2020). The first approach focuses on promoting a firm and its products, and the second approach focuses on using social media as a communication tool for marketing. The aforementioned definition of SNM is an inclusive one involving both approaches (Aji et al. 2020; Khan et al. 2019) and this definition in this study.

SNM behavior are capable of positively influencing value co-creation by persuading the consumers towards firms' value creation logic (Sijabat et al. 2020). Cheung et al. (2020) show that effective social media marketing strategies lead to the strengthening of value co-creation. Consumers are entertained on social media platforms, obtain customized services, interrelate with firms and other consumers, endorse the firm by word of mouth, and finally become a part of the social media trends; thus, they could be a part of value creation processes of the firm and thus co-create value. Such co-created values could be comprehensive (Akar and Dalgic 2018). Social media platforms have gone digital, allowing users to interact more with brands, learn more about goods and services, and participate in the value creation process (Aluri et al. 2015; Chathoth et al. 2014). Social media is crucial in this regard for enhancing customer value co-creation (Martini et al. 2012).

However, in this study, three types of value co-creation have been used: economic, enjoyable, and relational value co-creation. Value can be classified as intrinsic (the first two types) or extrinsic (the third type) (Khajeheian and Ebrahimi 2021). Economic value is linked to the products' and services' economic outcomes, such as the cost and benefit of rendering high-quality and customized services and providing consumers with more control. Additionally, relational value is concerned with the value derived from the emotional or personal connections between service providers and their clients. However, enjoyment value relates to intrinsic advantages or psychological prizes in the consumption experience (Chen and Wang 2016). Consequently, this study uses these three types of co-created values to cover both intrinsic and extrinsic values created by consumers.

SNM practices try to persuade possible clients to buy a firm's products or services or encourage previous consumers to return. Thus, such behavior aims to create value, chiefly through value co-creation techniques, engaging consumers with SNM behavior. Some investigations show that this value co-creation is mainly economic (Casais and Sousa 2019; Secundo et al. 2020; Zhang et al. 2015). Determining whether SNM can influence the co-creation of economic value on social media platforms is the goal of this study.

Hypothesis H1. *SNM* is capable of having a positive effect on economic value co-creation on social media platforms.

SNM may have an impact on enjoyment value co-creation on social media platforms in addition to economic value co-creation. That is, SNM could provide intrinsic benefits

or psychological rewards for consumers. For example, Bianchi (2021) reported that internet services are capable of boosting elderly well-being. (Khajeheian and Ebrahimi 2021) believed that there is a link between media branding—as a part of SNM—and enjoyment value co-creation. There is little research on this connection, though. As a result, the following theory is proposed.

Hypothesis H2. *SNM* has the power to influence the co-creation of entertainment value on social media platforms in a positive way.

SNM may also affect the co-creation of relational value. This relates to the value that is produced by the interpersonal or emotional connections that service providers and their clients have (Lund et al. 2020). Since the SNM framework is based on the networking philosophy, we could think that such kind of value co-creation is an eminent consequence of SNM (Plé 2017). Relational or emotional links might be created between service providers and consumers, bringing about value co-creation. The literature on social commerce mainly focused on such a relationship indirectly (Zhang et al. 2020); nonetheless, this paper overtly studies this link. Therefore, the following hypothesis is made.

Hypothesis H3. *SNM* is capable of positively influencing relational value co-creation on social media platforms.

2.2. Value Co-Creation and CPB

The relationship between CPB and value co-creation has been studied in earlier studies. Social media platforms were the main focus of the majority of these investigations. For example, Poulis et al. (2018) believed that firms are obliged to produce content for enhancing value co-creation and, consequently, modifying CPB. According to some research, value co-creation behavior could significantly influence CPB (Bijmolt et al. 2010; Foroudi et al. 2020; Jaakkola and Alexander 2014; Joshi and Rahman 2015; Nambisan and Baron 2009). It is expected that the studies in this area pay attention to economic value co-creation only because it can be measured more easily measurable, and a majority of the firms consider such kind of value co-creation in their key performance indicators (Dang et al. 2020). Kennedy et al. (2017) asserts that further investigation is still required to determine the positive effects of each co-creation component on purchase intention, despite prior research to the contrary.

They merely paid regular attention to SNM, but Arora et al. (2019) and Weismueller et al. (2020) reported that effect on social media platforms. This study attempted to demonstrate whether this is the case on Iranian social media platforms. Given that it addresses the SNM as well as social media marketing, this strategy is more all-encompassing. So, the following hypothesis is put forth.

Hypothesis H4. *Co-creation of economic value has the potential to have a positive impact on CPB on social media platforms.*

Moreover, enjoyment value co-creation that addresses several intrinsic benefits, as well as many kinds of psychological rewards in the consumption experience, is a vital issue that might influence consumers purchase performance; however, studies on this issue are scarce (Bu et al. 2020; Chen and Wang 2016). The consumers' intense engagement in enjoyment value co-creation means that they would alter their purchase performance (Khajeheian and Ebrahimi 2021; Mashhadizadeh and Saedi 2020), and this is eased on social media platforms by offering a productive ground for enjoyment value co-creation (Al Halbusi et al. 2020). Consequently, the following hypothesis is made to show if this is the case on Iranian social media platforms.

Hypothesis H5. Co-creation of enjoyment value has the power to influence CPB in a positive way on social media platforms.

The study of relational value co-creation is completed by taking behavioral approaches into consideration (Baumann and Meunier-FitzHugh 2014). This type of value co-creation is thought to be a crucial component of the value co-creation logic on social media platforms because users who become consumers may easily and without time constraints generate relational or emotional links with suppliers (Dolan et al. 2019; Lund et al. 2020). In order to demonstrate whether relational value co-creation can positively influence CPB on Iranian social media platforms, the following hypothesis is made.

Hypothesis H6. Co-creation of relational values has the power to influence CPB on social media platforms for the better.

3. Methodology

3.1. Research Framework

Companies have been known to utilize social media to create new business opportunities and strategic management practices, while improving organizational effectiveness by reconfiguring their existing business resources and practices (Ngai et al. 2015). They can co-create value and collaborate with its users through active fan participation in diverse activities, such as developing new products, upgrading its existing content, and participating in social media marketing campaigns (Perlberg 2015; Williams 2017). Lin et al. (2018) state that Brands can use social media platforms to share their latest news and products with consumers, inviting them to share their positive experiences with the brand, to provide suggestions for improvements, and to share their ideas about new product development. This facilitates value co-creation by arousing consumers' interests in reading information about the brand, driving their intention to interact with brands on the topics of their personal interest (Lin et al. 2018). Ferm and Thaichon (2021) show that social media usage intensity influenced co-creation behaviors. Additionally, Zhang et al. (2020) found intensiveness of social media usage to be a significant factor in co-creation as a predictor of innovation.

Based on Vega-Vazquez et al. (2013) value co-creation significantly affects attitudinal loyalty and also behavioral loyalty that are post-purchase phenomena. Kunja and Acharyulu (2018) state that eWOM significantly influences consumer purchase intention through value co-creation (Kunja and Acharyulu 2018).

As discussed above, this research investigates the likely influence of SNM on triadic value co-creation logic, i.e., economic, enjoyment, and relational values (Khajeheian and Ebrahimi 2021). This essay aims to demonstrate the potential impact of these CPB value co-creations on Iranian social media platforms (Foroudi et al. 2020; Joshi and Rahman 2015). Furthermore, age is regarded as a control variable in this study because it can reveal interesting results in this context and aid in determining which of affordability, reputation, and patient safety climate is superior (Figure 1).

3.2. Research Methods

The questionnaire asks questions regarding the measurement models for our constructs' items. All metrics have been changed from earlier studies. Prior to the test, the questions' clarity was checked.

A 5-point Likert scale with the options "strongly disagree = 1" and "strongly agree = 5" was used for the 27 items. Three items originally created by Shim and Eastlick (1998), Homer and Kahle (1988), and Kim et al. (2002) were modified for use in Kim et al.'s study to measure CPB (1988). Meanwhile, 18 items modified from a study by Kim and Ko (2010) were used to measure SNM dimensions. Nine items—three for each of enjoyment value, economic value, and relational value—were modified from a study by Khajeheian and Ebrahimi (2021), originally created by Chen and Wang (2016). To verify the content validity of the questionnaire, the ICC coefficient was checked for consistency and complete agreement. In statistics, the intraclass correlation, or the intraclass correlation coefficient, is a descriptive statistic that can be used when quantitative measurements are made on units

SNM Value co-creation Moderating variable: Gender Entertainment Economic value Customization H4 H1 H2 H5 Consumer purchase behavior Interaction Enjoyment value H3 H6 Word of Mouth Relational Value Trend

that are organized into groups. It describes how strongly units in the same group resemble each other (Ebrahimi et al. 2022b).

Figure 1. Research framework (source: authors' elaboration).

Users who had made online purchases on the Instagram platform were included in the study's statistical population. Through the Instagram platform, a link to the online survey was distributed to respondents. Online links were posted and shared on Instagram in order to get the desired response from respondents. Various channels on Instagram were used to share the questionnaires.

The PLS-SEM method does not use randomization to determine the minimum sample size. Bootstrapping techniques are used to run PLS-SEM models with small sample sizes, but the sample size has a significant impact on the models' results and precision (Hair et al. 2021). Therefore, the PLS-SEM models' features were used to determine the ideal sample size using the SPSS Sample Power Sampling program. The multivariate regression model with the most variables had three when a 95% confidence level, a 0.95 power of increment, and a 0.05 R-squared increment were taken into account. The research model resulted in a minimum sample size of 331. Data was continuously collected in order to produce more questionnaires, increasing the validity of sampling and obtaining more information about Instagram. Lastly, the analysis included 427 completed questionnaires. A pilot study was conducted before the official data collection process to confirm the validity and reliability of the content from the sample size of 25. From November 2020 to February 2021, data was gathered.

The data for this study were collected using a convenience sampling method. At the same time, this method is frequently applied to eliminate bias in quantitative studies. Additionally, we used the common method bias (CMB) test (Podsakoff and Organ 1986). Seven variables were used in Harman's single-factor analysis to guarantee that CMB was not present in the collected data. Then, each factor was loaded into just one factor. The analysis reveals that the newly created factor accounts for 47.25% of the variance, which is less than the required amount of 50%. Consequently, there were no issues with the CMB in the data that was gathered.

Men and women made up, respectively, 41.7% and 58.3% of the respondents in the research sample. The age range of 23 to 37 years was represented by the largest percentage of respondents (50.1%). Furthermore, 45.7% of the respondents had a bachelor's degree, indicating that the majority of respondents had high levels of education. Along with being instructed to answer the questions honestly and loyally, respondents were also instructed to take into account Instagram's current state. The majority of respondents (34.2%) spent more than 3 h per day on various Instagram pages. Table 1 provides a description of the respondents' demographic data.

Table 1. Demographic attributes.

Respondent	(N=4)	27)	
Attributes	Distribution	Frequency	Percent
Gender	Male	178	41.7
	Female	249	58.3
Age	22 and under 22 years old	112	26.2
, and the second	23 to 37 years old	214	50.1
	38 to 50 years old	81	19
	51 years old and up	20	4.7
Education	Diploma and below diploma	14	33.3
	Associate degree	152	8.4
	Bachelor degree		45.7
	Master degree	134	10.8
	PhD	44	1.9
Time on Instagram (Daily average)	Less than 1 h	93	21.8
	1 to 2 h	111	26
	2 to 3 h	77	18
	More than 3 h	146	34.2

4. Result

The partial least squares structural equation modeling (PLS-SEM) approach was used for the model estimation (Hair et al. 2021). When dealing with complex models, irregular data, and small samples, PLS-SEM provides sufficient features (Shmueli et al. 2019). Measurement models were assessed by SmartPLS 3 (version 3.3.2). Software known as SmartPLS 3 (version 3.3.2) was used to evaluate measurement models (Ringle et al. 2015). Both reflective and formative measurement models can be used with PLS-SEM (Hair et al. 2017). CTA analysis was used to verify reflective measurement models (*p*-value > 0.05) (Gholampour et al. 2020; Hair et al. 2017, 2019; Janavi et al. 2021). Reflective measurement models were therefore taken into consideration for the assessments.

For running an IPMA, PLS-SEM offers fixed latent variable scores. The latter compares the average latent variable scores of the predictors with the structural model's overall impact on a predictor variable (Hair et al. 2019; Ringle and Sarstedt 2016). The variances in CPB (M = 3.631, SD = 1.017), SNM (M = 3.647, SD = 0.920), economic value (M = 3.797, SD = 0.952), enjoyment value (M = 3.540, SD = 1.059), and relational value (M = 3.708, SD = 1.035) were significant, indicating that members of this sample were significantly different and they understood the significance of CPB by taking value co-creation and SNM into consideration. Therefore, the sample was appropriate to test our hypotheses.

4.1. Evaluation of Measurement Models

All Cronbach values, CR values, and rho A values were higher than the threshold of 0.7, as shown in Table 2, demonstrating internal consistency and reliability (Chaouali et al. 2020; Ebrahimi et al. 2021b, 2022a; Hair et al. 2021; Moghadamzadeh et al. 2020; Sanchez 2013). All of the outer loading values exceeded the 0.7 thresholds (Henseler et al. 2015; Hair et al. 2021; Sarkar et al. 2020), and the AVE scores exceeded the cutoff point of 0.50, demonstrating the internal consistency of the measurement model (Hair et al. 2019; Sarstedt et al. 2019). The measurement model's convergent validity was also demonstrated by the AVE and outer loading values (Roshandel-Arbatani et al. 2019; Nunkoo et al. 2020). It was

attempted to confirm that collinearity was not a serious problem before conducting the analysis (Sarstedt et al. 2019).

Table 2. Measurement models, convergent validity, and reliability.

Variables and Items	Outer Loadings	VIF
CPB (AVE = 0.657, C. alpha = 0.739, Rho_A = 0.749, CR = 0.852)		
CPB 1: Many users perform online shopping following Instagram advertisements.	0.757	1.352
CPB 2: I am loyal to some brands because of Instagram's advertisements.	0.842	1.535
CPB 3: My top choices for repeat purchases come from previously purchased brands.	0.830	1.604
Value co-creation		
Economic value (AVE = 0.710 , C. alpha = 0.800 , Rho_A = 0.826 , CR = 0.880)		
ECO 1: The Instagram platform's analysis of user comments provides information with a	0.797	1.780
positive economic impact.		
ECO 2: Instagram user participation results in financial gain through coupons, tickets, and other price reductions.	0.874	2.057
ECO 3: The cost of finding the right articles for other users on Instagram is reduced thanks to		
user contributions.	0.855	1.554
Enjoyment value (AVE = 0.748, C. alpha = 0.832, Rho_A = 0.841, CR = 0.899)		
ENJ 1: Instagram users enjoy reading other users' posts.	0.861	1.957
ENJ 2: Other users find it enjoyable to read various comments.	0.843	1.806
ENJ 3: Other users enjoy reading the suggested articles and posts on Instagram.	0.890	2.014
Relational value (AVE = 0.639, C. alpha = 0.726, Rho_A = 0.758, CR = 0.841)		
REL 1: Instagram users can connect with new authors, influencers, and deserving individuals.	0.832	1.323
REL 2: Instagram is used to form new friendships.	0.807	1.687
REL 3: Instagram users can adjust costs and discover new ways to live economically.	0.757	1.490
SNM (AVE = 0.566, C. alpha = 0.954, Rho_A = 0.958, CR = 0.959)		
Entertainment (AVE = 0.624 , C. alpha = 0.801 , Rho_A = 0.810 , CR = 0.869)		
ENT 1: Instagram is thought to have thought-provoking content.	0.761	1.711
ENT 2: Instagram is fun to use.	0.814	1.746
ENT 3: Instagram is a fun way to gather information about companies and products.	0.799	1.774
ENT 4: Instagram is a quick way to pass time.	0.783	1.443
Customization (AVE = 0.654 , C. alpha = 0.864 , Rho_A = 0.875 , CR = 0.903)		
CUS 1: You can search for specialized information on Instagram.	0.716	1.558
CUS 2: Instagram provides tailored services.	0.900	2.761
CUS 3: Users' preferred data can be found on Instagram's sparkling feed.	0.894	2.048
CUS 4: Instagram is simple to use.	0.709 0.802	2.575 3.017
CUS 5: Everyone is using Instagram.	0.802	3.017
Interaction (AVE = 0.718 , C. alpha = 0.868 , Rho_A = 0.883 , CR = 0.910)	0.065	2 407
INT 1: Sharing opinions on Instagram is simple.	0.865	2.487
INT 2: It's simple to converse with other users on Instagram and exchange ideas.	0.924 0.739	3.724 1.869
INT 3: Instagram makes it simple to engage in two-way communication. INT 4: It is simple to share data with others through Instagram.	0.739	2.127
1 0 0	0.030	2.12/
Word of mouth ($AVE = 0.712$, C . $alpha = 0.797$, $Rho_A = 0.807$, $CR = 0.881$) WOM 1: I enjoy informing my friends about companies, goods, or services on Instagram.	0.818	1.542
WOM 2: I enjoy informing my friends about companies, goods, or services on instagram. WOM 2: I enjoy posting Instagram content to my page, blog, or microblog.	0.896	2.153
WOM 3: I enjoy posting instagram content to my page, blog, or interoblog. WOM 3: I enjoy talking to my friends about the products, brands, or services I've used from		
Instagram.	0.815	1.791
Trend (AVE = 0.892, C. alpha = 0.879, Rho_A = 0.879, CR = 0.943)		
TRE 1: Using Instagram, it is a leading branding strategy.	0.943	2.598
TRE 2: Instagram posts are current.	0.946	2.598

Notes: SNM, Social network marketing; CPB, Consumer purchase behavior; Average of Variance Extracted (AVE), Cronbach's alpha (C. alpha), and reliability indices Rho A and Rho A for each construct; Composite Reliability, or CR; Variance Inflation Factor at the item level, or VIF.

Assessment of the complete VIFs (for all the items). The VIF values were below the cutoff of 5, showing that collinearity is not a problem (Soleimani et al. 2022). In contrast, values below 3 are regarded as ideal (Hair et al. 2021; Sarstedt et al. 2019; Ebrahimi et al. 2022b). Table 2 displays the outcomes of the values for the outer VIFs. We assessed the discriminant validity using the correlations' heterotrait-monotrait ratio (HTMT), in accordance with the studies by Hair et al. (2017) and Henseler et al. (2015). (Table 3). The measurement model's discriminant validity was reached when all of the HTMT ratios were below 0.85.

Table 3. Heterotrait-Monotrait Ratio (HTMT).

Construct	1	2	3	4	5
СРВ					
Economic value	0.699				
Enjoyment value	0.772	0.827			
Relational value	0.768	0.845	0.828		
SNM	0.636	0.798	0.0.635	0.816	

Notes: SNM, Social network marketing; CPB, Consumer purchase behavior.

4.2. Structural Model Assessment

Outlier data were studied before the hypotheses were tested in order to produce better and more accurate results. For testing unobserved population heterogeneity and performing a robustness analysis on PLS-SEM, the FIMIX approach was used. Actually, FIMIX-PLS is primarily useful in this regard by establishing model selection criteria that make it possible to choose how many data segments should be reserved (Hair et al. 2016). The value of EN in this study is 0.869, which is a positive and acceptable value, making it one of the best criteria for this objective (Ebrahimi et al. 2022a; Hair et al. 2017; Ramaswami et al. 1993). Table 4 gives data on the structural model and its significance; this paper used the percentile bootstrapping procedure with 1000 subsamples and reported the 95% confidence intervals. SNM had a significant directly influenced the economic value ($\beta = 0.712$, CI = [0.661; 0.758]). Accordingly, H1 is supported. SNM positively and significantly influenced the enjoyment value ($\beta = 0.840$, CI = 0.813; 0.866]). Therefore, H2 is supported as well. SNM positively and significantly influenced relational value ($\beta = 0.792$, CI = 0.760; 0.822]). Hence, H3 is supported. Economic value significantly and directly influenced CPB (β = 0.392, CI = [0.330; 0.463]). Accordingly, H4 is supported. Furthermore, enjoyment value significantly and positively influenced CPB (β = 0.222, CI = [0.134; 0.310]). Consequently, H5 is supported. Meanwhile H5 (β = 0.343, CI = [0.253; 0.423]) is supported showing positive influence of relational value on CPB (Table 4 and Appendix A).

Table 4. Results of research hypotheses and model fit.

Hypotheses	Direct Effect	SD	T-Statistics	p Value	Low CL	High CL	Decision	Permutation Test <i>p</i> -Value
H1	0.712	0.025	28.392 ***	0.000	0.661	0.758	Supported	0.595
H2	0.840	0.014	61.490 ***	0.000	0.813	0.866	Supported	0.723
H3	0.792	0.017	47.720 ***	0.000	0.760	0.822	Supported	0.018
H4	0.392	0.034	11.450 ***	0.000	0.330	0.463	Supported	0.102
H5	0.222	0.046	4.799 ***	0.000	0.134	0.310	Supported	0.279
H6	0.343	0.042	8.117 ***	0.000	0.253	0.423	Supported	0.001
Model fit	\mathbb{R}^2	R ² Adjusted	Q ² predict					
CPB	73.8%	73.6%	0.72					
Economic value	50.6%	50.5%	0.348					
Enjoyment value	70.6%	70.5%	0.519					
Relational value	62.8%	62.7%	0.376					

Note: t > 3.29 at *** p < 0.001; two-tailed test.

The R² was calculated to assess the model's in-sample fit. For CPB, the model accounted for 73.8% of the variance. Furthermore, the PLSpredict procedure with 10 folds and 10 repetitions was used to evaluate the out-of-sample predictive power (Shmueli et al. 2016, 2019). CPB's Q2 predicate value was strong and above zero. The model was predictively relevant as a result. In the interim, we concentrated on CPB as the sole target construct of the model. The model had high predictive power because it had lower root mean square errors (RMSE) for all of the target construct's indicators when compared to the PLS-SEM benchmark (Table 5). Additionally, the Bentler and Bonett indexes as well as the NFI index were applied here (NFI for this model is 0.790). NFI produced values in the range of 0 and 1. NFI values that are closer to 1 indicate better model fit (Bentler and Bonett 1980).

Additionally, RMS-theta values lower than 0.12 indicate a model that fits the data well, whereas higher values indicate a model that does not (Hair et al. 2014).

Table 5. PLSpredict assessment of the manifest variable CPB.

Items	$RMSE_{PLS-SEM}$	$RMSE_{LM}$	Δ RMSE
CPB1	0.520	0.529	-0.009
CPB2	0.738	0.752	-0.014
CPB3	0.639	0.653	-0.014

Notes: RMSE = root mean squared error; gray-shaded results = PLS-SEM's predictive power is lower than the LM benchmark.

4.3. Moderating Role of Gender

We applied the MICOM method, which was recommended by Hair et al. (2017). Three stages are covered by MICOM: (i) the assessment of configural invariance; (ii) the assessment of compositional invariance; and (iii) the assessment of equal means and variances. Step 1 involves setting configural invariance to ensure that each latent variable in the PLS path model has been specified equally for all the groups. When constructs are equally parameterized and estimated across groups, configurational variance occurs. It is required to conduct an initial qualitative assessment of the latent variable specification across all groups (Hair et al. 2017; Basirat et al. 2022).

We can accept compositional invariance in step 2 if the test results in a p-value greater than 0.05. When the mean values and (logarithms of) variances among the groups are not significantly different, step 3 establishes full measurement invariance. We can compare the standardized coefficients of variation between the two gender groups thanks to Table 6's evidence of partial measurement invariance. The permutation test approach was used to compare male and female groups in order to assess gender's moderating influence. A significant difference between these two types of groups is seen in the research in H3 and H6, given a p-value < 0.05 and confidence intervals (see Table 6 and Appendix B for a MICOM plot of CPB). In these two hypotheses, the female group tends to exhibit greater effects than the male group.

Table 6. MICOM test.

:	Step 2. Compositional inv	ariance test using permutation	
	C = 1	95% CI	CIE?
CPB	0.981	[0.997; 1.000]	Yes
Economic value	0.997	[0.998; 1.000]	No
Enjoyment value	1.000	[0.999; 1.000]	Yes
Relational value	0.973	[0.996; 1.000]	Yes
SNM	0.991	[0.998; 1.000]	Yes
	Step 3. Equa	l mean assessment	
	D = 0	95% CI	EMV?
CPB	-0.076	[-0.187; 0.192]	No
Economic value	-0.065	[-0.200; 0.191]	No
Enjoyment value	0.158	[-0.194; 0.185]	No
Relational value	0.003	[-0.193; 0.185]	No
SNM	0.154	[-0.192; 0.174]	No
	Step 3. Equal a	variance assessment	
	R = 0	95% CI	EV?
CPB	-0.261	[-0.258; 0.253]	No
Economic value	0.137	[-0.267; 0.252]	No
Enjoyment value	0.173	[-0.268; 0.257]	No
Relational value	-0.224	[-0.234; 0.214]	No
SNM	-0.160	[-0.269; 0.258]	No

Notes: Confidence interval, compositional invariance, and C = 1 (correlation value = 1). Established; D = 0: difference in the mean value of the composite (=0); CI: confidence interval; EMV: equal mean values; R = 0: confidence interval; EV: equal variances; logarithm of the composite's variances ratio (R = 0).

4.4. Importance-Performance Map Analysis (IPMA)

The PLS-SEM analytical tool IPMA explicitly spreads the standard path coefficient estimates in a more useful manner (Ringle and Sarstedt 2016). More precisely, IPMA provides a comparison of importance and performance (i.e., the overall impact of predecessor constructs in predicting a target construct, i.e., average latent variable scores). Because of this, IPMA is helpful for categorizing predecessors that perform relatively poorly but are crucial to the target constructs. The CPB predicted by four forebears is the target construct in this study (Appendix C).

The highest importance score for "SNM" is shown to be 0.738, meaning that if Instagram channels improve their SNM performance by one unit point, their overall SNM will also improve by 0.738. Additionally, our findings show that the relational value is associated with the lowest performance (38.424), indicating a fantastic opportunity for improvement in this area. A complete list of importance-performance values is shown in Table 7.

Table 7. Importance-performance map analysis.

Latent Variables	Importance	Performance
Economic value	0.392	41.060
Enjoyment value	0.222	44.812
Relational value	0.343	38.424
SNM	0.738	42.012

Note: At the level of 0.10, all total effects (importance) greater than 0.10 are significant. The bold values denote the highest performance value and importance (total effect).

4.5. Necessary Condition Analysis (NCA)

NCA, a relatively new approach and data analysis technique created by Dul in 2016, opened the door for categorizing necessary conditions in data sets (Dul 2016). NCA highlights regions in scatter plots of dependent and independent variables that could indicate the presence of a necessary condition rather than analyzing the average relationships between dependent and independent variables (Richter et al. 2020; Ebrahimi et al. 2021a).

This study attempted to demonstrate whether or not SNM, economic value, enjoyment value, and relational value were prerequisites for CPB. The scatter plots for each pertinent relationship are shown in Figure 2. The effect sizes are shown in Table 8. A separate column for the accuracy of the ceiling line was not added because it is 100% accurate for the ceiling envelopment-free disposal hull (CE-FDH).

Table 8. Bottleneck table and NCA effect sizes.

Bottleneck CPB	SNM	Economic Value	Enjoyment Value	Relational Value
0	NN	NN	NN	NN
10	13.4	NN	NN	NN
20	14.3	NN	NN	8.3
30	14.3	NN	8.3	8.3
40	29.4	25.0	16.7	8.3
50	31.1	33.3	16.7	8.3
60	51.3	41.7	50.0	33.3
70	51.3	50.0	50.0	41.7
80	64.7	50.0	50.0	41.7
90	73.1	50.0	50.0	58.3
100	73.1	50.0	50.0	83.3
NCA effect s	sizes (Accuracy and	fit are 100%)		
Construct	CPB CE-FDH	Slope		
SNA	0.389 *	1.337		
Economic value	0.285 *	1.179		
Enjoyment value	0.257 *	1.518		
Relational value	0257 *	1.536		

Note: t > 1.96 at * p < 0.05; CE-FDH, ceiling envelopment-free disposal hull.

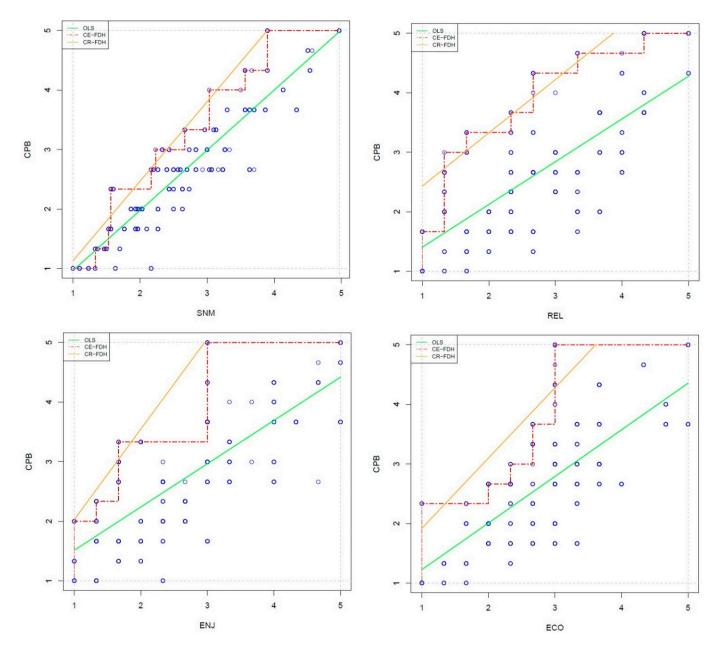


Figure 2. Scatter plots of NCA.

The findings of the NCA (see Table 8) indicate that SNM, economic value, enjoyment value, and relational value are necessary conditions for CPB that are meaningful (d \geq 0.1) and significant (p < 0.05). The bottleneck tables allow for a detailed evaluation of each prerequisite. Table 8 demonstrates that in order to achieve a 50% level of CPB, four prerequisites must be met: relational value must be at least 8.3%, enjoyment value must be at least 16.7%, economic value must be at least 33.3%, and SNM must be at least 31.1%.

5. Discussion

Consumer behavior and business practices have changed as a result of social media and internet use. Through reduced costs, enhanced brand awareness, and increased sales, social and digital marketing present significant opportunities for businesses (Dwivedi et al. 2021). So, conventional marketing practices and methods have experienced profound changes following the birth of social media platforms. Soon, SNM has become a mandate for almost any company to prosper. Moreover, consumers have changed their performances

using social media platforms since their interaction with other consumers, sellers, and potential buyers are facilitated; thus, they are engaged in co-creating value.

SNM (including five characteristics: entertainment, customization, interaction, word of mouth, and trend) were found to be a factor affecting value co-creation after reviewing the literature in this area, and as a result the first to third research hypotheses were developed. The following step involved considering the role of eco-friendly consumer attitudes in the relationship between value co-creation and CPB and looking into hypotheses H4–H6. This essay investigates the impact of SNM on various forms of value that were jointly created by them. It also addresses the impact of various co-created values on CPB. In this study, the control variable is gender as well. Particularly for social media marketers, this study benefits marketing activists.

According to the results, all the hypotheses are supported. H1, H2, and H3 showed that SNM influences economic, enjoyment and relational value co-creation. Among the hypotheses, H2 and H3 showed the main influence. This is consistent with Bernoff and Li (2008), Bughin et al. (2011), Fagerstrøm and Ghinea (2013), Mount and Martinez (2014), Dong and Wu (2015), Aluri et al. (2015), Plé (2017), Bertschek and Kesler (2022), Cheng and Shiu (2018), Kim and Choi (2019), Khajeheian and Ebrahimi (2021), Lund et al. (2020), Zhang et al. (2020), Cheung et al. (2020), and Bianchi (2021). The interactions between businesses and their customers are evolving as a result of ongoing technological advancements, going beyond the simple exchange of goods and services for money. SNM play a vital role in spurring innovations as user involvement in social media is wide and varied. By enabling discussion and the sharing of content, social media create opportunities for consumers to co-create value and help firms to achieve innovations in development costs and time.

As demonstrated by H4, H5, and H6, co-creation of economic, enjoyable, and relational value has a positive influence on CPB on social media platforms. These results are in line with those of the studies conducted by Bijmolt et al. (2010), Jaakkola and Alexander (2014), Joshi and Rahman (2015), Pee (2016), Algharabat (2018), Foroudi et al. (2020), and Guzel et al. (2020). According to these results, businesses that put a strong emphasis on online presence and customer engagement in order to serve customers and meet their needs are more successful in attracting customers because consumers who exhibit co-creation behavior feel a connection to the co-created product and intend to purchase it. They continue to have the intention to purchase the co-created product even after discovering it and determining whether their contributions are evident in the finished product.

According to the permutation test, women were more significantly affected by SNM than men were by relational value co-creation (H3) and by relational value co-creation on CPB (H6). Without considering the impact of gender, Dolan et al. (2019), Zhang et al. (2020), and Lund et al. (2020) indirectly support this relationship. Moreover, as the importance-performance map analysis showed, SNM had the highest importance, while its performance was moderate, and enjoyment value had the lowest importance and highest performance.

According to the results of this study, value co-creation is significantly impacted by all five SNM components (entertainment, interaction, trend, customization, and word of mouth). Therefore, marketers should take into account that consumer-to-consumer dialogue and communication offer consumers a different source of information and perspective and can be used to create value.

Our study also adds to previous research in a number of ways. It begins by providing a basic conceptualization of SNM and consumer purchasing patterns. Second, despite the significance of this subject for marketing and business strategy, there have been few studies that have attempted to demonstrate how social network marketing (SNM) could affect consumer purchase behavior (CPB), given the mediating role of value co-creation.

In order to promote consumer-brand engagement through active participation in the value co-creation process, marketers should develop social media marketing strategies and encourage consumers to create unique benefits for the brand and for themselves. Businesses should increase their social media capabilities because users can share and work together to

innovate. The evolution and co-creation of value between businesses and their customers can then be facilitated by this innovation management process.

Client benefit Co-creation offers several advantages, including a longer relationship with customers, lower costs, and a greater capacity for innovation. Because of this, companies should encourage customers to anticipate how they will perceive the good or service they have jointly developed.

6. Conclusions

Given the mediating role of value co-creation, the main objective of this review was to identify and analyze the relationship between social network marketing (SNM) and consumer purchase behavior (CPB). PLS-SEM and NCA methods were combined to carry out the experiment. In the contemporary business world, marketing experts realize that social media is one of the most important marketing tools, making it crucial to understand the role played by SMM in the co-creating value process. The NCA results show that these results are intriguing and that, after reaching the 50% bottleneck point, more focus should be placed on relational value co-creation and SNM.

This study is unique in that it examines the impact of SNM on value co-creation and CPB using a different research methodology and approach. Researchers and practitioners can improve CPB through SNM and value co-creation by using the findings of this study, which offer new insights into what influences CPB.

As the importance of customers as co-creators of value, managers should manage customers as a human resource, almost as if customers are their employees. Managers can provide customers with gifts and discounts to encourage them to co-create value. Also customers need to benefit on the basis of the extent to which they engage in value co-creation. For the users who are already engaged, it is recommended that companies incentivize users to engage in a positive manner allowing a larger community activation to occur as a whole

Upcoming investigators could study the NCA results to show how the model might work in several contexts. Moreover, experts and companies could do related research for studying the possible effects.

Author Contributions: Conceptualization, F.A., A.S. and S.M.K.; methodology, A.G. and P.E.; software, P.E.; validation, P.E., A.S. and M.F.-F.; formal analysis, P.E.; investigation, F.A., S.M.K. and A.G.; resources, F.A. and P.E.; data curation, A.G.; writing—original draft preparation, F.A., S.M.K., A.S. and P.E.; writing—review and editing, A.S., M.F.-F. and P.E.; visualization, A.G. and P.E.; supervision, A.S. and M.F.-F.; project administration, A.S., P.E. and M.F.-F.; funding acquisition, F.A., S.M.K. and P.E. All authors have read and agreed to the published version of the manuscript.

Funding: This research received no external funding

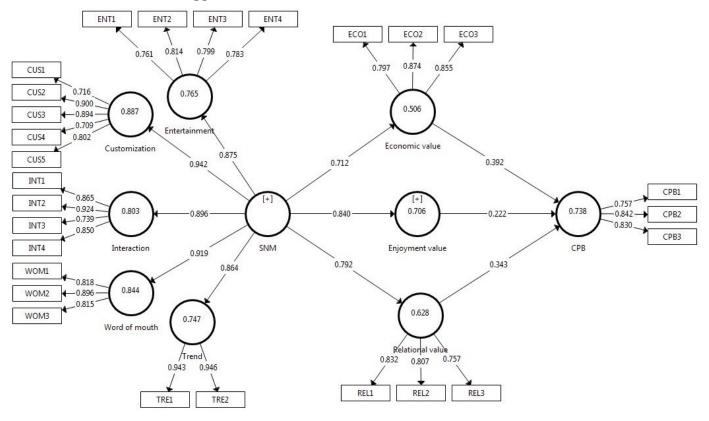
Institutional Review Board Statement: Not applicable.

Informed Consent Statement: Not applicable.

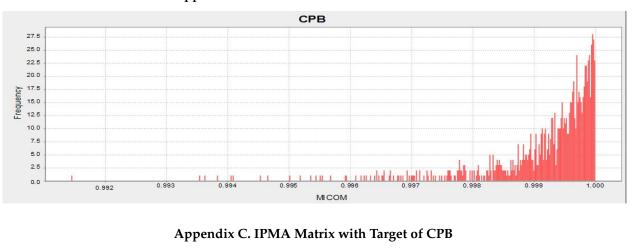
Data Availability Statement: Not applicable.

Conflicts of Interest: The authors declare no conflict of interest.

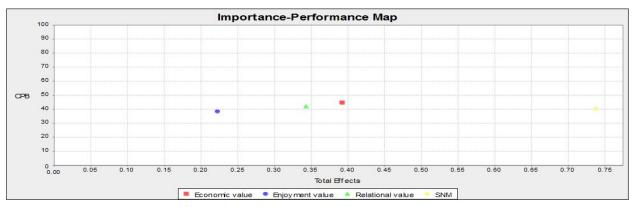
Appendix A. Path Coefficients Model (Black and White Model)



Appendix B. MICOM Plot of CPB



Appendix C. IPMA Matrix with Target of CPB



References

- Aggarwal, Rohit, and Harpreet Singh. 2013. Differential influence of blogs across different stages of decision making: The case of venture capitalists. *Mis Quarterly* 37: 1093–112. [CrossRef]
- Agichtein, Eugene, Carlos Castillo, Debora Donato, Aristides Gionis, and Gilad Mishne. 2008. Finding high-quality content in social media. Paper presented at the 2008 International Conference on Web Search and Data Mining, Palo Alto, CA, USA, February 11–12; pp. 183–94.
- Aji, Prasetyo, Vanessa Nadhila, and Lim Sanny. 2020. Effect of social media marketing on Instagram towards purchase intention: Evidence from Indonesia's ready-to-drink tea industry. *International Journal of Data and Network Science* 4: 91–104. [CrossRef]
- Akar, Ezgi, and Tevfik Dalgic. 2018. Understanding online consumers' purchase intentions: A contribution from social network theory. *Behaviour & Information Technology* 37: 473–87.
- Algharabat, Raed Salah. 2018. The role of telepresence and user engagement in co-creation value and purchase intention: Online retail context. *Journal of Internet Commerce* 17: 1–25. [CrossRef]
- Al Halbusi, Hussam, Pedro Jimenez Estevez, Tan Eleen, T. Ramayah, and Md Uzir Hossain Uzir. 2020. The roles of the physical environment, social servicescape, co-created value, and customer satisfaction in determining tourists' citizenship behavior: Malaysian cultural and creative industries. *Sustainability* 12: 3229. [CrossRef]
- Aluri, Ajay, Lisa Slevitch, and Robert Larzelere. 2015. The effectiveness of embedded social media on hotel websites and the importance of social interactions and return on engagement. *International Journal of Contemporary Hospitality Management* 27: 670–89. [CrossRef]
- Alves, Helena, Cristina Fernandes, and Mário Raposo. 2016. Social media marketing: A literature review and implications. *Psychology & Marketing* 33: 1029–38.
- Arora, Anuja, Shivam Bansal, Chandrashekhar Kandpal, Reema Aswani, and Yogesh Dwivedi. 2019. Measuring social media influencer index- insights from facebook, Twitter and Instagram. *Journal of Retailing and Consumer Services* 49: 86–101. [CrossRef]
- Basirat, Marjan, Pejman Ebrahimi, Parisa Bouzari, Seyed Mahdi Sharifi, and Maria Fekete-Farkas. 2022. Influence of diverse kinds of persuasive messages on intention to stay home during COVID-19 pandemic: Moderating role of media type. *Telematics and Informatics Reports* 7: 100012. [CrossRef]
- Baumann, Jasmin, and Le Meunier-FitzHugh. 2014. Trust as a facilitator of co-creation in customer-salesperson interaction—An imperative for the realization of episodic and relational value? *AMS Review* 4: 5–20. [CrossRef]
- Bentler, Peter M., and Douglas G. Bonett. 1980. Significance tests and goodness of fit in the analysis of covariance structures. *Psychological Bulletin* 88: 588. [CrossRef]
- Bernoff, Josh, and Charlene Li. 2008. Harnessing the power of the oh-so-social web. *MIT Sloan Management Review* 49: 36–42. [CrossRef] Bertschek, Irene, and Reinhold Kesler. 2022. Let the user speak: Is feedback on Facebook a source of firms' innovation? *Information Economics and Policy* 60: 100991. [CrossRef]
- Bhattacherjee, Anol. 2001. Understanding Information Systems Continuance: An Expectation-Confirmation Model. *MIS Quarterly* 25: 351. [CrossRef]
- Bianchi, Constanza. 2021. Exploring how internet services can enhance elderly well-being. *Journal of Services Marketing* 35: 585–603. [CrossRef]
- Bijmolt, Tammo H. A., Peter S. H. Leeflang, Frank Block, Maik Eisenbeiss, Bruce G. S. Hardie, Aurélie Lemmens, and Peter Saffert. 2010. Analytics for customer engagement. *Journal of Service Research* 13: 341–56. [CrossRef]
- Bronner, Fred, and Robert De Hoog. 2010. Consumer-generated versus marketer-generated websites in consumer decision making. International Journal of Market Research 52: 231–48. [CrossRef]
- Bu, Qingjuan, Yongsheng Jin, and Zhaohui Li. 2020. How does a customer prefer community or brand? The impacts of customer experience on customer loyalty based on the perspective of value co-creation. *Journal of Contemporary Marketing Science* 3: 281–302. [CrossRef]
- Buchak, Greg, Gregor Matvos, Tomasz Piskorski, and Amit Seru. 2018. Fintech, regulatory arbitrage, and the rise of shadow banks. *Journal of Financial Economics* 130: 453–83. [CrossRef]
- Bughin, Jacques, Angela Hung Byers, and Michael Chui. 2011. How Social Technologies Are Extending the Organization. McKinsey Quarterly. Available online: http://www.mckinsey.com/industries/high-tech/our-insights/how-social-technologies-are-extending-the-organization (accessed on 26 August 2022).
- Carr, Jeanmarie, Lucie Decreton, Wei Qin, Beatriz Rojas, Tammy Rossochacki, and Yi wen Yang. 2015. Social media in product development. Food Quality and Preference 40: 354–64. [CrossRef]
- Casais, Beatriz, and Bruno Sousa. 2019. 'Portugal, the best destination': The case study of a CSR communication that changed mentalities and increased business performance. World Review of Entrepreneurship, Management and Sustainable Development 15: 29–41. [CrossRef]
- Chaouali, Walid, Nizar Souiden, and Christian M. Ringle. 2020. Elderly customers' reactions to service failures: The role of future time perspective, wisdom and emotional intelligence. *Journal of Services Marketing* 35: 65–77. [CrossRef]
- Chathoth, Prakash K., Gerardo R. Ungson, Levent Altinay, Eric S. W. Chan, Robert Harrington, and Fevzi Okumus. 2014. Barriers affecting organisational adoption of higher order customer engagement in tourism service interactions. *Tourism Management* 42: 181–93. [CrossRef]
- Chen, Ching-Fu, and Jing-Ping Wang. 2016. Customer participation, value co-creation and customer loyalty—A case of airline online check-in system. *Computers in Human Behavior* 62: 346–52. [CrossRef]

- Cheng, Colin C. J., and Eric C. Shiu. 2018. How to enhance SMEs customer involvement using social media: The role of Social CRM. *International Small Business Journal* 37: 22–42. [CrossRef]
- Cheung, Man Lai, Guilherme D. Pires, Philip J. Rosenberger III, Wilson K. S. Leung, and Hiram Ting. 2020. Investigating the role of social media marketing on value co-creation and engagement: An empirical study in China and Hong Kong. *Australasian Marketing Journal* 29: 118–31. [CrossRef]
- Dang, Van Thac, Ninh Nguyen, and Jianming Wang. 2020. Consumers' perceptions and responses towards online retailers' CSR. *International Journal of Retail & Distribution Management* 48: 1277–99.
- Dolan, Rebecca, Yuri Seo, and Joya Kemper. 2019. Complaining practices on social media in tourism: A value co-creation and co-destruction perspective. *Tourism Management* 73: 35–45. [CrossRef]
- Dong, John Qi, and Weifang Wu. 2015. Business value of social media technologies: Evidence from online user innovation communities. *The Journal of Strategic Information Systems* 24: 113–27. [CrossRef]
- Dul, Jan. 2016. Necessary condition analysis (NCA) logic and methodology of "necessary but not sufficient" causality. *Organizational Research Methods* 19: 10–52. [CrossRef]
- Dwivedi, Yogesh K., Elvira Ismagilova, D. Laurie Hughes, Jamie Carlson, Raffaele Filieri, Jenna Jacobson, Varsha Jain, Heikki Karjaluoto, Hajer Kefi, and Anjala S. Krishen. 2021. Setting the future of digital and social media marketing research: Perspectives and research propositions. *International Journal of Information Management* 59: 102168. [CrossRef]
- Ebrahimi, Pejman, Aidin Salamzadeh, Maryam Soleimani, Seyed Mohammad Khansari, Hadi Zarea, and Maria Fekete-Farkas. 2022a. Startups and Consumer Purchase Behavior: Application of Support Vector Machine Algorithm. *Big Data and Cognitive Computing* 6: 34. [CrossRef]
- Ebrahimi, Pejman, Datis Khajeheian, and Maria Fekete-Farkas. 2021a. A SEM-NCA approach towards social networks marketing: Evaluating consumers' sustainable purchase behavior with the moderating role of eco-friendly attitude. *International Journal of Environmental Research and Public Health* 18: 13276. [CrossRef]
- Ebrahimi, Pejman, Datis Khajeheian, Maryam Soleimani, Abbas Gholampour, and Maria Fekete-Farkas. 2022b. User engagement in social network platforms: What key strategic factors determine online consumer purchase behaviour? *Economic Research-Ekonomska Istraživanja*, 1–32. [CrossRef]
- Ebrahimi, Pejman, Khadija Aya Hamza, Eva Gorgenyi-Hegyes, Hadi Zarea, and Maria Fekete-Farkas. 2021b. Consumer knowledge sharing behavior and consumer purchase behavior: Evidence from E-commerce and online retail in Hungary. *Sustainability* 13: 10375. [CrossRef]
- Ebrahimi, Pejman, Sebastian Kot, and Maria Fekete-Farkas. 2020. Platform entrepreneurship: An interpretative structural modeling. *Nordic Journal of Media Management* 1: 385–400.
- Fagerstrøm, Asle, and Gheorghita Ghinea. 2013. Co-creation of value in higher education: Using social network marketing in the recruitment of students. *Journal of Higher Education Policy and Management* 35: 45–53. [CrossRef]
- Farook, F. Safwa, and Nalin Abeysekara. 2016. Influence of social media marketing on customer engagement. *International Journal of Business and Management Invention* 5: 115–25.
- Ferm, Lars-Erik Casper, and Park Thaichon. 2021. Value co-creation and social media: Investigating antecedents and influencing factors in the US retail banking industry. *Journal of Retailing and Consumer Services* 61: 102548. [CrossRef]
- Fischer, Eileen, and A. Rebecca Reuber. 2011. Social interaction via new social media: (How) can interactions on Twitter affect effectual thinking and behavior? *Journal of Business Venturing* 26: 1–18. [CrossRef]
- Foroudi, Pantea, Reza Marvi, Mohammad M. Foroudi, Sayabek Ziyadin, and Solongo Munkhbat. 2020. Against the Odds: Consequences of Social Media in B2B and B2C. In *Beyond Multi-Channel Marketing*. Bingley: Emerald Publishing Limited.
- Franco-Riquelme, José Nicanor, and Luis Rubalcaba. 2021. Innovation and SDGs through Social Media Analysis: Messages from FinTech Firms. *Journal of Open Innovation: Technology, Market, and Complexity* 7: 165. [CrossRef]
- Gholampour, Abbas, Mir Hadi Moazen Jamshidi, Alireza Habibi, Narges Motamedi Dehkordi, and Pejman Ebrahimi. 2020. The Impact of Hospital Information System on Nurses' Satisfaction in Iranian Public Hospitals: The Moderating Role of Computer Literacy. *Journal of Information Technology Management* 12: 141–59.
- Gustafsson, Veronika, and Mohammad Saud Khan. 2017. Monetising blogs: Enterprising behaviour, co-creation of opportunities and social media entrepreneurship. *Journal of Business Venturing Insights* 7: 26–31. [CrossRef]
- Guzel, Mevludiye, Bülent Sezen, and Umit Alniacik. 2020. Drivers and consequences of customer participation into value co-creation: A field experiment. *Journal of Product & Brand Management* 30: 1047–61. [CrossRef]
- Hair, Joe F., Jörg Henseler, Theo K. Dijkstra, and Marko Sarstedt. 2014. Common beliefs and reality about partial least squares: Comments on Rönkkö and Evermann. *Organizational Research Methods* 17: 182–209.
- Hair, Joe F., Jr., Marko Sarstedt, Lucy M. Matthews, and Christian M. Ringle. 2016. Identifying and treating unobserved heterogeneity with FIMIX-PLS: Part I-method. *European Business Review* 28: 63–76. [CrossRef]
- Hair, Joseph F., Jr., G. Tomas M. Hult, Christian M. Ringle, and Marko Sarstedt. 2021. *A Primer on Partial Least Squares Structural Equation Modeling (PLS-SEM)*. Thousand Oaks: Sage Publications.
- Hair, Joseph F., Jr., Jeffrey J. Risher, Marko Sarstedt, and Christian M. Ringle. 2019. When to use and how to report the results of PLS-SEM. *European Business Review* 31: 2–24. [CrossRef]
- Hair, Joseph F., Jr., Marko Sarstedt, Christian M. Ringle, and Siegfried P. Gudergan. 2017. *Advanced Issues in Partial Least Squares Structural Equation Modeling*. Thousand Oaks: Sage Publications.

- Harris, Joanne M., Joseph Ciorciari, and John Gountas. 2019. Consumer neuroscience and digital/social media health/social cause advertisement effectiveness. *Behavioral Sciences* 9: 42. [CrossRef]
- Henseler, Jörg, Christian M. Ringle, and Marko Sarstedt. 2015. A new criterion for assessing discriminant validity in variance-based structural equation modeling. *Journal of the Academy of Marketing Science* 43: 115–35. [CrossRef]
- Homer, Pamela M., and Lynn R. Kahle. 1988. A structural equation test of the value–attitude–behavior hierarchy. *Journal of Personality and Social Psychology* 54: 638–646. [CrossRef]
- Horn, Ines Schulze, Torben Taros, Sven Dirkes, Lucas Hüer, Maximilian Rose, Raphael Tietmeyer, and Efthymios Constantinides. 2015. Business reputation and social media: A primer on threats and responses. *Journal of Direct, Data and Digital Marketing Practice* 16: 193–208. [CrossRef]
- Ibrahim, Blend, Ahmad Aljarah, and Bashar Ababneh. 2020. Do social media marketing activities enhance consumer perception of brands? A meta-analytic examination. *Journal of Promotion Management* 26: 544–68. [CrossRef]
- Jaakkola, Elina, and Matthew Alexander. 2014. The role of customer engagement behavior in value co-creation: A service system perspective. *Journal of Service Research* 17: 247–61. [CrossRef]
- Janavi, Elmira, Maryam Soleimani, Abbas Gholampour, Mike Friedrichsen, and Pejman Ebrahimi. 2021. Effect of social media adoption and media needs on online purchase behavior: The moderator roles of media type, gender, age. *Journal of Information Technology Management* 13: 1–24.
- Joshi, Yatish, and Zillur Rahman. 2015. Factors affecting green purchase behaviour and future research directions. *International Strategic Management Review* 3: 128–43. [CrossRef]
- Kaplan, Andreas M., and Michael Haenlein. 2010. Users of the world, unite! The challenges and opportunities of Social Media. *Business Horizons* 53: 59–68. [CrossRef]
- Keegan, Brendan James, and Jennifer Rowley. 2017. Evaluation and decision making in social media marketing. *Management Decision* 55: 15–31. [CrossRef]
- Kennedy, Janet R., Suellen J. Hogan, Lars Witell, and Hannah Snyder. 2017. Cocreative customer practices: Effects of health care customer value cocreation practices on well-being. *Journal of Business Research* 70: 55–66. [CrossRef]
- Khajeheian, Datis, and Pejman Ebrahimi. 2021. Media branding and value co-creation: Effect of user participation in social media of newsmedia on attitudinal and behavioural loyalty. *European Journal of International Management* 16: 499–528. [CrossRef]
- Khan, Zobi, Yongzhong Yang, Mohsin Shafi, and Ruo Yang. 2019. Role of social media marketing activities (SMMAs) in apparel brands customer response: A moderated mediation analysis. *Sustainability* 11: 5167. [CrossRef]
- Khayer, Abul, and Yukun Bao. 2019. The continuance usage intention of Alipay: Integrating context-awareness and technology continuance theory (TCT). *The Bottom Line* 32: 211–29. [CrossRef]
- Kim, Angella Jiyoung, and Eunju Ko. 2010. Impacts of luxury fashion brand's social media marketing on customer relationship and purchase intention. *Journal of Global Fashion Marketing* 1: 164–71. [CrossRef]
- Kim, Angella Jiyoung, and Eunju Ko. 2012. Do social media marketing activities enhance customer equity? An empirical study of luxury fashion brand. *Journal of Business Research* 65: 1480–86. [CrossRef]
- Kim, Jai-Ok, Sandra Forsythe, Qingliang Gu, and Sook Jae Moon. 2002. Cross-cultural consumer values, needs and purchase behavior. *Journal of Consumer Marketing* 19: 481–502. [CrossRef]
- Kim, Junic, and Hwanho Choi. 2019. Value co-creation through social media: A case study of a start-up company. *Journal of Business Economics and Management* 20: 1–19. [CrossRef]
- Koay, Kian Yeik, Chai Wen Teoh, and Patrick Chin-Hooi Soh. 2021. Instagram influencer marketing: Perceived social media marketing activities and online impulse buying. First Monday 26. [CrossRef]
- Kotler, Philip, Hermawan Kartajaya, and Iwan Setiawan. 2019. Marketing 3.0: From products to customers to the human spirit. In *Marketing Wisdom*. Singapore: Springer.
- Kunja, Sambashiva Rao, and G. V. R. K. Acharyulu. 2018. Examining the effect of eWOM on the customer purchase intention through value co-creation (VCC) in social networking sites (SNSs): A study of select Facebook fan pages of smartphone brands in India. *Management Research Review* 43: 245–69. [CrossRef]
- Liao, Chechen, Prashant Palvia, and Jain-Liang Chen. 2009. Information technology adoption behavior life cycle: Toward a Technology Continuance Theory (TCT). *International Journal of Information Management* 29: 309–20. [CrossRef]
- Lin, Shan, Shuai Yang, Minghui Ma, and Jian Huang. 2018. Value co-creation on social media: Examining the relationship between brand engagement and display advertising effectiveness for Chinese hotels. *International Journal of Contemporary Hospitality Management* 30: 2153–74. [CrossRef]
- Lund, Niels Frederik, Caroline Scarles, and Scott A. Cohen. 2020. The brand value continuum: Countering co-destruction of destination branding in social media through storytelling. *Journal of Travel Research* 59: 1506–21. [CrossRef]
- Martini, Antonella, Silvia Massa, and Stefania Testa. 2012. The role of social software for customer co-creation: Does it change the practice for innovation? *International Journal of Engineering Business Management* 4: 40. [CrossRef]
- Mashhadizadeh, Mohammad, and Behzad Saedi. 2020. Investigation of Relationship between Customer Engagement, value co-creation value & Customer Stickiness to Social Networks in the Banking. *Islamic Economics & Banking* 9: 147–73.
- Moghadamzadeh, Ali, Pejman Ebrahimi, Soodabeh Radfard, Aidin Salamzadeh, and Datis Khajeheian. 2020. Investigating the role of customer co-creation behavior on social media platforms in rendering innovative services. *Sustainability* 12: 6926. [CrossRef]

- Mount, Matthew, and Marian Garcia Martinez. 2014. Social media: A tool for open innovation. *California Management Review* 56: 124–43. [CrossRef]
- Naaman, Mor, Hila Becker, and Luis Gravano. 2011. Hip and trendy: Characterizing emerging trends on Twitter. *Journal of the American Society for Information Science and Technology* 62: 902–18. [CrossRef]
- Nambisan, Satish, and Robert A. Baron. 2009. Virtual customer environments: Testing a model of voluntary participation in value co-creation activities. *Journal of Product Innovation Management* 26: 388–406. [CrossRef]
- Naresh, B., and D. Bhanu Sree Reddy. 2019. A conceptual study on insights into using 'selfie' as a marketing tool by companies: Catching the young minds. *International Journal of Business Innovation and Research* 19: 101–08. [CrossRef]
- Ngai, Eric W. T., Ka-leung Karen Moon, Sze Sing Lam, Eric S. K. Chin, and Spencer S. C. Tao. 2015. Social media models, technologies, and applications: An academic review and case study. *Industrial Management & Data Systems* 11: 769–802.
- Nikkel, Bruce. 2020. Fintech forensics: Criminal investigation and digital evidence in financial technologies. *Forensic Science International:* Digital Investigation 33: 200908. [CrossRef]
- Nunkoo, Robin, Viraiyan Teeroovengadum, Christian M. Ringle, and Vivek Sunnassee. 2020. Service quality and customer satisfaction: The moderating effects of hotel star rating. *International Journal of Hospitality Management* 91: 102414. [CrossRef]
- Olanrewaju, Abdus-Samad Temitope, Mohammad Alamgir Hossain, Naomi Whiteside, and Paul Mercieca. 2020. Social media and entrepreneurship research: A literature review. *International Journal of Information Management* 50: 90–110. [CrossRef]
- Park, Ji-Hong. 2014. The effects of personalization on user continuance in social networking sites. *Information Processing & Management* 50: 462–75.
- Park, Tiwa. 2020. How information acceptance model predicts customer loyalty? A study from perspective of eWOM information. *The Bottom Line* 33: 60–73. [CrossRef]
- Parker, Lukas, and Linda Brennan. 2020. Social Marketing and Advertising in the Age of Social Media. Cheltenham: Edward Elgar Publishing.
- Pee, Loo Geok. 2016. Customer co-creation in B2C e-commerce: Does it lead to better new products? *Electronic Commerce Research* 16: 217–43. [CrossRef]
- Perlberg, S. 2015. How Netflix Is Shaking Up Its Marketing Strategy. Available online: https://blogs.wsj.com/cmo/2015/04/16/netflix-marketing-strategy/ (accessed on 1 September 2022).
- Piscicelli, Laura, Tim Cooper, and Tom Fisher. 2015. The role of values in collaborative consumption: Insights from a product-service system for lending and borrowing in the UK. *Journal of Cleaner Production* 97: 21–29. [CrossRef]
- Pitafi, Abdul Hameed, Ali Nawaz Khan, Naseer Abbas Khan, and Minglun Ren. 2020. Using enterprise social media to investigate the effect of workplace conflict on employee creativity. *Telematics and Informatics* 55: 101451. [CrossRef]
- Plé, Loïc. 2017. Why do we need research on value co-destruction? Journal of Creating Value 3: 162-69. [CrossRef]
- Podsakoff, Philip M., and Dennis W. Organ. 1986. Self-reports in organizational research: Problems and prospects. *Journal of Management* 12: 531–44. [CrossRef]
- Poulis, Athanasios, Ioannis Rizomyliotis, and Kleopatra Konstantoulaki. 2018. Do firms still need to be social? Firm generated content in social media. *Information Technology & People* 32: 387–404.
- Powers, Todd, Dorothy Advincula, Manila S. Austin, Stacy Graiko, and Jasper Snyder. 2012. Digital and social media in the purchase decision process: A special report from the Advertising Research Foundation. *Journal of Advertising Research* 52: 479–89. [CrossRef]
- Prahalad, Coimbatore K., and Venkat Ramaswamy. 2004. Co-creation experiences: The next practice in value creation. *Journal of Interactive Marketing* 18: 5–14. [CrossRef]
- Ramaswami, Mani, Sujata Rao, Alexander Van Der Bliek, Regis B. Kelly, and K. S. Krishnan. 1993. Genetic studies on dynamin function in Drosophila. *Journal of Neurogenetics* 9: 73–87. [CrossRef] [PubMed]
- Richter, Nicole Franziska, Sandra Schubring, Sven Hauff, Christian M. Ringle, and Marko Sarstedt. 2020. When predictors of outcomes are necessary: Guidelines for the combined use of PLS-SEM and NCA. *Industrial Management & Data Systems* 120: 2243–67.
- Ringle, Christian M., and Marko Sarstedt. 2016. Gain more insight from your PLS-SEM results: The importance-performance map analysis. *Industrial Management & Data Systems* 116: 1865–86.
- Ringle, Christian M., Sven Wende, and Jan-Michael Becker. 2015. SmartPLS 3. Bönningstedt: SmartPLS GmbH, p. 584.
- Roshandel-Arbatani, Taher, Hiroko Kawamorita, Saeid Ghanbary, and Pejman Ebrahimi. 2019. Modelling media entrepreneurship in social media: SEM and MLP-ANN Approach. *AD-Minister* 34: 35–57.
- Saberian, Fatemeh, Mirahmad Amirshahi, Mahdi Ebrahimi, and Asieh Nazemi. 2020. Linking digital platforms' service dimensions to customers' purchase. *The Bottom Line* 33: 315–35. [CrossRef]
- Salamzadeh, Aidin, and Mirjana Radovic Markovic. 2018. Shortening the learning curve of media start-ups in accelerators: Case of a developing country. In *Evaluating Media Richness in Organizational Learning*. Hershey: IGI Global. Available online: https://ssrn.com/abstract=3578396 (accessed on 1 September 2022).
- Salamzadeh, Aidin, Mirjana Radovic Markovic, and Samaneh Memar Masjed. 2019. The effect of media convergence on exploitation of entrepreneurial opportunities. *AD-Minister*. pp. 59–76. Available online: https://ssrn.com/abstract=3578400 (accessed on 1 September 2022).
- Salem, Suha Fouad, and Sharif Omar Salem. 2021. Effects of social media marketing and selected marketing constructs on stages of brand loyalty. *Global Business Review* 22: 650–73. [CrossRef]
- Sanchez, Gaston. 2013. PLS path modeling with R. Berkeley: Trowchez Editions 383: 551.

- Sarkar, Apurbo, Lu Qian, and Anamika Kor Peau. 2020. Structural equation modeling for three aspects of green business practices: A case study of Bangladeshi RMG's industry. *Environmental Science and Pollution Research* 27: 35750–68. [CrossRef]
- Sarstedt, Marko, Joseph F. Hair Jr., Jun-Hwa Cheah, Jan-Michael Becker, and Christian M. Ringle. 2019. How to specify, estimate, and validate higher-order constructs in PLS-SEM. *Australasian Marketing Journal (AMJ)* 27: 197–211. [CrossRef]
- Secundo, Giustina, Pasquale Del Vecchio, and Gioconda Mele. 2020. Social media for entrepreneurship: Myth or reality? A structured literature review and a future research agenda. *International Journal of Entrepreneurial Behavior & Research* 27: 149–77.
- Sheth, Jagdish, and Charles H. Kellstadt. 2021. Next frontiers of research in data driven marketing: Will techniques keep up with data tsunami? *Journal of Business Research* 125: 780–84. [CrossRef]
- Sheth, Jagdish N. 2018. How social media will impact marketing media. In *Social Media Marketing*. Singapore: Palgrave Macmillan. Shim, Soyeon, and Mary Ann Eastlick. 1998. The hierarchical influence of personal values on mall shopping attitude and behavior. *Journal of Retailing* 74: 139–60. [CrossRef]
- Shmueli, Galit, Soumya Ray, Juan Manuel Velasquez Estrada, and Suneel Babu Chatla. 2016. The elephant in the room: Predictive performance of PLS models. *Journal of Business Research* 69: 4552–64. [CrossRef]
- Shmueli, Galit, Marko Sarstedt, Joseph F. Hair, Jun-Hwa Cheah, Hiram Ting, Santha Vaithilingam, and Christian M. Ringle. 2019. Predictive model assessment in PLS-SEM: Guidelines for using PLSpredict. *European Journal of Marketing* 53: 2322–47. [CrossRef]
- Sibona, Christopher, Jeff Cummings, and Judy Scott. 2017. Predicting social networking sites continuance intention through alternative services. *Industrial Management & Data Systems* 117: 1127–44.
- Sijabat, Dohar Christian Sujiwo, Florensius Deri Saputra, and Ridho Bramulya Ikhsan. 2020. The impact of social network marketing and customer engagement on purchase intentions in wedding service business. Paper Presented at the 2020 IEEE International Conference on Information Management and Technology (ICIMTech), Bandung, Indonesia, August 13–14; pp. 97–102.
- Soleimani, Maryam, Leo Paul Dana, Aidin Salamzadeh, Parisa Bouzari, and Pejman Ebrahimi. 2022. The effect of internal branding on organisational financial performance and brand loyalty: Mediating role of psychological empowerment. *Journal of Asian Business and Economic Studies. ahead-of-print*.
- Tang, Qing, Fen Liu, Shan Liu, and Yunfeng Ma. 2019. Consumers' redemption behavior of recommended mobile coupons in social network sites. *Management Decision* 57: 2477–500. [CrossRef]
- Vega-Vazquez, Manuela, María Ángeles Revilla-Camacho, and Francisco J. Cossío-Silva. 2013. The value co-creation process as a determinant of customer satisfaction. *Management Decision* 51: 1945–53. [CrossRef]
- Wang, Yong, Shamim Chowdhury Ahmed, Shejun Deng, and Haizhong Wang. 2019. Success of social media marketing efforts in retaining sustainable online consumers: An empirical analysis on the online fashion retail market. *Sustainability* 11: 3596. [CrossRef]
- Weismueller, Jason, Paul Harrigan, Shasha Wang, and Geoffrey N. Soutar. 2020. Influencer Endorsements: How Advertising Disclosure and Source Credibility Affect Consumer Purchase Intention on Social Media. *Australasian Marketing Journal* 28: 160–70. [CrossRef]
- Williams, Dennis. 2017. 4 Content Marketing Lessons to Learn from Netflix. Available online: https://www.entrepreneur.com/article/294050 (accessed on 8 September 2022).
- Zhang, Hong, Sumeet Gupta, Wei Sun, and Yi Zou. 2020. How social-media-enabled co-creation between customers and the firm drives business value? The perspective of organizational learning and social Capital. *Information & Management* 57: 103200.
- Zhang, Hongxia, Hongxia Gao, Mary Tate, and Jia Chen. 2015. Enhancing Customer Participation in Social Media: A Value Co-Creatoin Perspective. ACR Asia-Pacific Advances. pp. 19–21. Available online: https://ink.library.smu.edu.sg/cgi/viewcontent.cgi?referer=&httpsredir=1&article=6139&context=lkcsb_research#page=322 (accessed on 8 September 2022).
- Zhu, Yu-Qian, and Houn-Gee Chen. 2015. Social media and human need satisfaction: Implications for social media marketing. *Business Horizons* 58: 335–45. [CrossRef]