



Article Investigating the Relationship between Parental Education, Asthma and Rhinitis in Children Using Path Analysis

Ilaria Rocco^{1,†}, Giovanna Cilluffo^{2,†}, Giuliana Ferrante³, Fabio Cibella⁴, Alessandro Marcon⁵, Pierpaolo Marchetti⁵, Paolo Ricci⁶, Nadia Minicuci¹, Stefania La Grutta^{7,‡} and Barbara Corso^{1,*,‡}

- ¹ Neuroscience Institute (IN), National Research Council (CNR), 35121 Padova, Italy
- Department of Earth and Marine Sciences, University of Palermo, 90123 Palermo, Italy
- ³ Department of Surgical Science, Dentistry, Gynecology and Pediatrics, Pediatric Unit, Verona University Medical School, 37134 Verona, Italy
- ⁴ Institute for Biomedical Research and Innovation (IRIB), National Research Council (CNR), 90146 Palermo, Italy
- ⁵ Unit of Epidemiology and Medical Statistics, Department of Diagnostics and Public Health, University of Verona, c/o Istituti Biologici II, 37134 Verona, Italy
- ⁶ UOC Osservatorio Epidemiologico, Agenzia di Tutela della Salute della Val Padana, 46100 Mantova, Italy
- ⁷ Institute of Traslational Pharmacology (IFT), National Research Council (CNR), 90146 Palermo, Italy
- * Correspondence: barbara.corso@in.cnr.it; Tel.: +39-0498218898
- + These authors should be considered joint first author.
- ‡ These authors should be considered joint senior author.

Abstract: Parental socioeconomic position (SEP) is a known determinant of a child's health. We aimed to investigate whether a low parental education, as proxy of SEP, has a direct effect on physician-diagnosed asthma, current asthma and current allergic rhinitis in children, or whether associations are mediated by exposure to other personal or environmental risk factors. This study was a secondary data analysis of two cross-sectional studies conducted in Italy in 2006. Data from 2687 adolescents (10–14 years) were analyzed by a path analysis model using generalized structural equation modelling. Significant direct effects were found between parental education and family characteristics (number of children (coefficient = 0.6229, *p* < 0.001) and crowding index (1.1263, *p* < 0.001)) as well as with exposure to passive smoke: during pregnancy (maternal: 0.4697, *p* < 0.001; paternal: 0.4854, *p* < 0.001), during the first two years of children's life (0.5897, *p* < 0.001) and currently (0.6998, *p* < 0.001). An indirect effect of parental education was found on physician-diagnosed asthma in children mediated by maternal smoking during pregnancy (0.2350, *p* < 0.05) and on current allergic rhinitis mediated by early environmental tobacco smoke (0.2002; *p* < 0.05). These results suggest the importance of promotion of ad-hoc health policies for promoting smoking cessation, especially during pregnancy.

Keywords: asthma; rhinitis; structural equation modelling; prenatal education; children

1. Introduction

The prevalence of respiratory allergic diseases among children is globally high, and has been increasing throughout the last decades [1–4]. There is evidence that high parental socioeconomic position (SEP) is associated with better child health [5], although data about the relationship between SEP and respiratory allergic diseases in children is still inconsistent [6].

A low SEP has been associated with adverse housing conditions including indoor smoking [7,8], with different consequences on children's health. Education is a good indicator of SEP [9] and is considered able to predict other proxy indicators of SEP such as income and occupation [10]. In particular, low maternal educational levels have been associated with poor general health, obesity and high risk of respiratory diseases such as asthma in children. Interestingly, mothers from low socio-economic groups were found



Citation: Rocco, I.; Cilluffo, G.; Ferrante, G.; Cibella, F.; Marcon, A.; Marchetti, P.; Ricci, P.; Minicuci, N.; La Grutta, S.; Corso, B. Investigating the Relationship between Parental Education, Asthma and Rhinitis in Children Using Path Analysis. *Int. J. Environ. Res. Public Health* **2022**, *19*, 14551. https://doi.org/10.3390/ ijerph192114551

Academic Editor: Paul B. Tchounwou

Received: 5 October 2022 Accepted: 4 November 2022 Published: 6 November 2022

Publisher's Note: MDPI stays neutral with regard to jurisdictional claims in published maps and institutional affiliations.



Copyright: © 2022 by the authors. Licensee MDPI, Basel, Switzerland. This article is an open access article distributed under the terms and conditions of the Creative Commons Attribution (CC BY) license (https:// creativecommons.org/licenses/by/ 4.0/). to smoke more often during pregnancy, which was associated with asthma and weight problems in offspring [11]. Previously, the "Pollution and the Young" (PATY) study did not find a significant association between parental education and prevalence of physiciandiagnosed asthma in children aged 6–12 years [11]. Highest parental education was significantly associated with higher risk of hay fever in a cross-sectional survey carried out in the municipality of Copenhagen [6]. Other studies have considered parental education as a confounder in estimating the relationship between environmental risk factors and asthma and/or rhinitis, leading to inconclusive results [12–14]. More recently, it has been suggested that multiple risk factors may interact and operate synergistically, leading to poor health outcomes [15]. In particular, parental education may impact on childhood respiratory health through intermediate risk factors. However, no studies have simultaneously explored the relationships among parental education, multiple risk factors and respiratory allergic diseases in children so far.

Therefore, the aim of the current study was to investigate the relationships between parental education, exposure to environmental risk factors and asthma and rhinitis in a large population-based sample of children and adolescents.

2. Materials and Methods

2.1. Study Population

The current study pooled data from questionnaires obtained in two cohorts of adolescents, living in Viadana and in Palermo, respectively.

The Viadana study is a prospective cohort study of the entire pediatric population, aged 3–14 years. Viadana is a district of Mantua, located in Northern Italy $(44^{\circ}55'36'' \text{ N} 10^{\circ}31'12'' \text{ E})$, about 120 km (75 mi) southeast of Milan in the Lombardia region. It has a subcontinental climate, with relatively hot summers and cool winters and a wide annual temperature range [16]. The original purpose of the epidemiological survey in the district of Viadana was investigating the respiratory health status of the pediatric population in relation to the distance of the children's homes to the chipboard industrial facilities located in the south of study area [17]. The first wave of the survey took place in December 2006, and out of 3907 distributed questionnaires a total of 3854 were filled in and collected (response rate = 98.6%). Additional information on the Viadana study can be found in de Marco et al. [18].

The cross-sectional study conducted in Palermo involved a random sample of adolescents aged 10–17 years. Palermo is a city of 678,492 inhabitants according to the 2013 registry office, located in the northwest of the island of Sicily, on the Gulf of Palermo in the Tyrrhenian Sea $(38^{\circ}06'56'' \text{ N } 13^{\circ}21'41'' \text{ E})$. It has a Mediterranean climate characterized by hot and dry summers with mild temperatures for the rest of the year. The survey took place from November 2005 to May 2006. The municipality was divided into three geographical zones and 16 schools with 9922 children were identified. Of these, 2481 children were randomly selected, and complete information was available for 2150 children (response rate = 86.7%). Additional information can be found in Cibella et al. [19].

2.2. Exclusion Criteria

In order to identify a sample of children with homogeneous characteristics, exclusion criteria were defined before pooling the two datasets. First, children younger than 10 years and children older than 14 years were excluded (Figure 1). Then, given that the study conducted in Palermo comprised only Caucasian participants, from the Viadana sample only children whose parents were both born in Europe, West Asia or North Africa were included. Figure 1 shows the flow diagram of the sample selection process of the two studies.

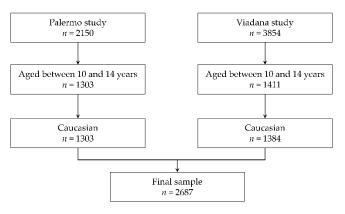


Figure 1. Flow diagram of the sample selection process based on exclusion criteria.

2.3. Harmonization Process

The harmonization process of the two surveys was built upon established steps guided by the Maelstrom Research guidelines for retrospective data harmonization [20].

First step: the questionnaires and codebooks of the surveys were retrieved and analyzed by the harmonization team (BC, GC, IR, SLG). Second step: the list of variables of interest and the inclusion/exclusion criteria for the sample was created. Third step: standardized characteristics (name, label, meaning, format, categories and units) were defined for each core variable to facilitate the harmonization process across surveys datasets. The variables considered compatible were harmonized using a direct mapping when they had same question wording and categories, or through transformation or combination of variables modalities. Fourth step: two raters (IR, GC) checked independently variables formats (e.g., adequate categories created) and ranges of information (e.g., identification of outliers); in case of disagreement between the two independent raters, a third evaluation was required (SLG). Fifth step: a detailed documentation of the code used to create the harmonized variables was produced.

The steps of the harmonization process are depicted in Figure 2.

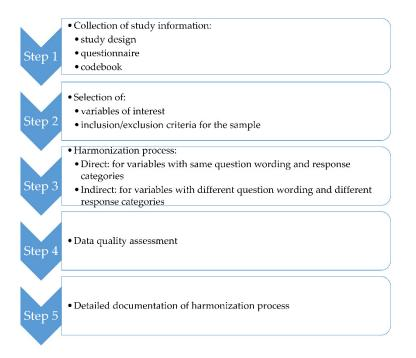


Figure 2. Steps of the harmonization process.

2.4. Outcomes

Three outcomes were created, based on internationally validated questionnaires such as those developed for the SIDRIA [12,21] and ISAAC [22] studies:

"Physician diagnosed asthma" (PDA) was defined as a positive answer to "Has your child ever had asthma diagnosed by a doctor?".

"Current asthma" (CA) was defined as the presence of PDA plus at least one wheezing or whistling episode in the last 12 months, plus use of asthma medications in the last 12 months. A less restrictive definition for CA was also applied as the presence of PDA plus: at least one wheezing or whistling episode in the last 12 months or the use of asthma medications in the last 12 months.

"Current allergic rhinitis" (CAR) was defined as the presence, in the last 12 months, of problem with sneezing or a runny or blocked nose when the child did not have a cold or flu.

2.5. Parental Education

Parental education was defined as the highest educational level of the parent who filled in the questionnaire. If both parents answered the questionnaire together, the highest degree between the two was considered. When legal guardians filled in the questionnaire the record was dropped from the analysis. Parental education was then divided into two classes: "low education" (no education, primary school, lower secondary school; i.e., ≤ 8 years of school) and "high education" (high school, university degree, doctorate; i.e., >8 years of school), with high education as a reference category for the analysis.

2.6. Risk Factors

The following risk factors were considered.

The child's body mass index (BMI) z-score was calculated according to adolescents' height, weight, age and gender using reference data available from the WHO [23]. The +2 SD value (equivalent to BMI 30 kg/m² at 19 years) was used as a cut-off for obesity.

The number of children in the family was dichotomized as "one or two" vs. "three or more". The crowding index, dichotomized as ≤ 1 (less crowded) or >1 (more crowded), was defined as the number of coresidents per household, divided by the number of rooms, excluding the kitchen and bathrooms [24].

Current self-reported environmental risk factors included: level of residential exposure to traffic (high if cars and/or heavy vehicles passed constantly near home vs. middle/low otherwise), presence of mold/dampness in the child's bedroom (yes vs. no) and of any pet in the house (yes vs. no).

Regarding exposure to smoking, four variables, categorized as present vs. absent, were considered, taking into account the time span from pregnancy to the time of the interview: exposure to maternal smoking during pregnancy; exposure to paternal smoking during pregnancy; exposure to smoke in the house during the child's first two years of life (early environmental tobacco smoke (ETS)); and current exposure to indoor smoke due to mother/father/others smoking in the house.

2.7. Statistical Analysis

Quantitative data are represented as medians and interquartile range, while categorical data as absolute numbers and percentages.

To analyze the relationships between parental education, exposure to risk factors and the three outcomes of interest, a path analysis was conducted. This statistical technique is commonly used to estimate the structural relationship between multiple variables by disentangling the direct and indirect effects on the variables of interest [25,26]. Due to the dichotomous nature of the three outcomes, generalized structural equation modeling (GSEM) were applied. A logit link function was used for all the observed variables following a Bernoulli distribution and the estimated path coefficients can be interpreted analogously to regression coefficients (i.e., exponentiated coefficients are odds ratios). Although this approach has multiple advantages, GSEM does not provide indirect effects and goodness-of-fit indicators between variables. To overcome this hindrance, the indirect effects of parental education on the health outcomes mediated by the risk factors were manually calculated. For assessment of the indirect effects, bootstrapping procedure was applied.

All models were controlled for the study (Viadana/Palermo): child's age, gender, and parent who answered the questionnaire (mother, father or both).

Multicollinearity analysis was performed to rule out the possibility of collinearity between the variables. Variables with tolerance <0.4 (variance inflation factor >2.5) were discarded from the analyses.

Participants with at least one missing value were excluded. To investigate the potential bias from the exclusion of these participants, the main analyses were repeated, imputing missing values via multiple imputation method.

Moreover, to verify that the results were not influenced by the chosen cut-off, sensitivity analyses were carried out:

- Replacing the dichotomous variable on crowding index (>1) with the corresponding quantitative variable;
- Changing the cut-off for number of children with "one child" vs. "two or more children" and also replacing it with the corresponding quantitative variable;
- Changing the cut-off for parental education considering "low education" as no education and primary school, and "high education" as lower secondary school or above. Furthermore, an additional analysis was repeated considering "low education" as no education and up to high school, while "high education" as university degrees and doctorates.

All statistical analyses were performed using STATA (version 13) and SAS (version 9.4), and a *p*-value of <0.05 was considered as statistically significant.

2.8. Ethics Statement

The Viadana study protocol was approved by the local ethics committee of the National Health Service Mantua (Azienda Sanitaria Locale di Mantova, Italy).

The Palermo study was approved by the Institutional Ethical Committee (University Hospital of Palermo, Italy). All parents of the invited children signed a written informed consent form.

3. Results

3.1. Characteristics of Study Participants

Table 1 shows the distribution of children's and family characteristics, environmental factors and smoke exposure of the pooled sample (N = 2687). The questionnaires were mainly filled in by the mothers (61.1% mother only and 30.1% both parents) and almost half of them (53.3%) had completed at least high school. The sample was balanced in gender (52.1% males), with a median age of 12 years [Q1–Q3: 11–13] and 16.3% children were categorized as obese.

Children who reported PDA were 9.2%, while those using medications to treat their condition were 5.6%. Considering those that in the last 12 months had at least a wheezing or whistling episode, this led to a 2.5% of the sample with CA, while considering a less restrictive definition for CA the percentage increased to 5.1%. A total of 23.3% of the children had CAR.

Looking at the family characteristics, most of the children had at least one sibling (82.4%) and 34.3% had at least one room at their own disposal. Exposure to environmental factors were 19.2% for high traffic, 13.0% for mold/dampness in the child's bedroom and 24.0% for pets. Considering passive smoke exposure, 9.8% of the mothers smoked during pregnancy, while almost half of the fathers (47.0%) smoked instead. About 29.6% of the children were exposed to early ETS and 37.8% had somebody that currently smoked into the house.

	Sample
	N = 2687
Person who answered the questionnaire, <i>n</i> (%)	
Mother	1604 (61.1)
Father Both parents	233 (8.9) 789 (30.1)
Parental education † (high education), <i>n</i> (%)	1365 (53.3)
Children's characteristics	
Gender (male), <i>n</i> (%)	1400 (52.1)
Age (years), median (Q1–Q3)	12 (11–13)
BMI z-score, median (Q1–Q3)	0.76 (-0.13-1.63)
Obese (yes), <i>n</i> (%)	408 (16.3)
Acute respiratory diseases (<i>bronchitis, asthmatic bronchitis, bronchiolitis, pneumonia</i>) in the first 2 years of life (yes), <i>n</i> (%)	907 (34.9)
Wheezing or whistling in his/her chest at any time in the past (yes), n (%)	577 (21.6)
Wheezing or whistling in his/her chest in the last 12 months (yes), n (%)	141 (5.3)
Physician diagnosed asthma (PDA) (yes), <i>n</i> (%)	244 (9.2)
Asthma medications in the last 12 months (yes), n (%)	145 (5.6)
Current asthma (more restrictive definition) ‡ (yes), n (%)	66 (2.5)
Current asthma (less restrictive definition) § (yes), n (%)	137 (5.1)
Current allergic rhinitis (presence of sneezing or a runny or blocked nose without a cold or flu in the last 12 months) (yes), n (%)	620 (23.3)
Family characteristics	
Number of children, median (Q1–Q3)	2 (2–3)
Crowding index (≤ 1), <i>n</i> (%)	894 (34.3)
Environmental factors	
High traffic level near home (yes), n (%)	513 (19.2)
Mould/dampness in the child's bedroom (yes), <i>n</i> (%)	341 (13.0)
Pets (yes), <i>n</i> (%)	612 (24.0)
Smoke exposure	
Maternal smoking during pregnancy (yes), <i>n</i> (%)	261 (9.8)
Paternal smoking during pregnancy (yes), n (%)	1225 (47.0)
Early ETS in the first two years of life (yes), n (%)	756 (29.6)
Current smoker(s) (somebody smoking indoor), n (%)	990 (37.8)

Table 1. Description of the pooled sample.

Note: † Parental education: highest educational level of the parent who filled in the questionnaire. In the case both parents answered the questionnaire together, the highest degree between the two was considered; BMI: body mass index; PDA: physician-diagnosed asthma; ‡ PDA and at least one asthma symptom or having an asthma attack in the last 12 months, and currently taking asthma medications; § PDA and at least one asthma symptom or having an asthma attack in the last 12 months, or currently taking asthma medications; ETS: environmental tobacco smoke; Q1: first quartile; Q3: third quartile.

3.2. Effects of Parental Education on Risk Factors

Figures 3–5 show the path diagrams of the GSEM models concerning the relationships between parental education, risk factors and the three explored outcomes.

The educational level attained by parents did not influence either the likelihood of obesity for their children (coefficient t = 0.1207, p = 0.277) nor the environmental charac-

teristics of the place where they lived (traffic: 0.0154, p = 0.878; mold/dampness: 0.0085, p = 0.942; pets: -0.0172, p = 0.855).

A lower parental educational level was associated with the overcrowding of the dwelling (1.1263, p < 0.001), as well as with a higher number of children in the household (0.6229, p < 0.001). Moreover, the lower educational level of parents strongly affected their smoking behaviors across their whole lifespan. Indeed, it was associated with higher exposure to passive smoke during pregnancy (maternal: 0.4697, p < 0.001; paternal: 0.4854, p < 0.001), during the two first years of children's life (0.5897, p < 0.001) and currently (0.6998, p < 0.001).

3.3. Effects on PDA

Although the parental education level significantly influenced the number of children in the family (0.6229, p < 0.001) and the crowding index (1.1263, p < 0.001), the indirect effects of parental education on PDA, mediated by these factors, were not significant (respectively 0.1821, p = 0.164; 0.0076, p = 0.972) (Figure 3).

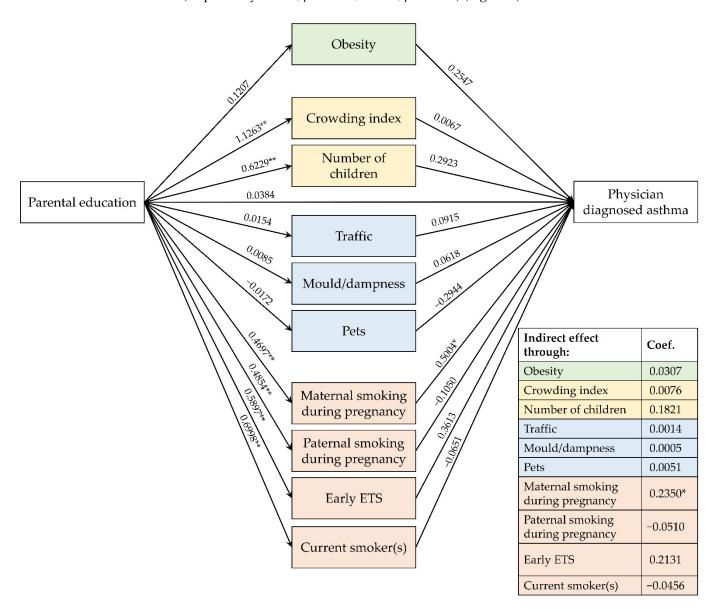


Figure 3. Path diagram of the relationships between parental education, risk factors and physiciandiagnosed asthma. Note. ETS: Environmental tobacco smoke; * p < 0.05; ** p < 0.01.

Moreover, even though the parental educational level did not directly affect the risk of their children to receive PDA (0.0384, p = 0.816), it had an indirect effect mediated by the maternal smoking during pregnancy (0.2350, p = 0.021).

3.4. Effects on CA

No significant direct nor indirect effects were found for parental educational level and CA (Figure 4). However, it is still worth noting the indirect effect of parental education on CA was mediated by maternal smoking during pregnancy even if it did not reach statistical significance (0.3384, p = 0.098).

Even when a less restrictive definition of CA was applied, no significant direct nor indirect effects were found for parental educational level. In this case, it needs to be highlighted that the presence of a direct effect of early ETS (0.5041, p = 0.051) and an indirect effect of parental education were mediated by early ETS (0.2972, p = 0.095), even if they did not reach statistical significance (Supplementary Table S1).

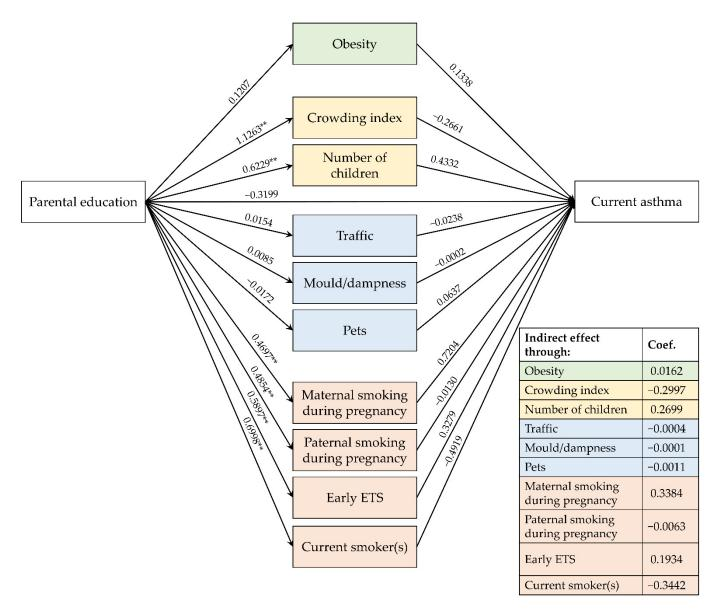


Figure 4. Path diagram of the relationships between parental education, risk factors and current asthma. Note. ETS: environmental tobacco smoke; ** p < 0.01.

3.5. Effects on CAR

Children's risk of suffering from CAR was higher if mold/dampness were present in their bedroom (0.4024, p = 0.008) and if exposed to early ETS (0.3395; p = 0.020) (Figure 5). Even though parental education level did not influence directly the risk of CAR (-0.0256; p = 0.823), it had an indirect effect mediated by early ETS (0.2002; p = 0.027).

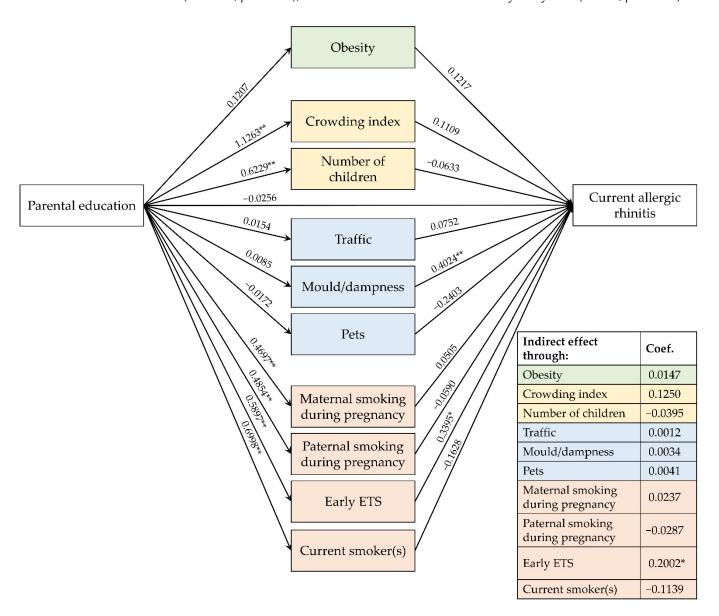


Figure 5. Path diagram of the relationships between parental education, risk factors and current allergic rhinitis. Note. ETS: environmental tobacco smoke; * p < 0.05; ** p < 0.01.

3.6. Sensitivity Analysis

The results were confirmed when analyses were repeated after multiple imputation of missing values (Supplementary Table S2), and when the discrete quantitative variable for the crowding index was used instead of the dichotomous one (Supplementary Table S3).

When the number of children in the family was dichotomized as "one child" vs. "two or more children", the results were confirmed but the direct effect of parental education on number of children was no more significant (0.1249, p = 0.324) (Supplementary Table S4). Interestingly, when the discrete quantitative number of children in the family was used, a significant direct effect of it was observed on PDA (0.1947, p = 0.303), and the indirect effect

of parental education through the number of children was borderline significant for PDA (0.0481, p = 0.057) and for CA (0.0663, p = 0.050) (Supplementary Table S4).

Changing the cut-off for parental education had some drawback. When the cut-off was set to no education plus primary school vs. lower secondary school or above, the direct effect of parental education on paternal smoking during pregnancy was no more statistically significant (-0.0434, p = 0.764) (Supplementary Tables S5–S7). The indirect effect of parental education through maternal smoking on PDA and through early ETS on CAR were weakened (0.2993, p = 0.059 and 0.1315, p = 0.60, respectively) (Supplementary Tables S5 and S7). Modifying the categorization for parental education as no education and up to high school vs. university degree plus doctorate, the direct effect of parental education on number of children was no more significant (0.2908, p = 0.052), but the indirect effects of it through maternal smoking on PDA and through early ETS on CAR were preserved (0.4303, p = 0.049 and 0.244, p = 0.015, respectively) (Supplementary Tables S5 and S7). No significant changes were observed for CA (Supplementary Table S6). In light of these results, it should be pointed out that the two categories of parental education with higher percentages were lower secondary school (38.2%) and high school (42.7%). For this reason, parental education was defined keeping separate those two categories; bringing them together resulted in an unbalanced variable for parental education (with only 8.5% and 10.6% in a category, respectively).

4. Discussion

Through path analysis, we revealed an indirect effect of parental education on PDA in children mediated by maternal smoking during pregnancy and on CAR mediated by early ETS. We also found that parental education did not directly affect the risk of their children to receive an asthma diagnosis nor to have CAR, and that although it significantly influenced the number of children in the family and the crowding index, the indirect effects mediated by these risk factors were not significant on those outcomes. No significant direct or indirect effects of parental education were found on CA.

Socioeconomically deprived groups usually face increased exposure to environmental risk factors, which may enhance susceptibility to the development of allergic respiratory diseases. Indeed, in a prospective birth cohort study an inverse relation between SEP and asthma and rhinitis has been found in children at age four [27]. It can be argued that parents with lower SEP often adopt unhealthy behavior like smoking during pregnancy and continuing to do so afterwards [28]. On the other hand, the favorable life-style of parents with high SEP appears to prevent the development of respiratory allergic disorders in their children, such as aeroallergen sensitization, lifetime prevalence of hay fever and asthma [29]. Parental education is a proxy of SEP, and it has been used as an indicator of adult SEP [9].

We found that parental education did not directly affect the risk of children to receive an asthma diagnosis. Our results are in line with those of the PATY study that did not find a significant association between parental education and prevalence of PDA in children aged 6–12 years [11]. However, we revealed an indirect effect of parental education on PDA in children mediated by maternal smoking during pregnancy. Exposure to maternal smoking in utero has been clearly associated with PDA in early life [30,31]. There is also evidence that association between maternal smoking during pregnancy and PDA in children was significant even when adjusting for parental education [32]. However, to the best our knowledge, no studies have extrapolated indirect effect of parental education, mediated be, on PDA.

Although the parental education significantly influenced the number of children in the family and the crowding index in the current study, its indirect effects on PDA, mediated by these factors, were not significant. Previous studies indicated an association of household crowding with asthma [33], likely due to a high exposure to indoor allergens in crowded households. Despite differences in study design and population, other studies failed in finding a statistically significant association between crowding and PDA [34]. These results

could suggest that parental education may weaken the association between crowding and PDA, but our data do not support this hypothesis.

No significant direct or indirect effects were found for parental education and CA. This might be ascribed to the low prevalence of CA in our study population (2.5%). Indeed, this variable was defined as the presence of PDA plus at least a wheezing or whistling episode in the last 12 months, plus use of asthma medications in the last 12 months. Nonetheless, in line with our results, a previous population-based cohort study [35] did not find any association between family SEP and asthma in school-aged children after correcting for other sociodemographic factors including a wide range of family SEP indicators such as parental educational level, net household income, financial difficulties, parental employment status and ethnic background. Noteworthily, prevalence of CA in that study population was higher than in our study (5.9%), likely because CA was defined as ever PDA combined with wheezing and use of asthma medications in the last 12 months [35].

In addition, in our study parental education did influence the risk of CAR through an indirect effect mediated by early ETS. Indeed, in a previous study on school-aged children, symptoms of CAR were more prevalent in children whose mother or father had not received university-level education [36]. However, this study cannot be properly compared with the current one, due to differences in design and population; furthermore, prevalence of CAR was higher than those reported in our study (40.0% vs. 23.3%). Conversely, the prevalence of allergic rhinitis symptoms increased from lowest to highest SEP in a population-based survey on pupils aged 13–14 years [37]. Similarly, a parental bachelor's degree was found to be a risk factor for allergic rhinitis in a web-based survey on 75,643 adolescents, likely thanks to better access to medical services with improved disease detection and raised disease diagnosis rate [38]. Again, differences in study design, population and outcome investigated make hard a comparison with the current findings.

One of the major limitations of the current study is the cross-sectional design, that did not allow to establish a temporal sequence relationship among risk factors and selected health outcomes. However, the problem of temporality does not seem be attributable to the first part of the causal chain, since parental education was attained previous than outcome assessment. The second important limitation is that the information on respiratory allergic outcomes was self-reported and was not verified by objective assessment. However, information on symptoms was provided through standardized and validated questionnairebased definitions. At last, although several studies used education of the parents as a proxy for SEP, this variable does not necessarily reflect the SEP of children in the household. Indeed, it should be pointed out that measures of parental SEP may account for only part of the effects of social disadvantage on child health. Another possible variable that may affect the social disadvantage on child health could be parental occupational status. However, this information was available only in one of the two studies considered in the present work, so it was not possible to estimate the potential effect of parental occupation.

To our knowledge no studies have investigated the relationship between parental education and respiratory allergic diseases in childhood by means of path-analytical models. The major benefit of path analysis is that it efficiently estimates both the direct and indirect effects of the mediation process [39]. Furthermore, this approach allowed us to simultaneously consider each variable as both a predictor and an outcome according to its role in each part of the model, thus making a more realistic overview of the phenomenon of interest [25]. Another strength of the current study is the large, population-based sample. This afforded the use of a model in which many relationships among selected variables were assessed simultaneously. Indeed, pooling the data was a valuable strategy allowing us to address research questions that the individual surveys could not answer. Notably, the harmonization process of the two surveys was built upon established steps guided by the Maelstrom Research guidelines for retrospective data harmonization [20]. Lastly, multiple imputations were used to address missing information, but results did not change in the sensitivity analysis.

5. Conclusions

In summary, by means of path analysis, we were able to reveal an indirect effect of parental education on PDA in children mediated by maternal smoking during pregnancy. This result adds more evidence that social disadvantage on childhood asthma encompasses environmental risk factors including tobacco smoke exposure in utero.

Health policies must focus on smoking cessation especially during pregnancy, which is a vulnerable window of exposure [40]. In this context, ad-hoc training courses for promoting smoking cessation should be implemented among primary care physicians [41]. The present study identifies preventable risk factors for which there are available and effective evidence-based interventions.

Supplementary Materials: The following supporting information can be downloaded at: https:// www.mdpi.com/article/10.3390/ijerph192114551/s1, Table S1: Direct and indirect effects on current asthma defined as physician diagnosed asthma (PDA) plus wheezing or whistling in the last 12 months or PDA plus asthma medications in the last 12 months. ETS: Environmental Tobacco Smoke; Table S2: Direct and indirect effects on outcomes (physician diagnosed asthma, current asthma and current allergic rhinitis) after multiple imputation for missing values. ETS: Environmental Tobacco Smoke; Table S3: Direct and indirect effects on outcomes (physician diagnosed asthma, current asthma and current allergic rhinitis) using quantitative variable for crowding index. ETS: Environmental Tobacco Smoke; Table S4: Direct and indirect effects on outcomes (physician diagnosed asthma, current asthma and current allergic rhinitis) changing the cut-off for number of children in the family to 'one child' vs. 'two or more children' or using actual quantitative variable. ETS: Environmental Tobacco Smoke; Table S5: Direct and indirect effects on physician diagnosed asthma (PDA) using different cut-off for defining parental education. ETS: Environmental Tobacco Smoke; Table S6: Direct and indirect effects on current asthma (CA) using different cut-off for defining parental education. ETS: Environmental Tobacco Smoke; Table S7: Direct and indirect effects on current allergic rhinitis (CAR) using different cut-off for defining parental education. ETS: Environmental Tobacco Smoke.

Author Contributions: Conceptualization, I.R., G.C., S.L.G. and B.C.; data curation, I.R.; formal analysis, I.R. and B.C.; methodology, I.R., G.C., S.L.G. and B.C.; software, B.C.; writing—original draft, I.R., G.C., G.F., S.L.G. and B.C.; writing—review & editing, I.R., G.C., G.F., F.C., A.M., P.M., P.R., N.M., S.L.G. and B.C. All authors have read and agreed to the published version of the manuscript.

Funding: This research received no external funding.

Institutional Review Board Statement: The study was conducted in accordance with the Declaration of Helsinki. The Viadana's study protocol was approved by the ethics committee of the National Health Service Mantua (Azienda Sanitaria Locale di Mantova). The Palermo study was approved by the Institutional Ethical Committee (University Hospital of Palermo, Italy).

Informed Consent Statement: Informed consent was obtained from all subjects involved in the study.

Data Availability Statement: The data that support the findings of this study are available from the corresponding authors upon reasonable request.

Acknowledgments: The Viadana study was funded by the Azienda Sanitaria Locale Mantova and by the province of Mantova.

Conflicts of Interest: The authors declare no conflict of interest. The funders had no role in the design of the study; in the collection, analyses, or interpretation of data; in the writing of the manuscript; or in the decision to publish the results.

References

- 1. Ferrante, G.; La Grutta, S. The Burden of Pediatric Asthma. Front. Pediatr. 2018, 6, 186. [CrossRef]
- Cibella, F.; Ferrante, G.; Cuttitta, G.; Bucchieri, S.; Melis, M.R.; La Grutta, S.; Viegi, G. The Burden of Rhinitis and Rhinoconjunctivitis in Adolescents. *Allergy Asthma Immunol. Res.* 2015, 7, 44–50. [CrossRef] [PubMed]
- Lai, C.K.W.; Beasley, R.; Crane, J.; Foliaki, S.; Shah, J.; Weiland, S. International Study of Asthma and Allergies in Childhood Phase Three Study Group, Global variation in the prevalence and severity of asthma symptoms: Phase three of the International Study of Asthma and Allergies in Childhood (ISAAC). *Thorax* 2009, 64, 476–483. [CrossRef] [PubMed]

- Strachan, D.; Sibbald, B.; Weiland, S.; Aït-Khaled, N.; Anabwani, G.; Anderson, H.R.; Asher, M.I.; Beasley, R.; Björkstén, B.; Burr, M.; et al. Worldwide variations in prevalence of symptoms of allergic rhinoconjunctivitis in children: The International Study of Asthma and Allergies in Childhood (ISAAC). *Pediatr. Allergy Immunol. Off. Publ. Eur. Soc. Pediatr. Allergy Immunol.* 1997, 8, 161–176. [CrossRef] [PubMed]
- 5. Irwin, A.; Valentine, N.; Brown, C.; Loewenson, R.; Solar, O.; Brown, H.; Koller, T.; Vega, J. The commission on social determinants of health: Tackling the social roots of health inequities. *PLoS Med.* **2006**, *3*, e106. [CrossRef] [PubMed]
- 6. Hammer-Helmich, L.; Linneberg, A.; Thomsen, S.F.; Glümer, C. Association between parental socioeconomic position and prevalence of asthma, atopic eczema and hay fever in children. *Scand. J. Public Health* **2014**, *42*, 120–127. [CrossRef]
- Mackenbach, J.P.; Stirbu, I.; Roskam, A.-J.R.; Schaap, M.M.; Menvielle, G.; Leinsalu, M.; Kunst, A.E.; European Union Working Group on Socioeconomic Inequalities in Health. Socioeconomic inequalities in health in 22 European countries. *New Engl. J. Med.* 2008, 358, 2468–2481. [CrossRef]
- Pellegrini, M.; Rotolo, M.C.; La Grutta, S.; Cibella, F.; Garcia-Algar, O.; Bacosi, A.; Cuttitta, G.; Pacifici, R.; Pichini, S. Assessment of exposure to environmental tobacco smoke in young adolescents following implementation of smoke-free policy in Italy. *Forensic Sci. Int.* 2010, 196, 97–100. [CrossRef]
- 9. Oakes, J.M.; Rossi, P.H. The measurement of SES in health research: Current practice and steps toward a new approach. *Soc. Sci. Med.* (1982) **2003**, *56*, 769–784. [CrossRef]
- 10. Ruijsbroek, A.; Wijga, A.H.; Kerkhof, M.; Koppelman, G.H.; Smit, H.A.; Droomers, M. The development of socio-economic health differences in childhood: Results of the Dutch longitudinal PIAMA birth cohort. *BMC Public Health* **2011**, *11*, 225. [CrossRef]
- Gehring, U.; Pattenden, S.; Slachtova, H.; Antova, T.; Braun-Fahrländer, C.; Fabianova, E.; Fletcher, T.; Galassi, C.; Hoek, G.; Kuzmin, S.V.; et al. Parental education and children's respiratory and allergic symptoms in the Pollution and the Young (PATY) study. *Eur. Respir. J.* 2006, *27*, 95–107. [CrossRef] [PubMed]
- 12. Simoni, M.; Lombardi, E.; Berti, G.; Rusconi, F.; La Grutta, S.; Piffer, S.; Petronio, M.; Galassi, C.; Forastiere, F.; Viegi, G.; et al. Mould/dampness exposure at home is associated with respiratory disorders in Italian children and adolescents: The SIDRIA-2 Study. *Occup. Environ. Med.* **2005**, *62*, 616–622. [CrossRef] [PubMed]
- 13. Parmes, E.; Pesce, G.; Sabel, C.E.; Baldacci, S.; Bono, R.; Brescianini, S.; D'Ippolito, C.; Hanke, W.; Horvat, M.; Liedes, H.; et al. Influence of residential land cover on childhood allergic and respiratory symptoms and diseases: Evidence from 9 European cohorts. *Environ. Res.* **2020**, *183*, 108953. [CrossRef] [PubMed]
- 14. Gonzalez-Barcala, F.J.; Pertega, S.; Garnelo, L.; Castro, T.P.; Sampedro, M.; Lastres, J.S.; San Jose Gonzalez, M.A.; Bamonde, L.; Valdes, L.; Carreira, J.-M.; et al. Truck traffic related air pollution associated with asthma symptoms in young boys: A cross-sectional study. *Public Health* **2013**, *127*, 275–281. [CrossRef] [PubMed]
- 15. Sullivan, K.; Thakur, N. Structural and Social Determinants of Health in Asthma in Developed Economies: A Scoping Review of Literature Published between 2014 and 2019. *Curr. Allergy Asthma Rep.* **2020**, *20*, 5. [CrossRef] [PubMed]
- Pesce, G.; Bugiani, M.; Marcon, A.; Marchetti, P.; Carosso, A.; Accordini, S.; Antonicelli, L.; Cogliani, E.; Pirina, P.; Pocetta, G.; et al. Geo-climatic heterogeneity in self-reported asthma, allergic rhinitis and chronic bronchitis in Italy. *Sci. Total Environ.* 2016, 544, 645–652. [CrossRef]
- Marcon, A.; Panunzi, S.; Stafoggia MBadaloni, C.; de Hoogh, K.; Guarda, L.; Locatelli, F.; Silocchi, C.; Ricci, P.; Marchetti, P. Spatial variability of nitrogen dioxide and formaldehyde and residential exposure of children in the industrial area of Viadana, Northern Italy. *Environ. Sci. Pollut. Res.* 2021, 28, 28096–28106. [CrossRef]
- 18. de Marco, R.; Marcon, A.; Rava, M.; Cazzoletti, L.; Pironi, V.; Silocchi, C.; Ricci, P. Proximity to chipboard industries increases the risk of respiratory and irritation symptoms in children: The Viadana study. *Sci. Total Environ.* **2010**, *408*, 511–517. [CrossRef]
- 19. Cibella, F.; Cuttitta, G.; La Grutta, S.; Melis, M.R.; Lospalluti, M.L.; Uasuf, C.G.; Bucchieri, S.; Viegi, G. Proportional Venn diagram and determinants of allergic respiratory diseases in Italian adolescents. *Pediatr. Allergy Immunol. Off. Publ. Eur. Soc. Pediatr. Allergy Immunol.* 2011, 22 Pt 1, 60–68. [CrossRef]
- Fortier, I.; Raina, P.; Van den Heuvel, E.R.; Griffith, L.E.; Craig, C.; Saliba, M.; Doiron, D.; Stolk, R.P.; Knoppers, B.M.; Ferretti, V.; et al. Maelstrom Research guidelines for rigorous retrospective data harmonization. *Int. J. Epidemiol.* 2017, 46, 103–105. [CrossRef]
- Galassi, C.; De Sario, M.; Biggeri, A.; Bisanti, L.; Chellini, E.; Ciccone, G.; Petronio, M.G.; Piffer, S.; Sestini, P.; Rusconi, F.; et al. Changes in Prevalence of Asthma and Allergies among Children and Adolescents in Italy: 1994–2002. *Pediatrics* 2006, 117, 34–42. [CrossRef]
- 22. Beasley, R. Worldwide variation in prevalence of symptoms of asthma, allergic rhinoconjunctivitis, and atopic eczema: The International Study of Asthma and Allergies in Childhood (ISAAC) Steering Committee. *Lancet* **1998**, *351*, 1225–1232. [CrossRef]
- WHO. Tools and Toolkits. Available online: https://www.who.int/toolkits/growth-reference-data-for-5to19-years/indicators/ bmi-for-age (accessed on 10 September 2022).
- Audino, P.; La Grutta, S.; Cibella, F.; La Grutta, S.; Melis, M.R.; Bucchieri, S.; Alfano, P.; Marcantonio, S.; Cuttitta, G. Rhinitis as a risk factor for depressive mood in pre-adolescents: A new approach to this relationship. *Pediatr. Allergy Immunol. Off. Publ. Eur. Soc. Pediatr. Allergy Immunol.* 2014, 25, 360–365. [CrossRef] [PubMed]
- 25. Kline, R.B. Principles and Practice of Structural Equation Modeling; Guilford Press: New York, NY, USA, 2010.
- Buldur, B.; Güvendi, O.N. Conceptual modelling of the factors affecting oral health-related quality of life in children: A path analysis. *Int. J. Paediatr. Dent.* 2020, 30, 181–192. [CrossRef] [PubMed]

- 27. Almqvist, C.; Pershagen, G.; Wickman, M. Low socioeconomic status as a risk factor for asthma, rhinitis and sensitization at 4 years in a birth cohort. *Clin. Exp. Allergy J. Br. Soc. Allergy Clin. Immunol.* **2005**, *35*, 612–618. [CrossRef]
- 28. Lannerö, E.; Kull, I.; Wickman, M.; Pershagen, G.; Nordvall, S.L. Environmental risk factors for allergy and socioeconomic status in a birth cohort (BAMSE). *Pediatr. Allergy Immunol. Off. Publ. Eur. Soc. Pediatr. Allergy Immunol.* **2002**, *13*, 182–187. [CrossRef]
- Bergmann, R.L.; Edenharter, G.; Bergmann, K.E.; Lau, S.; Wahn, U. Socioeconomic status is a risk factor for allergy in parents but not in their children. *Clin. Exp. Allergy J. Br. Soc. Allergy Clin. Immunol.* 2000, 30, 1740–1745. [CrossRef]
- 30. Lannerö, E.; Wickman, M.; Pershagen, G.; Nordvall, L. Maternal smoking during pregnancy increases the risk of recurrent wheezing during the first years of life (BAMSE). *Respir. Res.* 2006, 7, 3. [CrossRef]
- Grabenhenrich, L.B.; Gough, H.; Reich, A.; Eckers, N.; Zepp, F.; Nitsche, O.; Forster, J.; Schuster, A.; Schramm, D.; Bauer, C.-P.; et al. Early-life determinants of asthma from birth to age 20 years: A German birth cohort study. J. Allergy Clin. Immunol. 2014, 133, 979–988. [CrossRef]
- Thacher, J.D.; Gehring, U.; Gruzieva, O.; Standl, M.; Pershagen, G.; Bauer, C.-P.; Berdel, D.; Keller, T.; Koletzko, S.; Koppelman, G.H.; et al. Maternal Smoking during Pregnancy and Early Childhood and Development of Asthma and Rhinoconjunctivitis—A MeDALL Project. *Environ. Health Perspect.* 2018, 126, 047005. [CrossRef]
- Antova, T.; Pattenden, S.; Brunekreef, B.; Heinrich, J.; Rudnai, P.; Forastiere, F.; Luttmann-Gibson, H.; Grize, L.; Katsnelson, B.; Moshammer, H.; et al. Exposure to indoor mould and children's respiratory health in the PATY study. *J. Epidemiol. Community Health* 2008, 62, 708–714. [CrossRef] [PubMed]
- Kutzora, S.; Puerto Valencia, L.; Weber, A.; Huß, J.; Hendrowarsito, L.; Nennstiel-Ratzel, U.; Herr, C.; Heinze, S. Residential crowding and asthma in preschool children, a cross-sectional study. *Allergol. Et Immunopathol.* 2019, 47, 386–400. [CrossRef] [PubMed]
- 35. Yang-Huang, J.; van Grieken, A.; van Meel, E.R.; He, H.; de Jongste, J.C.; Duijts, L.; Raat, H. Sociodemographic factors, current asthma and lung function in an urban child population. *Eur. J. Clin. Investig.* **2020**, *50*, e13277. [CrossRef] [PubMed]
- Georgy, V.; Fahim, H.I.; El-Gaafary, M.; Walters, S. Prevalence and socioeconomic associations of asthma and allergic rhinitis in northern [corrected] Africa. *Eur. Respir. J.* 2006, 28, 756–762. [CrossRef]
- Mercer, M.J.; Joubert, G.; Ehrlich, R.I.; Nelson, H.; Poyser, M.A.; Puterman, A.; Weinberg, E.G. Socioeconomic status and prevalence of allergic rhinitis and atopic eczema symptoms in young adolescents. *Pediatr. Allergy Immunol. Off. Publ. Eur. Soc. Pediatr. Allergy Immunol.* 2004, 15, 234–241. [CrossRef]
- Lee, K.-S.; Rha, Y.-H.; Oh, I.-H.; Choi, Y.-S.; Choi, S.-H. Socioeconomic and sociodemographic factors related to allergic diseases in Korean adolescents based on the Seventh Korea Youth Risk Behavior Web-based Survey: A cross-sectional study. *BMC Pediatr.* 2016, 16, 19. [CrossRef]
- Sánchez, B.N.; Budtz-Jørgensen, E.; Ryan, L.M.; Hu, H. Structural Equation Models. J. Am. Stat. Assoc. 2005, 100, 1443–1455. [CrossRef]
- 40. Ferrante, G.; Antona, R.; Malizia, V.; Montalbano, L.; Corsello, G.; La Grutta, S. Smoke exposure as a risk factor for asthma in childhood: A review of current evidence. *Allergy Asthma Proc.* **2014**, *35*, 454–461. [CrossRef]
- Cilluffo, G.; Ferrante, G.; Cutrera, R.; Piacentini, G.; Bignamini, E.; Landi, M.; Martucci, P.; Morcaldi, L.; Midulla, F.; Viegi, G.; et al. Barriers and incentives for Italian paediatricians to become smoking cessation promoters: A GARD-Italy Demonstration Project. J. Thorac. Dis. 2020, 12, 6868–6879. [CrossRef]