

MDPI

Article

The Moderating Effect of Contact with Children on the Relationship between Adverse Childhood Experiences and Depression in Adulthood among a Chinese Adult Population

Yufeng Zhao 1,2, Dianxi Wang 3,* and Feilun Du 2

- School of Sociology and Ethnology, University of Chinese Academy of Social Sciences, Beijing 102488, China; 20210001@ucass.edu.cn
- ² Institute of Social Development, Chinese Academy of Macroeconomic Research, Beijing 100038, China; dufeilun@sina.com
- School of Marxism, Beijing Sport University, Beijing 100084, China
- * Correspondence: dianxiwang@bsu.edu.cn; Tel.: +86-152-1071-9921

Abstract: The effect of adverse childhood experiences (ACEs) on depression in adulthood has been identified in many studies; however, the underlying mechanisms remain unclear. To understand the moderating effect of ACEs on depression, a moderation analysis using the interaction effect model was performed based on data obtained from the China Health and Retirement Longitudinal Study. This study found that people with ACEs had significantly lower depression scores than those without ACEs, particularly in categories such as physical abuse, emotional neglect, sibling death, parental illness/disability, parental depression, hunger, violence, and bullying. In addition, the results indicated that contact with children moderated the relationship between ACEs and depression in adulthood. Increased levels of contact with children reduced the adverse effects of parental drug abuse and the experience of starvation, but not physical abuse. This study highlights the role of family support in eliminating health disparities, which can reduce the effects of ACEs on depression in adulthood.

Keywords: adverse childhood experiences; depression; contact with children; adulthood



Citation: Zhao, Y.; Wang, D.; Du, F. The Moderating Effect of Contact with Children on the Relationship between Adverse Childhood Experiences and Depression in Adulthood among a Chinese Adult Population. *Int. J. Environ. Res. Public Health* 2022, 19, 8901. https://doi.org/10.3390/ijerph19158901

Academic Editors: Dylan B. Jackson, Alexander Testa and Michael G. Vaughn

Received: 14 June 2022 Accepted: 20 July 2022 Published: 22 July 2022

Publisher's Note: MDPI stays neutral with regard to jurisdictional claims in published maps and institutional affiliations.



Copyright: © 2022 by the authors. Licensee MDPI, Basel, Switzerland. This article is an open access article distributed under the terms and conditions of the Creative Commons Attribution (CC BY) license (https://creativecommons.org/licenses/by/4.0/).

1. Introduction

Substantial empirical evidence from multiple countries has demonstrated that adverse childhood experiences (ACEs) are highly correlated with depression in adulthood [1–3]. For example, scholars have long believed that ACEs may enhance vulnerability to psychological development throughout the course of a person's life, specifically depression [4–8]. In addition, some meta-analyses confirm that a history of ACEs significantly increases the risk of depression and anxiety in adulthood [9–13]. These results underscore the importance of evaluating the negative effects of ACEs.

The existing literature has also examined the effects of different types of ACEs on depression. Of the various ACEs in the literature, childhood physical and sexual abuse and a history of family violence showed the strongest relationships with anxiety disorders later in life [10,12,14]. Researchers found that childhood verbal and emotional abuse increased the risk of depression [15–17]. Sachs-Ericsson et al. [18] also found people who were verbally abused had 1.6 times as many symptoms of depression and anxiety as those who had not been verbally abused and were twice as likely to have experienced a mood or anxiety disorder in their lifetime. Adolescents who experienced peer isolation and emotional neglect were found to be most at risk of symptoms of depression and anxiety [19]. Symptom severity and major depressive episodes were greater for those who experienced community violence and family distress [20]. In addition, Cavanaugh and Nelson [21] found that Black American adults who reported any of the five types of child abuse/neglect

or any of the five types of family dysfunction had a greater risk of major depression in the past year.

Some scholars have discussed the influencing mechanisms and factors alleviating the effect of ACEs, as many individuals experience ACEs without developing depression and other psychological problems. Many studies have identified multiple factors that reduce the effect of ACEs on depression. For example, some scholars have found that positive childhood experiences at home and school protect at-risk adolescents against mental health problems [22]. Mindfulness is a cognitive resource that protects people against symptoms of psychological distress [23]. Self-esteem mediates the negative correlation between child maltreatment and depressive symptoms and protects against the adverse effects of early adversity exposure on mental health [24]. Researchers have also found that resilience moderates the association between ACEs and depression, and that the association between ACEs and depression is stronger in low-resilience individuals than in high-resilience individuals [25]. Some scholars have found that religious service attendance and ethnic identity are protective factors for the effects of ACEs on depression [21].

Moreover, some studies revealed that the effect of ACEs on depression may be reduced by managing current stressors and building psychological resilience [26]. Interventions that focus on improving emotion-regulation skills might provide an efficient "transdiagnostic" treatment strategy for psychological and physical health problems [27]. A longitudinal study on acculturation stress and the relationship between ACEs and depression in a sample of young adult Hispanic immigrants indicated that ACEs predicted depressive symptoms and revealed significant mediating and moderating effects of cumulative and distinct facets of acculturation stress [28].

In China, children's experiences are gradually being diversified due to social transformation. In 2021, the number of rural migrant workers in cities reached 290 million [29]. Children left behind in rural areas are often looked after by their grandparents, while some children move to cities with their parents and face a life of displacement [30,31]. Furthermore, the family structure in China is changing, and the divorce rate is increasing annually; the crude divorce rate rose from 1.1% in 1987 to 3.1% in 2020 [32,33]. Moreover, as the divorce rate rises, the phenomenon of remarriage also increases; data show that the remarriage rate after divorce reached 60%, and the divorce rate after remarriage was as high as 80% in 2020 [33]. Evidently, the proportion of children who suffered from family changes increased, and it was found that children in single-parent households or restructured families were more likely to have negative family experiences [34]. Thus, as Chinese families diversify, the effect of ACEs on adulthood becomes particularly important.

In summation, the existing literature analyzes various aspects of the relationship between ACEs and mental health outcomes in adulthood, revealing that adverse experiences in early life are likely to cause depression in adulthood. However, the mechanisms and mitigating factors of the effect of ACEs on depression in adults remain unclear. Some studies examined the effects of intergenerational transmission of ACEs and found that higher parental childhood adversity scores were associated with higher children's depression [35], while parents' positive childhood experiences counteract intergenerational ACEs [36]. However, the bridging effect of intergenerational communication on mental health disadvantages caused by ACEs has not yet been established. Identifying this effect could facilitate a better understanding of the role of ACEs on adult mental health outcomes. Therefore, this study focuses on the effects of ACEs in adult depression, particularly emphasizing the inhibitory effect of contact with children on adult depression. The following research hypotheses were established:

Research hypothesis 1: ACEs have a significant effect on depression, and adults who experienced ACEs are at a higher risk of depression than those who did not experience ACEs.

Research hypothesis 2: Contact with children mitigates the effects of ACEs on depression in adulthood, and communication with their children reduces the risk of developing depression in some individuals who experienced ACEs.

2. Materials and Methods

2.1. *Data*

This study used data from the China Health and Retirement Longitudinal Study (more detailed information about CHARLS can be found at http://charls.pku.edu.cn/zh-CN (accessed on 3 May 2022)) conducted by the National School of Development at Peking University. The survey adopted the method of multi-stage sampling. Respondents were selected from 28 provinces (autonomous regions and municipalities) in China in 2011, and follow-up surveys were conducted in 2013, 2014, 2015, and 2018. Information on the respondents' ACEs was obtained from the 2014 survey. Respondents in this survey retrospectively reported all ACEs, such as physical abuse, emotional neglect, experiencing parental death, divorce, and substance abuse. In addition, the 2015 follow-up survey provided data on mental health in adulthood, and we pooled the two parts of the variables together. Therefore, this survey provided a reliable database to analyze the effect of ACEs on individuals' depression. After excluding cases with missing data, the final valid sample for this study was 11,564. The average age of respondents was 57.49, with the youngest being 30 and the oldest being 84. The distribution of the selected samples is shown in Table 1.

| Table 1. The samp | le distribution of | this study | y (N = 11,564). |
|--------------------------|--------------------|------------|-----------------|
|--------------------------|--------------------|------------|-----------------|

| Variables | | Frequency | Percent (%) |
|------------------------|------------------------|-----------|-------------|
| Sex | Male | 5501 | 47.57 |
| | Female | 6063 | 52.43 |
| Ethnic | Minority ethnic groups | 913 | 7.90 |
| | Han ethnic groups | 10,651 | 92.10 |
| Hukou type | Rural | 10,709 | 92.61 |
| | Urban | 855 | 7.39 |
| Education level | Elementary and below | 6672 | 57.70 |
| | Middle school | 3257 | 28.16 |
| | High school | 1312 | 11.35 |
| | College or above | 323 | 2.79 |
| Religious belief | No religion | 10,453 | 90.39 |
| <u> </u> | Religious affiliation | 1111 | 9.61 |
| Political status | Non-party member | 10,402 | 89.95 |
| | Party member | 1162 | 10.05 |

2.2. Variables

2.2.1. Dependent Variable

The dependent variable of this study was the respondents' depression scores in adulthood based on the depression scores at the time of the survey. This study used the Depression Scale (CES-D) developed by Sirodff [37], which is a self-report scale designed to measure depressive symptomatology in the general population. Depression in adulthood was measured using a 10-item scale, including "I was bothered by things that don't usually bother me", "I had trouble keeping my mind on what I was doing", "I felt depressed", "I felt everything I did was an effort", "I felt hopeful about the future", "I felt fearful", "My sleep was restless", "I was happy", "I felt lonely", and "I could not get 'going'." The answers were rated on a four-point Likert scale (1 = "rarely or none of the time"; 4 = "most or all of the time"). Cronbach's alpha coefficient in this study was 0.795. The depression score was the total score of the above 10 items, with a minimum value of 2 and a maximum value of 40. Respondents with higher scores indicated higher levels of depression.

2.2.2. Independent and Control Variables

The independent variable was ACEs. Previous studies often used retrospective indicators that allow respondents to recall ACEs that occurred during childhood [38,39]. This study measured the following types of ACEs: physical abuse, emotional neglect, parental divorce, parental death, sibling death, parental drug abuse, parental alcoholism, parental

crime, parental illness/disability, parental depression, the experience of starvation, the experience of violence, and being bullied by schoolmates. All questions were dichotomous, with "Yes/No" response options to indicate whether the adverse event happened during childhood.

The control variables included sex (male = 1; female = 2), Hukou type (rural = 1; urban = 2), education level (elementary and below = 1; middle school = 2; high school = 3; college or above = 4), ethnic group (minority = 1; Han = 2), religious belief (no religion = 1; religious affiliation = 2), political status (non-party member = 1; party member = 2), and age (continuous variable).

2.2.3. Moderating Variable

Contact with children was included in the model as a moderating variable measured by the question "How often do you have contact with your own children either by phone, text message, mail, or email?" Options for response were "Almost every day", "2–3 times a week", "Once a week", "Every two weeks", "Once a month", "Once every three months", "Once every six months", "Once a year", and "Almost never". Higher values indicated more frequent contact with children. The maximum value was 9, and the minimum value was 1.

2.3. Statistical Analysis

This study used a *t*-test and an F-test to examine differences in depression scores among populations with different characteristics and people with and without ACEs. Using depression scores as the dependent variable, ordinary least squares (OLS) regression was applied to analyze the effect of childhood ACEs on depression scores in adulthood. Moreover, to examine the moderating effect of contact with children on ACEs and depression outcomes during adulthood, this study established the interaction of ACEs and contact with children. Model 1 included only control variables; Model 2 was the main effect model; Model 3 was the interaction effect model. All statistical analyses were conducted using STATA 15.0 (StataCorp LLC, College Station, TX, USA).

3. Results

3.1. Differences in Depression among People with Different Characteristics

Table 2 shows the average depression scores for different characteristic groups. Female depression scores were significantly higher than male scores. The depression scores of rural residents were significantly higher than those of urban residents. Respondents with a level of education of elementary school and below had the highest depression scores, followed by middle school, whereas respondents with a college or above education background had the lowest depression scores. The depression scores of minority ethnic groups were slightly higher than those of Han ethnic groups. However, there was no significant difference in depression scores between residents with and without religious beliefs and between party members and non-party members.

Table 3 presents the average depression scores for male and female respondents with different ACEs. We found that respondents who experienced physical abuse, emotional neglect, parental death, sibling death, parental illness/disability, parental depression, starvation, violence, and bullying had higher depression scores than those who did not. Male respondents with parental alcoholism and parental criminality scored significantly higher than those without these experiences. Female respondents who experienced parental divorce scored higher on depression without this experience. In addition, parental drug abuse was not significant among male or female respondents.

Table 2. The depression scores by demographic characteristics (N = 11,564).

| Categories – | | Depression Scores | | |
|--------------------|------------------------|-------------------------------|-------------|--|
| | | $(\mathbf{x} \pm \mathbf{s})$ | Test | |
| Sex# | Male | 16.604 ± 5.823 | 17 504 *** | |
| | Female | 18.521 ± 6.593 | -16.504 *** | |
| Hukou type# | Rural | 17.750 ± 6.360 | 0.500 *** | |
| • • | Urban | 15.844 ± 5.368 | 8.520 *** | |
| Education level + | Elementary and below | 18.593 ± 6.632 | | |
| | Middle school | 16.667 ± 5.733 | 1 40 77 *** | |
| | High school | 15.675 ± 5.259 | 148.77 *** | |
| | College or above | 14.628 ± 4.583 | | |
| Ethnic # | Minority ethnic groups | 17.717 ± 6.150 | 0.740.1 | |
| | Han ethnic groups | 17.599 ± 6.325 | 0.542 † | |
| Religious belief # | No religion | 17.644 ± 6.313 | 1.000 | |
| Ü | Religious affiliation | 17.279 ± 6.286 | -1.832 | |
| Political status # | Non-party member | 17.633 ± 6.324 | 1 000 | |
| | Party member | 17.394 ± 6.197 | -1.222 | |

Note: # Independent samples two-tailed *t*-test was used; + F-test was used; *** p < 0.001, † p < 0.1.

Table 3. The depression scores with different ACEs by sex.

| | | Male | 2 | Female | | All | |
|-------------------------------|-----------|--|-------------------|---|-------------------|--|-----------------|
| | | $(x \pm s)$ | t-Test | $(x \pm s)$ | <i>t-</i> Test | $(x \pm s)$ | t-Test |
| Physical abuse | Yes No | 17.230 ± 6.122 16.265 ± 5.626 | -5.883 *** | 19.656 ± 6.763 18.168 ± 6.500 | −7.516 *** | 18.266 ± 6.514 17.339 ± 6.206 | -7.188 *** |
| Emotional neglect | Yes No | 17.088 ± 6.057 16.476 ± 5.753 | -3.171 ** | 19.044 ± 6.793 18.363 ± 6.524 | -3.393 *** | 18.164 ± 6.543 17.452 ± 6.236 | -5.032 *** |
| Parental divorce | Yes No | $16.130 \pm 5.268 \\ 16.606 \pm 5.825$ | 0.390 | 20.531 ± 7.255 18.510 ± 6.588 | -1. 72 9 † | 18.691 ± 6.806 17.604 ± 6.309 | -1.275 |
| Parental death | Yes No | $17.581 \pm 6.449 \\ 16.483 \pm 5.730$ | -4.373 *** | $19.415 \pm 7.036 \\ 18.420 \pm 6.534$ | -3.542 *** | $18.506 \pm 6.810 \\ 17.504 \pm 6.242$ | -5.239 *** |
| Sibling death | Yes No | 17.338 ± 6.162 16.393 ± 5.705 | -5.025 *** | 19.279 ± 6.930 18.301 ± 6.476 | -4.835 *** | $18.360 \pm 6.647 \\ 17.392 \pm 6.194$ | -6.892 *** |
| Parental drug abuse | Yes No | 17.714 ± 7.376 16.599 ± 5.816 | -0.876 | 21.700 ± 9.129 18.516 ± 6.588 | -1.526 | 19.000 ± 8.053 17.605 ± 6.306 | -1.229 |
| Parental alcoholism | Yes No | $17.373 \pm 6.348 \\ 16.529 \pm 5.765$ | -3.051 ** | 18.734 ± 6.495 18.505 ± 6.600 | -0.683 | $18.002 \pm 6.449 \\ 17.576 \pm 6.299$ | -1.950 † |
| Parental crime | Yes No | 20.304 ± 6.574 16.588 ± 5.815 | -3.057 ** | 19.000 ± 6.656 18.520 ± 6.593 | -0.272 | $19.811 \pm 6.544 \\ 17.602 \pm 6.310$ | -2.126 * |
| Parental illness/disability | Yes No | 18.233 ± 6.693 16.201 ± 5.514 | -10.413 *** | 20.356 ± 6.987 18.035 ± 6.398 | -11.271 *** | 19.376 ± 6.933 17.156 ± 6.060 | -15.397 *** |
| Parental depression | Yes No | $18.808 \pm 6.647 \\ 16.038 \pm 5.451$ | -14.486 *** | 21.238 ± 5.910 17.757 ± 6.191 | -17.427 *** | 20.125 ± 7.074 16.931 ± 5.910 | -22.737 *** |
| Experience of starvation | Yes No | 17.061 ± 5.999 15.512 ± 5.222 | -9.069 *** | 19.329 ± 6.818 17.110 ± 5.923 | -12.778 *** | 18.192 ± 6.520 16.433 ± 5.691 | -14.235 *** |
| Experience of violence | Yes No | 18.401 ± 6.316 16.453 ± 5.755 | -6.661 *** | 20.568 ± 7.158 18.308 ± 6.495 | -7.842 *** | 19.643 ± 6.891 17.417 ± 6.220 | -10.705 *** |
| Being bullied by a schoolmate | Yes No | $18.497 \pm 6.721 \\ 16.290 \pm 5.600$ | -9.906 *** | $\begin{array}{c} 20.067 \pm 7.014 \\ 18.319 \pm 6.509 \end{array}$ | -6.626 *** | $19.239 \pm 6.903 \\ 17.369 \pm 6.184$ | -10.708 *** |

Note: *** p < 0.001, ** p < 0.01, * p < 0.05, † p < 0.1.

Table 4 presents the average depression scores for urban and rural residents. Among both urban and rural residents, those who experienced physical abuse, emotional neglect, parental depression, starvation, violence, and bullying had higher depression scores than those who did not. However, parental divorce, parental drug use, and parental alcoholism were not significant among either urban or rural residents. Among urban residents, only parental depression, starvation, violence, and bullying were significant, whereas among

rural residents, physical abuse, emotional neglect, parental death, sibling death, parental crime, parental illness/disability, parental depression, starvation, violence, and being bullied were significant.

Table 4. The depression scores with different ACEs by Hukou type.

| - | | I Iuhan II | ulcou | Rural H | ulcau |
|-----------------|-----|-------------------------------|------------|--------------------|-------------------|
| | | Urban Hukou | | Kurai H | икои |
| | | $(\mathbf{x} \pm \mathbf{s})$ | t-Test | $(x \pm s)$ | <i>t</i> -Test |
| Physical | Yes | 16.618 ± 5.533 | 0.051 ** | 18.408 ± 6.573 | (0.40 *** |
| abuse | No | 15.493 ± 5.259 | -2.851 ** | 17.482 ± 6.251 | -6.849 *** |
| Emotional | Yes | 16.521 ± 5.917 | -2.127 * | 18.313 ± 6.578 | 4.050 *** |
| neglect | No | 15.620 ± 5.159 | -2.12/ | 17.592 ± 6.289 | -4.850 *** |
| Parental | Yes | 17.750 ± 9.287 | 0.711 | 18.765 ± 6.692 | 1 1 4 2 |
| divorce | No | 15.835 ± 5.351 | -0.711 | 17.745 ± 6.358 | -1.143 |
| Parental | Yes | 15.625 ± 5.127 | 0.262 | 18.687 ± 6.864 | E 270 *** |
| death | No | 15.864 ± 5.393 | 0.362 | 17.638 ± 6.288 | -5.278 *** |
| Sibling death | Yes | 16.339 ± 5.691 | -1.362 | 18.506 ± 6.688 | -6.654 *** |
| Sibiling death | No | 15.718 ± 5.280 | -1.362 | 17.529 ± 6.244 | -0.034 |
| Parental drug | Yes | 18.250 ± 5.560 | -0.898 | 19.111 ± 8.436 | -1.114 |
| abuse | No | 15.833 ± 5.368 | -0.090 | 17.632 ± 6.276 | -1.114 |
| Parental | Yes | 17.000 ± 5.952 | -1.747 † | 18.075 ± 6.481 | -1.545 |
| alcoholism | No | 15.756 ± 5.315 | -1.747 1 | 17.722 ± 6.349 | -1.545 |
| Parental | Yes | 18.000 ± 5.627 | -1.067 | 20.233 ± 6.755 | -2.142 * |
| crime | No | 15.827 ± 5.366 | -1.007 | 17.743 ± 6.357 | -2.142 |
| Parental ill- | Yes | 16.612 ± 6.233 | -1.698 † | 19.525 ± 6.938 | -15.006 *** |
| ness/disability | No | 15.718 ± 5.206 | -1.070 1 | 17.280 ± 6.113 | -15.000 |
| Parental | Yes | 17.469 ± 6.410 | -3.475 *** | 20.253 ± 7.080 | -22.023 *** |
| depression | No | 15.597 ± 5.152 | 3.473 | 17.050 ± 5.958 | 22.023 |
| Experience of | Yes | 16.442 ± 5.870 | -3.087 ** | 18.289 ± 6.540 | -13.004 *** |
| starvation | No | 15.312 ± 4.822 | -3.007 | 16.582 ± 5.781 | -15.004 |
| Experience of | Yes | 18.446 ± 5.707 | -3.781 *** | 19.714 ± 6.952 | -9.974 *** |
| violence | No | 15.662 ± 5.300 | 5.751 | 17.560 ± 6.268 | 7.774 |
| Be bullied by | Yes | 15.630 ± 5.206 | -3.118 ** | 19.384 ± 6.934 | -10.266 *** |
| schoolmate | No | 17.358 ± 6.221 | 0.110 | 17.508 ± 6.235 | 10.200 |

Note: *** p < 0.001, ** p < 0.01, * p < 0.05, † p < 0.1.

3.2. The Effects of ACDs on Depression

Table 5 presents the results of the OLS regression analysis. Model 1 only included control variables, Model 2 included independent variables of ACEs on the basis of control variables, and Model 3 included the interaction term of ACEs and contact with children. From Model 1 to Model 3, control variables—namely sex, Hukou type, age, religious belief, political status, and education level—had significant effects on respondents' depression scores.

Among the independent variables in Model 2, the effects of physical abuse, emotional neglect, sibling death, parental illness/disability, parental depression, the experience of starvation, the experience of violence, and being bullied by schoolmates were significant. Specifically, respondents who experienced physical abuse had a depression score that was 0.565 higher than those who did not; those who experienced emotional neglect had depression scores 0.43 higher than those who did not; those who experienced the death of a sibling had depression scores 0.406 higher than those who did not; those whose parents were sick or disabled had depression scores 1.237 higher than those whose parents were not; those whose parents were depressed had depression scores 2.168 higher than those who experienced starvation in childhood had depression scores 0.958 higher than those who did not; those who experienced violence had depression scores 0.991 higher than those who did not; those who experienced bullying by classmates had depression scores 1.230 higher than those who did not.

Table 5. Results of OLS regression analysis (N = 11564).

| Variables | Model 1 | Model 2 | Model 3 |
|---|-----------------------|-----------------------|--------------------|
| Sex (Ref. = Male) | 1.674 *** | 1.841 *** | 1.827 *** |
| Sex (Ref. – Male) | (0.123) | (0.120) | (0.120) |
| Ethnic (Ref. = Minority groups) | -0.215 | -0.578 | -0.592 |
| Ethnic (Ref. = Minority groups) | (0.215) | (0.222) | (0.222) |
| Hukou type (Ref. = Rural Hukou) | -0.898*** | -0.255 * | -0.273 ** |
| Trukou type (ker. – Kurai Trukou) | (0.228) | (0.208) | (0.208) |
| Ago | 0.038 *** | 0.033 *** | 0.029 *** |
| Age | (0.006) | (0.006) | (0.006) |
| Policious holist (Pot - No religion) | -0.391 * | -0.452 * | -0.460 * |
| Religious belief (Ref. = No religion) | (0.197) | (0.190) | (0.190) |
| Political status (Ref. = Non-party member) | -0.766 *** | -0.757 *** | -0.726 *** |
| | (0.198) | (0.91) | (0.191) |
| Education level (Ref. = Elementary and below) | -1.317 *** | -0.965 *** | -0.944 *** |
| Middle school | (0.140) | (0.137) | (0.137) |
| | -2.133 *** | -1.701 *** | -1.664 *** |
| High school | (0.196) | (0.190) | -1.004 (0.191) |
| | (0.196) -2.832 *** | (0.190) -2.474 *** | -2.423 *** |
| College or above | | | |
| | (0.366) | (0.356) | (0.356) |
| Physical abuse (Ref. = No) | | 0.565 *** | 0.386 |
| | | (0.127) | (0.352) |
| Emotional neglect (Ref. = No) | | 0.430 *** | 0.224 |
| | | (0.134) | (0.369) |
| Parental divorce (Ref. = No) | | 0.051 | 3.125 † |
| , | | (0.804) | (1.826) |
| Parental death (Ref. = No) | | -0.023 | 0.847 † |
| | | (0.184) | (0.495) |
| Sibling death (Ref. = No) | | 0.406 ** | -0.091 |
| | | (0.134) | (0.371) |
| Parental drug abuse (Ref. = No) | | 0.505 | 4.493 * |
| | | (1.077) | (2.153) |
| Parental alcoholism (Ref. = No) | | 0.128 | 0.607 |
| | | (0.207) | (0.573) |
| Parental crime (Ref. = No) | | 0.591 | -0.682 |
| , | | (0.985) | (2.845) |
| Parental illness/disability (Ref. = No) | | 1.237 *** | 1.497 *** |
| ,, | | (0.141) | (0.394) |
| Parental depression (Ref. = No) | | 2.168 *** | 2.615 *** |
| 1 / | | (0.134) | (0.394) |
| Experience of starvation (Ref. = No) | | 0.958 *** | 1.622 *** |
| 1 | | (0.123) | (0.333) |
| Experience of violence (Ref. = No) | | 0.991 *** | 1.368 ** |
| 1 | | (0.204) | (0.549) |
| Be bullied by schoolmate (Ref. = No) | | 1.230 *** | 1.542 *** |
| , , , | | (0.170) | (0.477) |
| Physical abuse × Contact with children | | | -1.862 ** |
| · | | | (0.709) |
| Emotional neglect × Contact with children | | | -0.035 |
| | | | (0.062) |
| Parental divorce × Contact with children | | | 0.664 † (0.340) |
| | | | |
| Parental death × Contact with children | | | 0.160 † |
| | | | (0.084) |
| Sibling death × Contact with children | | | -0.089 |
| | | | (0.062) 0.941 * |
| Parental drug abuse × Contact with children | | | |
| = | | | (0.423) |

Table 5. Cont.

| Variables | Model 1 | Model 2 | Model 3 |
|---|------------|------------|------------|
| Parental alcoholism × Contact with children | | | 0.089 |
| rarental alcoholism × Contact with children | | | (0.096) |
| Parental crime × Contact with children | | | -0.227 |
| r arental crime × Contact with children | | | (0.454) |
| Parental illness/disability × Contact with children | | | 0.045 |
| r archiar niness/ disability × Contact with children | | | (0.065) |
| Parental depression \times Contact with children | | | 0.081 |
| i alental depression × Contact with Children | | | (0.065) |
| Experience of starvation \times Contact with children | | | 0.116 * |
| Experience of starvation × Contact with Children | | | (0.055) |
| Experience of violence × Contact with children | | | 0.065 |
| Experience of violence × Contact with emidren | | | (0.092) |
| Being bullied by schoolmate × Contact with children | | | 0.057 |
| being burned by benoomtate // Contact With Children | | | (0.079) |
| C | 15.604 *** | 13.746 *** | 13.908 *** |
| Constant | (0.443) | (0.439) | (0.537) |
| \mathbb{R}^2 | 0.055 | 0.116 | 0.120 |
| F-value | 74.45 *** | 68.89 *** | 43.45 *** |
| Df | 9 | 22 | 36 |

Note: standard errors in parentheses; *** p < 0.001, ** p < 0.01, * p < 0.01, † p < 0.1.

In Model 3, after incorporating the interaction items of ACEs and contact with children, parental illness/disability, parental depression, the experience of starvation, the experience of violence, and being bullied by schoolmates remained significant; however, physical abuse, emotional neglect, and sibling death were no longer significant. The interaction terms of physical abuse, parental drug abuse, the experience of starvation, and contact with children were significant. For every one-unit increase in the frequency of contact with children, those who experienced physical abuse had depression scores 1.862 lower than those who did not. This suggests that contact with children had a significant moderating effect on the depression scores between those who experienced physical abuse and those who did not. We calculated the marginal effect to further show the moderating effect of contact with children, as shown in Figure 1. We found that with increased frequency of contact with their own children, those who were physically abused had significantly higher depression scores than those who were not. In other words, the increased frequency of contact with their children did not eliminate the difference in the depression scores between these individuals.

For parental drug abuse, for every one-unit increase in the frequency of contact with children, respondents whose parents used drugs scored 0.941 higher on depression than those whose parents did not. Figure 2 shows the moderating effect of contact with children on depression scores between people whose parents were drug users and those whose parents were not. As the frequency of contact with their children increased, the depression scores of those whose parents used drugs reduced more than those whose parents did not. In other words, increased bonding with their children contributed more to the improvement in depressive outcomes for those individuals whose parents were drug users than for those whose parents were non-drug users.

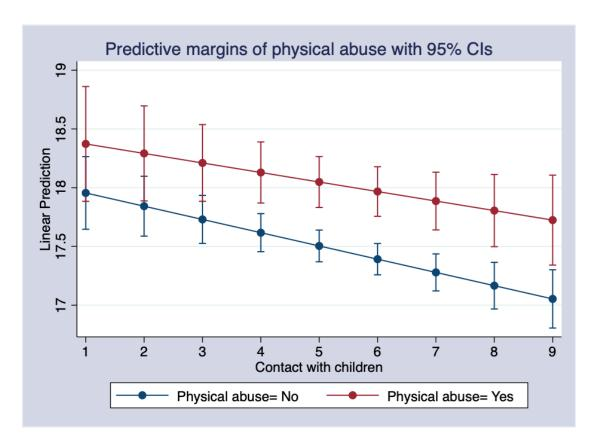


Figure 1. The marginal effects of contact with children on depression and physical abuse.

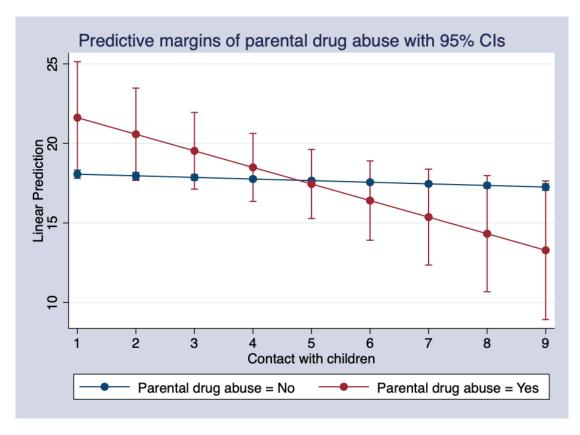


Figure 2. The marginal effects of contact with children on depression and parental drug abuse.

For every one-unit increase in the frequency of contact with children, respondents who experienced starvation in childhood scored 0.116 higher on depression than those who did not. Figure 3 shows the marginal effect of the interaction term between experiencing starvation and contact with their children. Increased bonding with their children was more beneficial for reducing depression among respondents who experienced childhood starvation than those who did not. In addition, the interaction terms for parental divorce, parental death, and contact with one's children were marginally significant. Increased connection with their children improved depression among people who experienced parental divorce and death (see Figures A1 and A2).

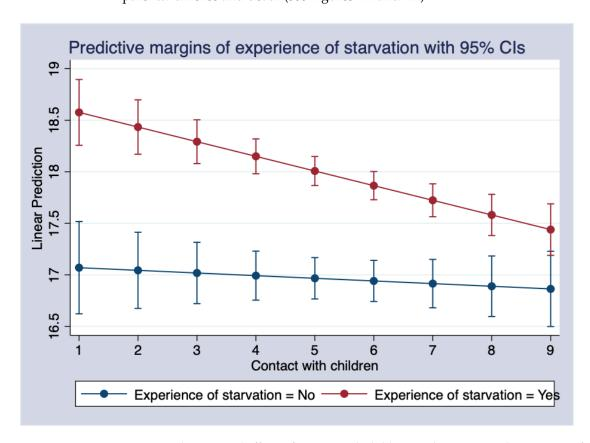


Figure 3. The marginal effects of contact with children on depression and experience of starvation.

4. Discussion

This study examined the effect of ACEs on depression and the moderating role of contact with children based on CHARLS data. First, this study further confirmed the fact that most ACEs contribute to depression in adulthood. The present study examined 13 types of ACEs. Eight of these were significant, accounting for 62%. More specifically, adults who experienced physical abuse, emotional neglect, sibling death, parental illness/disability, parental depression, starvation, violence, and being bullied by schoolmates in childhood were more likely to experience depression in adulthood than those who did not. This finding was consistent with extant studies [40–42].

Second, the current study demonstrated that not all ACEs cause depression in adult-hood and further illustrated that different ACEs have different outcomes. Although the ever-increasing literature indicates that ACEs may trigger mental health problems, such as depression [2,4], not all individuals who experience ACEs develop depression. Five ACEs (parental divorce, parental death, parental drug abuse, parental alcoholism, and parental crime) did not cause depression in adulthood. However, this does not mean that these ACEs did not cause other harm. For instance, parental divorce has been shown to lead to lower self-rated health [43]. The reasons and mechanisms behind only certain ACEs leading to depression and not others require further research.

Third, this study determined the role of contact with children in mitigating the effects of ACEs on depression risks in adulthood. The results revealed that an increase in contact with their children resulted in lower depression scores in adulthood among individuals who experienced parental drug abuse and starvation in childhood, indicating that contact with children mitigated these adverse effects. Childhood adversity should be healed in adulthood, and the family is an important arena for such healing. Contact with children helps ACE victims experience the family warmth that they did not experience as children, thereby reducing the risk of depression. Starvation is a physical experience, and it develops into a psychological experience as an individual grows, evolving into a fear of starvation and a sense of insecurity. Contact with children enables individuals suffering from hunger to gain a sense of security through interaction with family members. Some scholars have noted that resilience [25] and stress management [26] as moderating variables are particularly important when it comes to reducing the effect of ACEs on depression. However, resilience and stress management are both intrinsic qualities of the individual and do not reveal how family intergenerational relationships affect people's mental health. This study revealed that contact with children moderates the relationship between ACEs and depression, further underscoring the role of family intergenerational relationships in reducing the vulnerability effect of ACEs.

The effects of ACEs on adult depression further indicated the importance of family support. With the moderation of contact with children, parental divorce and death had significant marginal effects. Parental divorce and death are family issues. As mentioned above, Chinese families are becoming increasingly diverse, with rising divorce rates and an increase in single-parent families. The results of this study demonstrated that better communication with their children could reduce the impact of parental divorce and death on depression in an individual's adult life. In other words, pain caused by the family should be treated by the family. Furthermore, this sheds light on the importance of family policy in reducing the negative impact of childhood adversity [44–46]. These findings suggest that China, which has experienced diverse family forms, should strive to implement policies that facilitate family communication. For instance, public services, such as education and medical care, that are consistent with the local registered population should be provided in the permanent residence of migrant workers, which would allow left-behind children to live in cities with their parents. Moreover, the government introduced policies to prevent family breakdowns, such as a cooling-off period for divorce; however, this policy lacks sufficient flexibility and influence, and the effect is not satisfactory. The development of modern communication technology has brought people more convenient communication conditions and facilitated communication between family members. Social policy should be family oriented and systematically integrated.

The results of the present study have certain limitations. First, although the survey data used in this study are nationally representative, the sample age was mainly over 40 years old, and cannot reflect the situation of ACEs and depression among adults under 40 years old. Moreover, people born in the 1970s or 1960s experienced historical events, such as the Cultural Revolution and the transition from a planned economy to a market economy in their early childhood, which are unique and lack universal significance. Second, this study used a self-rated depression scale, which was not confirmed by a clinical evaluation by a licensed mental health provider and may have certain errors. Third, regarding the mechanism of ACEs and depression in adulthood, this study only examined the role of contact with children and did not include social support variables, such as contact with friends. Future studies can investigate additional moderator variables to identify more variables that can mitigate the effects of ACEs on depression in adults.

5. Conclusions

The present study explored the role of contact with children as a moderator in the effect of ACEs on depression in adulthood and found that enhancing contact with children

could reduce the effects of at least two ACEs (parental drug abuse and starvation) on depression in adulthood.

These findings highlight the need to focus on the role of the family in individual mental health. First, we should develop a good family culture. As an important element of a social organism, the family carries out basic functions, such as providing guidance on social norms, moral education, cultural inheritance, and emotional comfort. Family culture has a direct, lasting, and subtle influence on the healthy growth of individual family members. Second, we must consolidate and cultivate family education in the youth. It is necessary to provide guidance around the implementation of the fundamental task of moral education and guide parents to use correct actions, thoughts, and methods to cultivate good thoughts, conduct, and habits in children. Family education is the foundation of all education, and it shoulders the important responsibility of cultivating values in young people. Finally, we should improve family services and promote social harmony. Harmony should be created between the society at large and small families, thus facilitating happiness and a sense of well-being in every family. Social harmony is ultimately reflected in the happiness of thousands of families and in the continuous improvement of the lives of hundreds of millions of people.

Author Contributions: Conceptualization, Y.Z. and F.D.; methodology, D.W.; software, D.W.; validation, Y.Z., D.W. and F.D.; formal analysis, D.W.; investigation, D.W.; resources, Y.Z.; data curation, Y.Z.; writing—original draft preparation, Y.Z. and D.W.; writing—review and editing, Y.Z. and D.W.; visualization, Y.Z. and D.W.; supervision, Y.Z. and D.W.; project administration, Y.Z. and D.W.; funding acquisition, Y.Z. and D.W. All authors have read and agreed to the published version of the manuscript.

Funding: This research was supported by the Project of the National Social Science Foundation of China (19CSH010).

Institutional Review Board Statement: Ethical approval for all the CHARLS waves was granted from the Institutional Review Board at Peking University. The IRB approval number for this survey is IRB00001052-11015. With the approval of the IRB, written informed consent was received from the respondents.

Informed Consent Statement: This manuscript does not contain any individual person's data in any form.

Data Availability Statement: The datasets used and/or analyzed during the current study are available from the official website of CHARLS, http://charls.pku.edu.cn/index/zh-cn.html (accessed on 3 May 2022).

Acknowledgments: The authors would like to thank the project of the "China Health and Retirement Longitudinal Study (CHARLS)" for providing data open services.

Conflicts of Interest: The authors declare no conflict of interest.

Abbreviations

CHARLS: China Health and Retirement Longitudinal Study; ACEs: adverse childhood experiences.

Appendix A

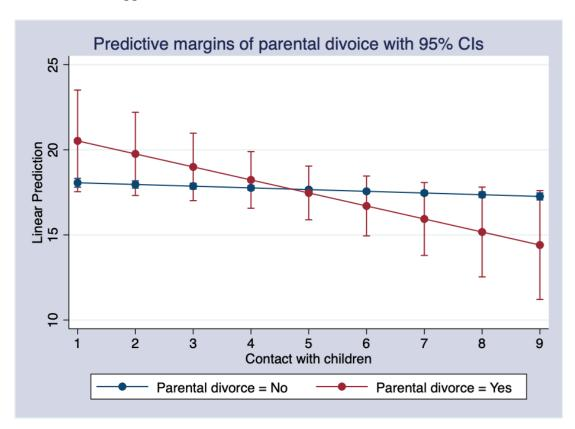


Figure A1. The marginal effects of contact with children on depression and parental divorce.

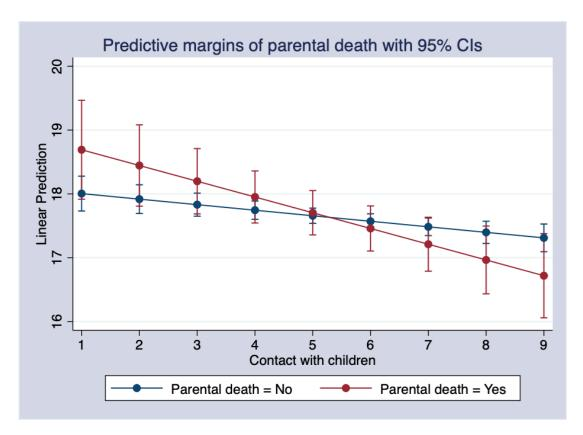


Figure A2. The marginal effects of contact with children on depression and parental death.

References

- 1. Beck, A.T. Depression: Clinical, Experimental and Theoretical Aspects; Hoeber: New York, NY, USA, 1967.
- 2. Abbott, M.; Slack, K.S. Exploring the relationship between childhood adversity and adult depression: A risk versus strengths-oriented approach. *Child Abus. Negl.* **2021**, *120*, 105207. [CrossRef] [PubMed]
- 3. Masiano, S.P.; Yu, X.; Tembo, T.; Wetzel, E.; Mphande, M.; Khama, I.; Kim, M.H. The relationship between adverse childhood experiences and common mental disorders among pregnant women living with HIV in Malawi. *J. Affect. Disord.* **2022**, 312, 159–168. [CrossRef]
- 4. Chen, H.; Fan, Q.; Nicholas, S.; Maitland, E. The long arm of childhood: The prolonged influence of adverse childhood experiences on depression during middle and old age in China. *J. Health Psychol.* **2021**. [CrossRef] [PubMed]
- 5. Kendler, K.S.; Gardner, C.O.; Prescott, C.A. Toward a comprehensive developmental model for major depression in men. *Am. J. Psychiatry* **2006**, *163*, 115–124. [CrossRef] [PubMed]
- 6. Maercker, A.; Michael, T.; Fehm, L.; Becker, E.S.; Margraf, J. Age of traumatisation as a predictor of post-traumatic stress disorder or major depression in young women. *Br. J. Psychiatry* **2004**, *184*, 482–487. [CrossRef]
- 7. Widom, C.S.; DuMont, K.; Czaja, S.J. A prospective investigation of major depressive disorder and comorbidity in abused and neglected children grown up. *Arch. Gen. Psychiatry* **2007**, *64*, 49–56. [CrossRef]
- 8. Werner, E.E. What can We Learn about Resilience from Large-scale Longitudinal Studies? In *Handbook of Resilience in Children*; Springer: Boston, MA, USA, 2013; pp. 87–102.
- 9. Chapman, D.P.; Whitfield, C.L.; Felitti, V.J.; Dube, S.R.; Edwards, V.J.; Anda, R.F. Adverse childhood experiences and the risk of depressive disorders in adulthood. *J. Affect. Disord.* **2004**, *82*, 217–225. [CrossRef]
- 10. De Venter, M.; Demyttenaere, K.; Bruffaerts, R. The relationship between adverse childhood experiences and mental health in adulthood: A systematic literature review. *Tijdschr. Voor Psychiatr.* **2013**, *55*, 259–268.
- 11. Li, M.; D'Arcy, C.; Meng, X. Maltreatment in childhood substantially increases the risk of adult depression and anxiety in prospective cohort studies: Systematic review, meta-analysis, and proportional attributable fractions. *Psychol. Med.* **2016**, 46, 717–730. [CrossRef]
- 12. Lindert, J.; von Ehrenstein, O.S.; Grashow, R.; Gal, G.; Braehler, E.; Weisskopf, M.G. Sexual and physical abuse in childhood is associated with depression and anxiety over the life course: Systematic review and meta-analysis. *Int. J. Public Health* **2014**, *59*, 359–372. [CrossRef]
- 13. Sahle, B.W.; Reavley, N.J.; Li, W.; Morgan, A.J.; Yap, M.B.H.; Reupert, A.; Jorm, A.F. The association between adverse childhood experiences and common mental disorders and suicidality: An umbrella review of systematic reviews and meta-analyses. *Eur. Child Adolesc. Psychiatry* **2021**. [CrossRef] [PubMed]
- 14. Mancini, C.; Van Ameringen, M.; MacMillan, H. Relationship of childhood sexual and physical abuse to anxiety disorders. *J. Nerv. Ment. Dis.* 1995, 183, 309–314. [CrossRef] [PubMed]
- 15. Alloy, L.B.; Abramson, L.Y.; Francis, E.L. Do negative cognitive styles confer vulnerability to depression? *Curr. Dir. Psychol. Sci.* 1999, 8, 128–132. [CrossRef]
- 16. Heim, C.; Newport, D.J.; Mletzko, T.; Miller, A.H.; Nemeroff, C.B. The link between childhood trauma and depression: Insights from HPA axis studies in humans. *Psychoneuroendocrinology* **2008**, *33*, 693–710. [CrossRef] [PubMed]
- 17. Sachs-Ericsson, N.; Joiner, T.E.; Cougle, J.R.; Stanley, I.H.; Sheffler, J.L. Combat exposure in early adulthood interacts with recent stressors to predict PTSD in aging male veterans. *Gerontologist* **2016**, *56*, 82–91. [CrossRef]
- 18. Sachs-Ericsson, N.; Verona, E.; Joiner, T.; Preacher, K.J. Parental verbal abuse and the mediating role of self-criticism in adult internalizing disorders. *J. Affect. Disord.* **2006**, *93*, 71–78. [CrossRef]
- 19. Jiang, W.; Ji, M.; Chi, X.; Sun, X. Relationship between adverse childhood experiences and mental health in Chinese adolescents: Differences among girls and boys. *Children* **2022**, *9*, 689. [CrossRef]
- 20. LeMasters, K.; Bates, L.M.; Chung, E.O.; Gallis, J.A.; Hagaman, A.; Scherer, E.; Maselko, J. Adverse childhood experiences and depression among women in rural Pakistan. *BMC Public Health* **2021**, 21, 400. [CrossRef]
- 21. Cavanaugh, C.; Nelson, T. A national study of the influence of adverse childhood experiences on depression among Black adults in the United States. *J. Affect. Disord.* **2022**, *311*, 523–529. [CrossRef]
- 22. Wang, D.; Jiang, Q.; Yang, Z.; Choi, J.K. The longitudinal influences of adverse childhood experiences and positive childhood experiences at family, school, and neighborhood on adolescent depression and anxiety. *J. Affect. Disord.* 2021, 292, 542–551. [CrossRef]
- 23. McKeen, H.; Hook, M.; Podduturi, P.; Beitzell, E.; Jones, A.; Liss, M. Mindfulness as a mediator and moderator in the relationship between adverse childhood experiences and depression. *Curr. Psychol.* **2021**, 2021, 1–11. [CrossRef] [PubMed]
- 24. Kim, Y.; Lee, H.; Park, A. Patterns of adverse childhood experiences and depressive symptoms: Self-esteem as a mediating mechanism. *Soc. Psychiatry Psychiatr. Epidemiol.* **2022**, *57*, 331–341. [CrossRef] [PubMed]
- 25. Poole, J.C.; Dobson, K.S.; Pusch, D. Childhood adversity and adult depression: The protective role of psychological resilience. *Child Abus. Negl.* **2017**, *64*, 89–100. [CrossRef]
- Kelifa, M.O.; Yang, Y.; Herbert, C.; He, Q.; Wang, P. Psychological resilience and current stressful events as potential mediators between adverse childhood experiences and depression among college students in Eritrea. *Child Abus. Negl.* 2020, 106, 104480. [CrossRef] [PubMed]

- Cloitre, M.; Khan, C.; Mackintosh, M.A.; Garvert, D.W.; Henn-Haase, C.M.; Falvey, E.C.; Saito, J. Emotion regulation mediates the relationship between ACES and physical and mental health. *Psychol. Trauma Theory Res. Pract. Policy* 2019, 11, 82. [CrossRef] [PubMed]
- 28. Bravo, L.G.; Nagy, G.A.; Stafford, A.M.; McCabe, B.E.; Gonzalez-Guarda, R.M. Adverse childhood experiences and depressive symptoms among young adult Hispanic immigrants: Moderating and mediating effects of distinct facets of acculturation stress. *Issues Ment. Health Nurs.* 2022, 43, 209–219. [CrossRef]
- 29. National Bureau of Statistics of China. 2021 Migrant Workers Monitoring Survey Report in2021. 2022. Available online: http://www.stats.gov.cn/xxgk/sjfb/zxfb2020/202204/t20220429_1830139.html (accessed on 21 May 2022).
- 30. Romanowski, M.H. Meeting the unique needs of the children of migrant farm workers. *Clear. House A J. Educ. Strateg. Issues Ideas* **2003**, 77, 27–33. [CrossRef]
- 31. Chan, A. Paying the Price for Economic Development: The Children of Migrant Workers in China; China Labour Bulletin: Hongkong, China, 2009.
- 32. Ministry of Civil Affairs of China. Statistical Communique of the People's Republic of China on the Development of Civil Affairs in 1987. 1988. Available online: http://www.mca.gov.cn/article/sj/tjgb/200801/200801150094339.shtml (accessed on 21 May 2022).
- 33. Ministry of Civil Affairs of China. Statistical Communique of the People's Republic of China on the Development of Civil Affairs in 2020. 2021. Available online: http://images3.mca.gov.cn/www2017/file/202109/1631265147970.pdf (accessed on 21 May 2022).
- 34. Wong, F.K.D.; Chang, Y.L.; He, X.S. Correlates of psychological wellbeing of children of migrant workers in Shanghai, China. *Soc. Psychiatry Psychiatr. Epidemiol.* **2009**, *44*, 815–824. [CrossRef]
- 35. Dennis, C.H.; Clohessy, D.S.; Stone, A.L.; Darnall, B.D.; Wilson, A.C. Adverse childhood experiences in mothers with chronic pain and intergenerational impact on children. *J. Pain* **2019**, 20, 1209–1217. [CrossRef]
- 36. Narayan, A.J.; Lieberman, A.F.; Masten, A.S. Intergenerational transmission and prevention of adverse childhood experiences (ACEs). *Clin. Psychol. Rev.* **2021**, *85*, 101997. [CrossRef]
- 37. Radloff, L.S. The CES-D scale: A self-report depression scale for research in the general population. *Appl. Psychol. Meas.* **1977**, 1, 385–401. [CrossRef]
- 38. Dube, S.R.; Felitti, V.J.; Dong, M.; Giles, W.H.; Anda, R.F. The impact of adverse childhood experiences on health problems: Evidence from four birth cohorts dating back to 1900. *Prev. Med.* **2003**, *37*, 268–277. [CrossRef]
- 39. Chang, X.; Jiang, X.; Mkandarwire, T.; Shen, M.; Seedat, S. Associations between adverse childhood experiences and health outcomes in adults aged 18–59 years. *PLoS ONE* **2019**, *14*, e0211850. [CrossRef]
- 40. Von Cheong, E.; Sinnott, C.; Dahly, D.; Kearney, P.M. Adverse childhood experiences (ACEs) and later-life depression: Perceived social support as a potential protective factor. *BMJ Open* **2017**, *7*, e013228. [CrossRef] [PubMed]
- 41. Waite, R.; Shewokis, P.A. Childhood Trauma and Adult Self-Reported Depression. ABNF J. 2012, 23, 8–14.
- 42. Racine, N.; Devereaux, C.; Cooke, J.E.; Eirich, R.; Zhu, J.; Madigan, S. Adverse childhood experiences and maternal anxiety and depression: A meta-analysis. *BMC Psychiatry* **2021**, *21*, 1–10. [CrossRef] [PubMed]
- 43. Wang, D.; Zhao, Y. The Relationship between Adverse Family Experiences during Childhood and Self-rated Health Outcome in Adulthood. *Social Work in Public Health* **2022**, *37*, 342–355. [CrossRef] [PubMed]
- 44. Asmundson, G.G.; Afifi, T.O. Adverse Childhood Experiences: Using Evidence to Advance Research, Practice, Policy, and Prevention; Academic Press: Cambridge, MA, USA, 2019.
- 45. Rosenbaum, S. ACEs and child health policy: The enduring case for EPSDT. Acad. Pediatrics 2017, 17, S34–S35. [CrossRef]
- Srivastav, A.; Spencer, M.; Thrasher, J.F.; Strompolis, M.; Crouch, E.; Davis, R.E. Addressing health and well-being through state
 policy: Understanding barriers and opportunities for policy-making to prevent adverse childhood experiences (ACEs) in South
 Carolina. Am. J. Health Promot. 2020, 34, 189–197. [CrossRef]