



Article Suggestion of an Improved Evaluation Method of Construction Companies' Industrial Accident Prevention Activities in South Korea

Sung-Yong Kang ¹, Seongi Min ¹, Deokhee Won ², Young-Jong Kang ¹, and Seungjun Kim ^{1,*}

- ¹ School of Civil, Environmental and Architectural Engineering, Korea University, Seoul 02841, Korea; jokeksy@korea.ac.kr (S.-Y.K.); tjsrl541@korea.ac.kr (S.M.); yjkang@korea.ac.kr (Y.-J.K.)
- ² Maritime ICT R&D Center, Korea Institute of Ocean Science and Technology, Busan 49111, Korea; thekeyone@kiost.ac.kr
- * Correspondence: rocksmell@korea.ac.kr; Tel.: +82-2-3290-4868

Abstract: Workers in the construction industry are constantly exposed to dangers during work that can lead to death or disability. Despite recent advances in construction technology, the presence of these risks for workers has become an unresolved social problem. In particular, most companies often recognize that it is necessary to mitigate against risks posed to worker only after an accident has occurred. Recently, there has been an increasing demand for the development of new safety technologies and policy proposals to ensure the safety of workers during construction or work. However, the right solution is not coping after an accident but preventing it, and this must be accompanied by voluntary efforts by the company. To work toward such solutions, Korea is implementing an evaluation of construction companies' industrial accident prevention activities without legal regulations or coercion to encourage voluntary accident prevention activities by companies. The purpose of this study is to propose an effective improvement direction for the system implemented by the Korea Occupational Safety and Health Agency. First, by analyzing the details of the system and the data of the evaluation results, the system's effectiveness and rationality are reviewed, and steps for improvement are determined. Next, an evaluation model is proposed considering the size of the company to be evaluated and the level of safety and health, and its validity is verified through a survey of construction workers. Finally, a plan to induce the voluntary participation of construction companies in this system and the role of the supervisory authority are presented. This study is expected to serve as an important example of an effective safety policy model by encouraging companies' voluntary efforts to prevent accidents in the construction industry and raise the level of potential safety and health awareness.

Keywords: construction safety; pre-disaster prevention; occupational safety and health policy; policy and institutional research; questionnaire

1. Introduction

Industry workers are leading national development through steady production activities. These activities have continued to grow in recent years through the incorporation of technology based on the 4th Industrial Revolution, accompanied by technological progress that exceeds the limits of human activity. However, despite the advancements achieved and the growth of technology, safety issues at industrial sites have not been resolved, thus requiring continuous research support and national policy applications. Several countries around the world have already recognized the importance of accident prevention policies.

In South Korea (henceforth, Korea), a "Five-year Occupational Accident Prevention Plan" is being implemented [1], which proposes to achieve accident prevention targets within a certain period of time. In Japan, the "Occupational Accident Prevention Plan" has been established with the aim of encouraging safety and health-related activities targeted at



Citation: Kang, S.-Y.; Min, S.; Won, D.; Kang, Y.-J.; Kim, S. Suggestion of an Improved Evaluation Method of Construction Companies' Industrial Accident Prevention Activities in South Korea. *Int. J. Environ. Res. Public Health* **2021**, *18*, 8442. https:// doi.org/10.3390/ijerph18168442

Academic Editor: Jeffery Spickett

Received: 28 June 2021 Accepted: 9 August 2021 Published: 10 August 2021

Publisher's Note: MDPI stays neutral with regard to jurisdictional claims in published maps and institutional affiliations.



Copyright: © 2021 by the authors. Licensee MDPI, Basel, Switzerland. This article is an open access article distributed under the terms and conditions of the Creative Commons Attribution (CC BY) license (https:// creativecommons.org/licenses/by/ 4.0/). workers. In Germany, along with the technology policy strategy "Industrie 4.0", "Arbeiten 4.0" is also being promoted to improve quality of work. In the UK, the Occupational Safety and Health Executive has created and implemented an annual "HSE Business Plan" to ensure the safety and health of employees [2].

Construction is an industry with a high probability of worker accidents and deaths [3–7]. The potential sources of these are temporary equipment and heavy equipment used during construction, as well as worker behavior and unreasonable construction project orders (insufficient construction cost or construction period) [8–16].

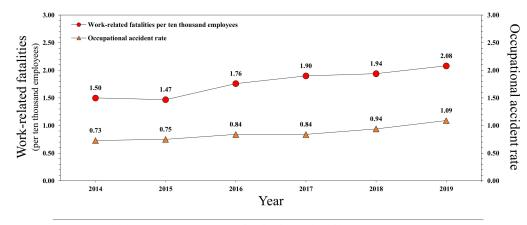
To prevent such accidents in advance, a study was conducted to reinforce the role of safety managers of suppliers with a high probability of accidents [17,18] and to explain the role of safety managers at each construction stage (client, designer, supervisor, and contractor) [19,20]. In addition, solutions incorporating state-of-the-art technologies have been proposed to mitigate against risk factors in construction projects. To prevent the risk of workers being directly exposed to hazards at a construction site, researchers have proposed technical solutions, such as applying a monitoring technique using a real-time locating system (RTLS) [21,22] or identifying safety risk factors at the design stage using BIM in multidimensional visualization [23–25].

However, these proposals are intended to improve construction safety during construction, as construction companies' preemptive disaster prevention technology and construction safety policy proposals are relatively insufficient. Therefore, to overcome these limitations, it is necessary to improve state-led construction accident prevention policy so that it can work organically in consideration of the size, safety, and health capabilities of construction companies.

In Korea, the Korea Occupational Safety and Health Corporation implemented the "Evaluation of Construction Company Industrial Accident Prevention Activities" system in 2014. This system encourages voluntary accident prevention activities by construction companies and is characterized by a lack of legal compulsion and policy support. Thus, to induce voluntary participation, the system gives a maximum of +1 point for pre-qualification (PQ) and allows construction companies to receive additional points for order-taking activities for public work projects when the evaluation score is 50 points or more. Thus, a system of pre-autonomous safety and health-related activities for construction companies has been established under the guidance of state agencies.

It is obligatory to revise this system every three years according to the Occupational Safety and Health Act of Korea, and the specific revisions are dependent on the recent status of serious accidents in the construction industry and the effectiveness as evaluated by the authorities, including the Ministry of Employment and Labor of Korea and the Korea Occupational Safety and Health Agency.

However, despite two revisions since 2014, there have been no reorganizations or detailed supplements in six years. In addition, there have been no significant improvements to the occupational accident rate and fatality rate in construction industries, as shown in Figure 1. Improvements to occupational safety and health are expected following the improvement of construction industry-related laws, policies, and systems as well as the introduction of advanced safety technology; nevertheless, policies and systems enhancing the safety management awareness of the companies in the construction industry should be continuously improved. One of these is the "Evaluation of Construction Company Industrial Accident Prevention Activities" system. By revising its details, the effectiveness of the system in terms of reductions in the accident and fatality rate in the construction industry can be improved. Consequently, it is required to review the effectiveness and rationality of the detailed evaluation criteria of the current system in order to suggest an effective system improvement plan which can have a direct impact on the reduction in serious industrial accidents in the construction industry.



*Data source: Korea Occupational Safety and Health Agency (KOSHA, 2014-2019)

Figure 1. Yearly accident rate and fatality rate in the construction industry.

This study aims to suggest improved evaluation details for enhancing the effectiveness of the "Evaluation of Construction Company Industrial Accident Prevention Activities" system based on an analytical approach using the evaluation data provided by the Korea Occupational Safety and Health Agency [26]. First, evaluation data for five years after the implementation of the system were analyzed, and based on the results of the analysis, a review was conducted on the system's effectiveness and rationality. Based on this, it was possible to determine the level and status of the safety and health competency of companies participating in the evaluation and to propose a system improvement model that considers the size, safety, and health competency of the company. The validity of the proposed model was verified through a survey of construction workers (site safety manager, order-taking manager, manager, and supervisor). With the help of the aforementioned process, this study proposes measures to encourage the voluntary participation of construction companies and supervisors to increase the levels of safety and health awareness of potential companies and actively contribute to the prevention of accidents.

2. Review of the Current Evaluation System of Construction Companies' Industrial Accident Prevention Activities in Korea

Safety-related policies for the construction industry have been continuously developed by the government, but despite these efforts, accident and fatality rates have not decreased significantly. Accordingly, the Korea Occupational Safety and Health Agency has been conducting an "Evaluation of Construction Company Industrial Accident Prevention Activities" since 2014 to prevent industrial accidents and protect workers from workplace hazards. The main items in this evaluation are employers' safety and health education, inspection and participation in events, percentage of full-time employees who work as safety and health managers, safety and health organization, and Korea Occupational Safety and Health Management System (KOSHA-MS) certification, and evaluation is carried out on voluntarily participating companies.

As shown in Figure 2, when a construction company bids for public works, if the evaluation score of industrial accident prevention performance is 50 points or more, this is reflected in the PQ as an additional point to promote active pre-autonomous safety activities.

2.1. Overview of the System

2.1.1. Evaluation Target

The evaluation target of the system is a general construction company that holds a civil and building construction license and is within the first 1000 positions in the ranking of construction capacity evaluation, based on Article 23 of the "Construction Industry Framework Act" enacted by the Ministry of Land, Infrastructure, and Transport. The construction capability evaluation amount is calculated by comprehensively evaluating the construction companies' construction performance, management status, technical

capability, and reliability and is announced by the Korea Construction Association at the end of July every year. The construction companies subject to evaluation are classified into Groups 1 to 4 according to their ranking in the construction ability evaluation and are summarized in Table 1.



Figure 2. System evaluation and PQ process.

Table 1. Classification criteria for evaluation targets.

Classification	Construction Capacity Evaluation Amount Ranking
G1	1st-100th
G2	101st-300th
G3	301st-600th
G4	601st-1000th

2.1.2. Evaluation Items

According to Article 15 (safety manager, etc.) and Article 16 (health manager, etc.) of the Occupational Safety and Health Act, companies are classified as Type A (construction company with a safety and health manager appointed on duty at the construction site) and Type B (construction company without a safety and health manager appointed on duty at the construction site) and are evaluated on the basis of common items and awarded additional points. The common items are employee safety and health education, inspection and participation in events, percentage of full-time employees as safety and health managers, Safety and Health Organization certification, and an additional point for Korea Occupational Safety and Health Management System (KOSHA-MS) certification, and performance is calculated with a total of 100 points. Tables 2 and 3 list the evaluation indexes, detailed indexes, and scores for each item. Type A is a company with a site with a building project worth more than USD 11 million or a site with a civil engineering project worth more than USD 14 million.

Table 2. Construction companies with construction sites where are obligated to appoint a safety and health manager (Type A).

Item	Evaluation Indicators	Detailed Indicators	Point
	1. Employers' safety and health	Completion of safety and health education	25
	education, inspection, and participation in events (40 points)	Participation in on-site safety and health inspection, safety inspection day event	15
Common item (100 points)	 Percentage of full-time employees who are safety and health managers (40 points) 	 Percentage of full-time employees who are safety and health managers Over 60% Over 50% Over 40% Over 30% Over 20% Less than 20% 	40 35 30 25 20 15
	 Safety and health organization (20 points) 	Varies according to the organization's standards for safety and health organization.	0–20
Additional points	Korea Occupational Safety and Health Management System (KOSHA-MS)	In case of obtaining or maintaining certification	5
(5 points)	certification (5 points)	Applying for certification	2
Total	1	05 points (Maximum 100 points)	

Item	Evaluation Indicators	Detailed Indicators	Points					
	a. Employers' safety and health	Completion of safety and health education	25					
Common item	education, inspection, and participation in events (50 points)	Participation in on-site safety and health inspection, safety inspection day event	25					
(100 points)	b. Safety and health organization (50 points)	Varies according to the organization's standards for safety and health organization	0–50					
Additional points	Korea Occupational Safety and Health Management System	In case of obtaining or maintaining certification	5					
(5 points)	(KOSHA-MS) certification (5 points)	Applying for certification	2					
Total	105 points (Maximum 100 points)							

Table 3. Construction companies without construction sites where are obligated to appoint a safety and health manager (Type B).

2.2. Status Analysis of the Current System Based on the Evaluation Results Accumulated from 2014

2.2.1. Yearly Evaluation Participation Ratio and Average Point

The status of the annual "Evaluation of Construction Company Industrial Accident Prevention Activities" provided by the Korea Occupational Safety and Health Agency was reviewed. The number of construction companies that participated in the evaluation from 2014 to 2019 was 449 to 476 (45% to 48%) out of 1000, and the average score was calculated to be 62.76 to 69.27 out of 100 points. In Table 4, the participation rate and average score are sorted and shown in Figure 3.

Table 4. Average points of evaluation performance by year.

Year	2014	2015	2016	2017	2018	2019
Total participation in evaluation (EA)	449 /1000	453 /1000	464 /1000	476 /1000	461 /1000	451 /1000
Participation ratio (%)	44.9	45.3	46.4	47.6	46.1	45.1
Average points (Point)	65.20	62.76	66.71	66.35	66.98	69.27
Standard deviation (Point)	24.02	25.59	24.30	24.83	25.97	25.20

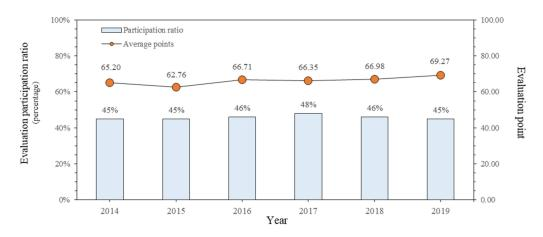


Figure 3. Participation ratio and average points trend by year.

The average points tend to rise as the engagement rate stays above 45% over six years. Two reasons can be predicted for this. First, it can be seen that the safety and health competency of companies participating in the evaluation may have increased, and second, the ability of the system to discriminate against evaluation items may have decreased due to the accumulated experience in evaluation. Therefore, a revision is required so that an appropriate evaluation can be carried out using this system.

To determine the rate at which companies participating in this system receive additional points for PQ, evaluation points are sorted by section and shown in a graph in Figure 4. Of the 2754 companies participating in the evaluation, 2131 (77%) received additional points in PQ (50 points or more). Among the companies with an evaluation point of 50 or higher, 10.7% received the highest possible score of +1, and 7% received the lowest score of +0.2. The remaining 92.3% scored between +0.4 and +0.8.

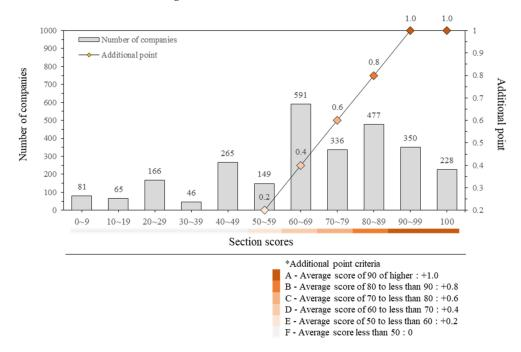


Figure 4. Distribution by participating companies' evaluation points.

Table 5 shows the average points for each item according to the type (Type A/Type B) of the construction companies participating in the system.

		Common Item	Additional Points		
Evaluation Type	Employers' Safety and Health Education, Inspection, and Participation in Events	Percentage of Full-Time Employees Who Are Safety and Health Managers	Safety and Health Organization	Korea Occupational Safety and Health Management System (KOSHA-MS) Certification	Total
Type A	28.06 /40	35.39 /40	6.96 /20	0.28 /5	70.69 /100
Type B	30.07 /50	-	19.13 /50	-	49.2 /100

Table 5. Average points for each evaluation item according to classification.

The average points for Type A companies were 70.69, and most companies earned more than 50 points, which is an additional point of PQ. In contrast, in the case of Type B companies, the average score was 49.2, indicating that most companies did not achieve additional points of PQ.

2.2.2. Participation Rates and Average Points for Each Group

The system divides the companies to be evaluated into Groups 1 (1st–100th), Group 2 (101st–300th), Group 3 (301st–600th), and Group 4 (601st–1000th) according to their ranking in the construction capability evaluation. Table 6 summarizes the participation ratios and average points of each group evaluated accordingly.

In Figure 5, the participation ratio and average points earned by the group are listed and plotted as a graph over six years. The graph confirms that the participation ratio and average points of the top construction companies were high. Figure 6 shows the ratio of Type A companies participating in the evaluation. Likewise, companies in the upper group showed proportional results.

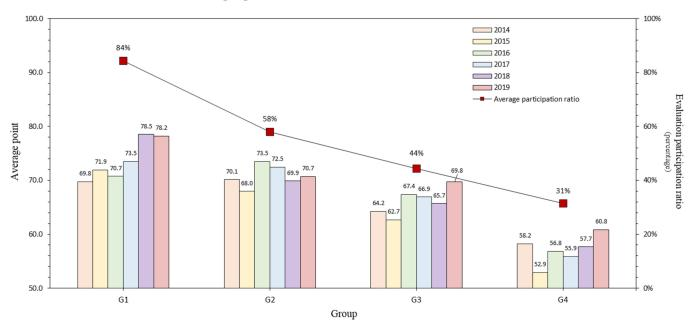


Figure 5. Participation ratio and average point trend by group, classified according to year.

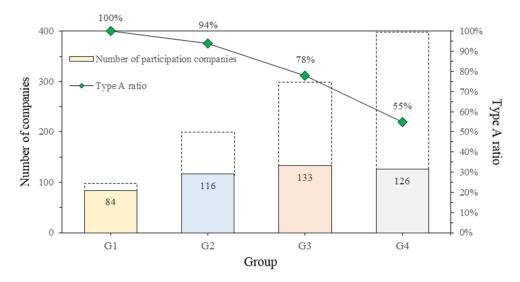


Figure 6. Participation and Type A holding ratio by classified group.

								0	•					2	· ·				0,									
		20	14			20	15			20	16			20	17			20	18			20	19			Total A	verage	:
Year	G1	G2	G3	G4	G1	G2	G3	G 4	G1	G2	G3	G4																
Total participation in evaluation (EA)	82 /100	114 /200	137 /300	116 /400	82 /100	111 /200	126 /300	134 /400	83 /100	116 /200	142 /300	123 /400	86 /100	119 /200	136 /300	135 /400	84 /100	123 /200	130 /300	124 /400	89 /100	113 /200	128 /300	121 /400	84 /100	116 /200	133 /300	126 /400
Participation ratio (%)	82	57	46	29	82	56	42	34	83	58	47	31	86	60	45	34	84	62	43	31	89	57	43	30	84	58	44	32
Type A ratio (%)	100	92	70	45	100	94	71	51	100	95	77	52	100	94	82	58	100	93	81	60	100	97	84	63	100	94	78	55
Average points (Point)	70	70	64	58	72	68	63	53	71	74	67	57	73	72	67	56	79	70	66	58	78	71	70	61	74	71	66	57
Standard deviation (Point)	19	23	25	25	20	20	27	28	20	20	25	26	18	22	26	27	18	22	28	29	17	23	25	30	19	22	26	28

Table 6. Average points of evaluation performance by group classified according to year.

Table 7 shows the average points for each item according to the type of construction companies participating in the system (Type A/Type B), classified by group.

			Common Item		Additional Points	
Classificat Evaluatio		Employers' Safety and Health Education, Inspection and Participation in Events	Percentage of Full-Time Employees Who Are Safety and Health Managers	Safety and Health Organization	Korea Occupational Safety and Health Management System (KOSHA-MS) Certification	Tota
Group 1	Type A	31.67 /40	31.70 /40	9.33 /20	1.19 /5	73.88
- T	Туре В	-	-	-	-	-
6	Type A	28.49 /40	36.85 /40	7.03 /20	0.01 /5	72.38
Group 2	Туре В	28.87 /50	-	17.84 /50	0 /5	46.7
Crown 2	Type A	27.36 /40	36.76 /40	6.80 /20	0 /5	70.92
Group 3	Туре В	29.24 /50	-	20.89 /50	0 /5	50.14
Croup 4	Type A	24.05 /40	35.56 /40	4.25 /20	0 /5	63.8
Group 4	Туре В	30.78 /50	-	18.40 /50	0 /5	49.1

Table 7. Average score for each evaluation item by group.

The distribution of item average points was investigated by dividing Types A and B into groups. In the case of companies classified as Type A, which are classified as relatively large-scale workplaces, the average points for each item and the total average points are high. In addition, it was confirmed that the average number of companies in the high group was also high. In Group 1, there were no companies classified as Type B, so the average points were not counted.

2.3. Implications for the System Improvement

The participation ratio and average points of the companies subject to evaluation were analyzed according to year and group classification in the performance evaluation history of the system, which has been conducted by the Korea Occupational Safety and Health Agency since 2014. Consequently, the implications derived by analyzing the evaluation history of the system implemented for a total of six years can be summarized as follows:

- (1) Of all general construction companies (a total of 13,000 registered companies), the number of companies that can participate is limited to 1000. Each year, more than 450 companies participate in the system, 77% of which earn extra points in PQ. Companies that do not qualify for participation cannot obtain additional points for PQ under this system; therefore, it is necessary to improve the evaluation targets to ensure equity;
- (2) In the overall history of the evaluation, the average participation ratio was maintained above 45%, but the average point gradually increased. This can be predicted as an increase in the safety and health competency of the enterprises participating in the evaluation or a decrease in discrimination for the evaluation items. Therefore, it is necessary to consider the safety and health competency of the company and improve the system by increasing the number of evaluation items;
- (3) The participation ratio and average point according to classification and evaluation as groups were higher in Type A, which has a higher group and a large workplace. Safety and health competency are proportional to the size of the company and the

10 of 24

size of the workplace, and the system needs to be improved to enable level–level evaluation to take this into account;

- (4) Currently, the evaluation items organized in this system encourage minimum safety awareness and safety and health activities to prevent accidents autonomously. In addition, the introduction of evaluation items for the direct prevention of industrial accidents by construction site workers is expected to have a positive effect on accident statistics related to the construction industry;
- (5) Measures are needed to encourage voluntary safety and health activities of construction companies subject to evaluation and to induce active participation. To improve these aspects, efficient evaluation and the presence of a supervisory authority are also important.

3. Suggestions for an Improved System and Evaluation Details

The primary objective of this revision is to enhance the effectiveness of the system in terms of encouraging voluntary prevention activities of construction companies. For this, the details of the evaluation indicators and scores were revised. In addition, the classification of the evaluation target companies was significantly changed to grow the number of companies that can participate in the system.

The details of the system in effect in the Korea Occupational Safety and Health Agency and the evaluation history data were analyzed to find possibilities for improvement. Based on the derived results, an improvement model for the evaluation targets and evaluation items of the system was proposed. For effective revision, the validity of detailed evaluation indicators and evaluation target calculations was reviewed through the current status of major disasters, the participation rate of this system for the past 5 years, score statistics for each group, and the collection of stakeholder opinions via interview, survey, and public hearings.

3.1. Evaluation Targets and Classification Improvement

In order to encourage autonomous safety and health activities of construction companies, if a company participating in the "Evaluation of Construction Company Industrial Accident Prevention Activities" achieves a certain level of performance score or higher, it can receive additional points from PQ. In the existing system, the evaluation targets companies within the first 1000 places in the construction capability evaluation ranking of general construction companies with civil and building construction licenses; thus, 12,000 out of about 13,000 general construction companies are restricted from participating. Therefore, it is necessary to encourage all general construction companies to participate in the system, and this can be achieved if those companies obtain the qualifications necessary to participate in the evaluation. As outlined below, this is the direction of our suggested improvements, so that the increased evaluation targets can be efficiently classified, and systematic evaluation can be performed.

3.1.1. Expansion of Evaluation Targets

To encourage participation in the system and to promote voluntary safety and health activities of companies, it was proposed to expand the evaluation targets from those in the first 1000 places in the construction capacity evaluation ranking of general construction companies with civil and building construction licenses to all general construction companies.

Previously, the evaluation qualification criteria limited participation to those companies with civil and building construction licenses, but as shown in Figure 7, companies that would be allowed to voluntarily participate if we were to expand the evaluation target to all general construction companies can earn additional points from PQ. This is expected to alleviate the issue of equity between companies and increase the number of participants. Classification of license

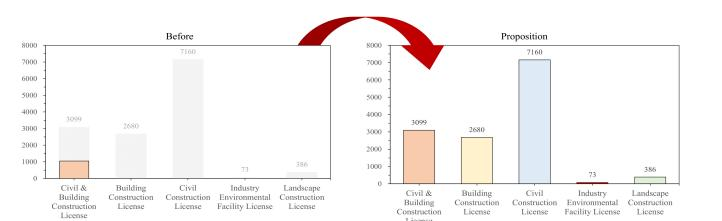


Figure 7. Expansion of system evaluation target qualifications (total number of construction companies: Construction Association of Korea, 2020).

3.1.2. Improvements to the Classification of Evaluation Targets

In the new target classification system, the classification criteria from Groups 1 (G1) to 4 (G4) classified by the construction capacity evaluation ranking were used to divide companies based on integrated construction capacity evaluation amount ranking and reorganize them into Evaluation Groups 1 (EG1) through 3 (EG3), as shown in Table 8.

License

Classification of license

	Before		Proposition						
Classification	Construction Capacity Evaluation Amount Ranking		Classification	* Integrated Construction Capacity Evaluation Amount Ranking					
G1	1st-100th	c)	EG1	1st-300th					
G2	101st-300th	4	EG2	301st-1000th					
G3	301st-600th		EG3	All general construction companies					
G4	G4 601st-1000th		105	below 1001st					

Table 8. Proposal of classification system for evaluation targets.

* Integrated construction capability evaluation amount: sum of construction capacity evaluation number for all licenses held by general construction companies.

> Evaluation Group 1 (EG1) consists of companies with high interest in voluntary participation in safety and health activities set by the Korea Occupational Safety and Health Agency for Harm and Hazard Prevention Plan system.

> Evaluation Group 2 (EG2) consists of companies that have participated in the existing system and have sufficient evaluation experience, safety, and health performance.

> Evaluation Group 3 (EG3) consists of companies that plan to participate in the expansion of evaluation targets. To apply more comfortable indicators than other evaluation groups, Evaluation Group 3 was composed of new participating companies and small companies.

> As the number of companies to be evaluated increases, the purpose of the proposed three evaluation groups is to prevent confusion in the evaluation and to facilitate the evaluation and management of supervisory agencies.

3.2. Improvement of Evaluation Items

Previously, the scope of participation in the evaluation target of the system was expanded, and a new classification system was proposed. Accordingly, detailed evaluation items were improved in consideration of the overall size, safety, and health capabilities of general construction companies, and evaluation items that positively influence the accident index of the construction industry were developed.

- 3.2.1. Improvement of Common Items
- a. Employers' safety and health education, inspection, and participation in events
 - Because the completion of safety and health education is extended to all general construction companies, it is proposed that the employer can be provided online or offline education for smooth evaluation, as shown in Table 9;
 - Participation in on-site safety and health inspection and safety inspection day events was changed to on-site safety inspection and improvement measures, as shown in Table 10. Therefore, it was proposed to prevent potential worker hazards in advance by safety inspections being conducted on-site by the employer and implementing practical improvement measures;
- b. Percentage of full-time employees who are safety and health managers (only Type A)
 - According to evaluation history, most companies classified as Type B among the top groups achieved an average of 35 points or more out of 40 points in the previous evaluation. In addition, even if the proportion of regular workers is less than 20%, a basic score of 15 points can be obtained, so discrimination against evaluation has decreased. Therefore, the ratio of regular workers increased, and the points allocated were adjusted, as shown in Table 11;
- c. Safety and health organization
 - The evaluation items and scores were organized according to the newly configured evaluation group classification system for evaluation items classified based on the construction capability evaluation amount ranking from Group 1 to Group 4. Considering the level of companies classified from Evaluation Group 1 to Evaluation Group 2, a formula for calculating the score of the safety and health organization was proposed, and for Evaluation Group 3, the minimum evaluation items for safety and health organization were applied (As shown in Table 12).
- d. Efforts to reduce accidents and fatalities The accident fatality reduction effort indicator is a newly constructed evaluation indicator to reduce serious accidents that cause worker deaths during construction through participation in the system. Therefore, to effectively reduce major accidents in the construction industry, proposals were made for each type of construction company, as shown in Table 13.

	Before			Proposition					
Detailed Indicators	Evaluation Type	Points	-	Detailed Indicators	Evaluation Type	Points			
Completion of safety	Type A 25		сþ	Completion of safety	Type A	15			
and health education	Туре В	25	-	and health education	Туре В	25			
Completion of offli	ne education for empl	oyer	-	Completion of online a	nd offline education for	r employers			

Table 9. Evaluation details for completion of safety and health education.

Table 10. Evaluation details for on-site safety inspection and improvement measures.

Be	efore			Proposition					
Detailed Indicators	Evaluation Type	Points	_	Detailed Indicators	Evaluation Type	Points			
Participation in on-site safety and health inspection, _ safety inspection day event	Type A	15	_	on-site safety inspection and	Type A	25			
	Туре В	25		improvement measures	Туре В	25			

Employers' inspection and event participation Once a month (2.5 points), Total 10 times (10 months) Employers' inspection and improvement measures Once a month (2.5 points). In cases of additional inspection, 0.5 points are given only once a month. Up to 3 points/month given when employers perform safety and health checks and improvement measures at two or more different construction sites

Before			Proposition	
Detailed Indicators	Points		Detailed Indicators	Points
Percentage of full-time employees who are safety and health managers over 60%	40		Percentage of full-time employees who are safety and health managers over 70%	25
Percentage of full-time employees who are safety and health managers over 50%	35		Percentage of full-time employees who are safety and health managers over 60%	20
Percentage of full-time employees who are safety and health managers over 40%	30	с¦>	Percentage of full-time employees who are safety and health managers over 50%	15
Percentage of full-time employees who are safety and health managers over 30%	25		Percentage of full-time employees who are safety and health managers over 40%	10
Percentage of full-time employees who are safety and health managers over 20%	20		Percentage of full-time employees who are safety and health managers over 30%	5
Percentage of full-time employees who are safety and health managers less than 20%	15		Percentage of full-time employees who are safety and health managers less than 30%	0

Table 11. Evaluation details for percentage of full-time employees who are safety and health managers.

3.2.2. Improvement of Additional Points

- a. Korea Occupational Safety and Health Management System (KOSHA-MS) certification
 - Only companies with sufficient safety and health competency and voluntary preventive efforts are eligible for KOSHA-MS certification (maintaining), and the Korea Occupational Safety and Health Agency performs the application and certification process. Therefore, it is suggested to verify that companies have sufficient safety and health capabilities and to maintain the existing items as items that provide additional points to companies that have performed appropriate certification procedures, as shown in Table 14.
- b. Safety and health-related award performance
 - The safety and health-related awards were not reflected in the additional points because the previous study expected fewer awards. However, in recent years, the importance of disaster-related issues, safety, and health has increased, and companies are conducting voluntary research and technology development related to safety and health. To reflect the voluntary efforts of companies as a result of awards related to safety and health, a new additional point index, as shown in Table 15, was proposed.

3.3. Survey about the Suggested System and Evaluation Details

To verify the validity of the new evaluation of construction companies' industrial accident prevention activities proposed in this study, a questionnaire survey was conducted on the degree of awareness of the existing system, improvement model for the evaluation target, and improvement model for detailed evaluation items. The survey was conducted on various stakeholders, including workers in the HSE part of construction companies, owners of companies, labor unions, business associations, governmental agencies, and university professors in the construction safety engineering field. Among the construction companies registered with the Ministry of Land, Infrastructure, and Transport following Article 9 of the Framework Act on Construction Industry, all general construction, industry environmental facility, and landscape construction, civil construction, industry the survey was conducted using a Google form, and the questionnaire was distributed via the Korea Occupational Safety and Health Agency, Construction Association of Korea, Korean Society of Safety, Korea Temporary Equipment Association, and the Korean Society of Hazard Mitigation for about 30 days.

	Before					Proposition		
Classification	Evaluation Indicators	Evaluation Type	Points		Classification	Evaluation Indicators	Evaluation Type	Points
G1	 In cases where the head office has a dedicated safety and health organization and there are 5 or more employees in charge of safety and health work, including an executive who is dedicated 	Туре А	20		EG1	Formula for calculating point for the safety and health organization $= \frac{m}{5 - \frac{2}{\sqrt{2m} \times (n-1)}} \times 10$	Type A	0–10
(1st–100th)	only to safety and health work.	Туре В	50		(1st-300th)	299		
	2. In cases where the head office has a dedicated safety and health organization and there are 5 or more employees in charge of safety and	Type A	10			Formula for calculating point for the safety and health organization $m_{\rm ext} = 20$	Type B	0–20
	health work.	Туре В	25			$=rac{m}{5-rac{2}{299} imes(n-1)} imes 20$		
	1. In cases where the head office has a dedicated safety and health organization and there are 3 or more employees in charge of safety and	Type A	20			Formula for calculating point for the safety and health organization	Type A	0–10
G2	health work.	Туре В	50	¢	EG2	$= \frac{m}{3 - \frac{2}{699} \times (n - 301)} \times 10$		
(101st-300th)	2. In cases where the head office has a 2 or more employees in charge of safety and health work, including 1 qualified as a safety and	Type A	10		(301st-1000th)	Formula for calculating point for the safety and health organization $m = \frac{m}{2} \times 20$	Type B	0–20
	health manager.	Туре В	25			$=rac{m}{3-rac{2}{699} imes(n-301)} imes 20$		
	 In cases where the head office has a 2 or more employees in charge of safety and health work, including 1 qualified as a safety and 	Type A	20			1. In the case where the head office has a 1 or	Type A	10
G3	health manager.	Туре В	50			more employees in charge of safety and health work, including 1 qualified as a safety		
(301st-600th)	2. In cases where the head office has a 1 or more employees in charge of safety and health work, including 1 qualified as a safety and	Type A	10		EG3	and health manager.	Туре В	20
	health manager.	Туре В	25		(below 1001st)			
G4	1. In cases where the head office has a 1 or more employees in charge of safety and health work, including 1 qualified as a safety and	Type A	20		``````````````````````````````````````	2. In the case where the head office has a 1	Type A	5
(601st–1000th)	health manager.	Туре В	50			or more employees in charge of safety and		
. ,	2. In cases where the head office has a 1 or more	Type A	10			health work.	Type B	10
	employees in charge of safety and health work.	Туре В	25				туре в	10

Table 12. Evaluation details for safety and health organization.

m: number of employees in charge of safety and health work, including one qualified safety and health manager at the head office. n: integrated construction capability evaluation ranking. The formulas for calculating points for the safety and health organization cannot exceed the maximum points.

Classification			Evaluation Indicators		Evaluation Type	Points
		=	System scaffold use performance Number of private construction sites with system scaffolding installed		Type A	0
Civil and Building Construction License/	System scaffold use performance		Number of private construction sites	×35	• •	25
Building Construction License		=	System scaffold use performance Number of private construction sites with system scaffolding installed	×45	Туре В	0
			Number of private construction sites	~ 10		30
	 Construction machinery and equipment inspection performance 	=	Construction machinery and equipment inspection performance Number of construction sites that inspected 5 major construction equipment	×35	Type A	0
			Number of construction sites	100		25
Civil Construction License/Industry Environmental Facility License/Landscape Construction License		=	Construction machinery and equipment inspection performance Number of construction sites that inspected 5 major construction equipment	×45	Туре В	0
			Number of construction sites	× 10		30
	② Fall disaster prevention efforts	=	Fall disaster prevention efforts Number of construction sites using aerial work platforms or ladder-type work platforms	×35	Type A	0 - 25
			Number of construction sites			25
		=	Fall disaster prevention efforts Number of construction sites using aerial work platforms or ladder-type work platforms	×45	Туре В	0
			Number of construction sites			30

Table 13. Evaluation details for efforts to reduce accidents and fatalities.

Five major types of construction equipment—excavators, truck, mobile crane, vehicle-mounted aerial platform, forklift. The formulas for calculating points for safety and health organization cannot exceed the maximum points.

Evaluation Indicators	Points
 In case of obtaining or maintaining certification 	5
 Applying for certification 	2

Table 14. Evaluation details for KOSHA-MS certification.

Table 15. Evaluation details for safety and health-related award performance.

Evaluation Indicators	Points
 Safety and health-related award performance Award achievement 1 point, maximum 3 points 	0–3

3.3.1. Questionnaire

The questions in the questionnaire were divided into main and subcategories, as shown in Table 16; the questionnaire was developed, and a sample of the questionnaire is shown in Table 17.

Main Category	Subcategory	Development of Survey Item				
	(1) Company information	Classification of company size Classification of license				
Common	(2) Surveyor information	Personal history				
	(3) Questions related to the existing system	Recognition of existing system Existing system participation experience				
Evaluation targets	(1) Expanding evaluation targets	Opinion on the evaluation target expansion model				
and classification improvement model	(2) Classification for evaluation targets	Opinion on the classification system improvement model Opinion on the reorganized Evaluation Group				
Improvement model of evaluation items	(1) Common item improvement model	Employers' safety and health education, inspection and participation in events Percentage of full-time employees who are safety and health managers Safety and health organization Efforts to reduce accidents and fatalities				
	(2) Additional points improvement model	Safety and health-related award performance				

Table 16. Surve	ey items by c	lassification.
-----------------	---------------	----------------

3.3.2. Survey Results

Opinions on the proposed improvement model study were analyzed using survey responses distributed through five organizations for all general construction companies. Regarding the size of the companies belonging to the survey respondents, 59% of the total respondents were large companies, 11% mid-sized companies, and 30% small and medium-sized companies, and the status of license holdings for affiliated companies is shown in Figure 8a. Figure 8b shows the industry experience of the survey.

In Figure 9a, we can see that 59% answered "know" in the survey to the question regarding whether they knew the system. In addition, the survey question regarding whether they participated in the system, the percentage of nonparticipation was found to be 70%. Among nonparticipating companies, 97% of all respondents with "neutral" or higher expressed willingness to participate in the future, as shown in Figure 9b.

Figure 10 shows the questionnaire survey on the model for expanding the evaluation targets and improving the classification system proposed in this study. (1) In the expanded opinion of the evaluation target, more than 72.7% answered "agree", 25% answered "neutral", and 2.3% answered "disagree". (2) Regarding opinions about whether the classification system required improvement, 59.1% answered "agree". With regard to the proposed classification system, more than 54% of the responses from Evaluation Groups 1 to 3 were positive.

			□ E	valuation tar	gets and	classification i	improven	nent model			
				- E	xpanding	g evaluation t	argets				
			Before						F	roposition	
) places in the co n companies wit					¢	All general construction companies			
				- Clas	sification	for evaluatio	n targets				
			Before						F	roposition	
Classificatio	n	Construction ca	apacity eva	aluation amo	unt ranki	ng		Classific	ation	capa	ated construct city evaluation ount ranking
G1			1st-1	00th			r\$	EG	1		1st-300th
G2			101st-	-300th				EG2	2	30)1st-1000th
G3 G4			301st-					EG3		All general constructior companies below 1001s	
		struction capabil	-		construct	tion companie rvey content	es				
- What is	s the opini	on of the question						t of Evaluation ion companies?		ruction Con	npany Industr
Answer	1	Strongly Agree	2	Agree	3	Neutral	4	Disagree	5	Stro	ngly disagree
Weight		100	5	75		50		25		0	
Comments - Evaluat	or higher with less ion Group	score of 50 r than 50 score 9 1 (EG1) consist upational Safety									
Answer	1	Strongly Agree	2	Agree	3	Neutral	4	Disagree	5		ngly disagree
Weight		100	5	75		50		25		0	
	or higher	score of 50 r than 50 score									
Response rate according to company classification	90% - 80% -	Civil & Building Con Civil Construction Li Building Construction Response rate 59%	icense	15e 85%	100% 90% 80% 70% 60% 50%	ess est	00% 90% 80% 70% 50%				

Table 17. Example of a survey on the improvement model for evaluation target.

Figure 8. Surveyor's basic information: (a) classification and license of surveyor's company; (b) surveyor's career length.

10%

0%

Small-size company

 $\mathbf{\lambda}$

Medium-size

company

(a)

Major company

10%

0%

Less than 5

years

10%

0%

Less than 15

years

Less than 10

years

(b)

Over 15 years

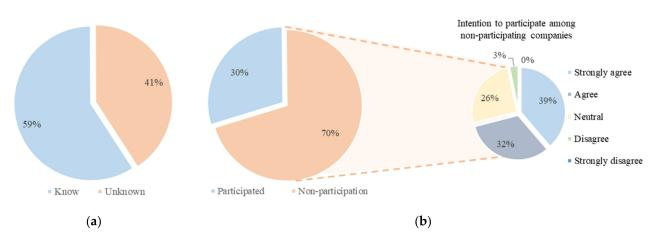
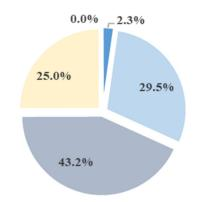
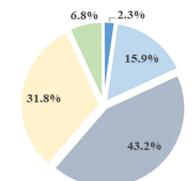
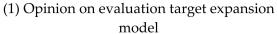
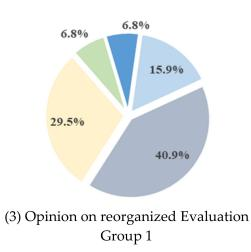


Figure 9. Survey results on existing systems: (**a**) recognition of the existing system; (**b**) experience and intention to participate in the existing system.

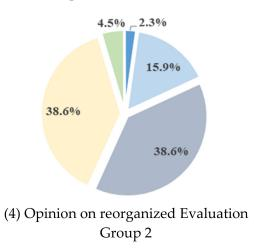








(2) Opinion on classification system improvement model





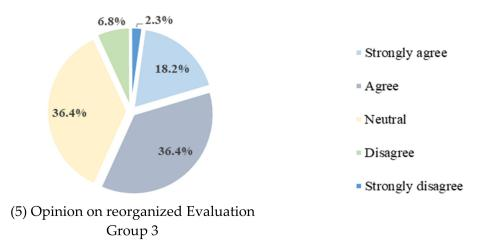


Figure 10. Survey results for evaluation targets and the classification improvement model.

In Figure 11, the score for each questionnaire item is calculated by applying weights to opinions as expressed through survey responses. In addition, there were answers such as "If this system is expanded to all general construction companies, there will be an effect of preventing industrial accidents", "It is possible to acquire additional PQ points that were not previously received", and "The existing criteria for evaluation were unreasonable. It is reasonable to expand the evaluation target" as comments on the expanded evaluation target. As regards comments on the improvement of the classification system, some of the answers were "It is necessary to actively promote the improvement model", "It should be improved to take into account the size of the company and its safety and health capabilities", and "It is necessary to sequentially reflect the improved model". Opinions on improvement from EG1 to EG3 showed a score of 60 or more on a weighted average scale, and most of the participants from these groups offered positive answers.

Figure 12 shows the results of the survey on the improvement model by item. Regarding the common item, 67.1% of the respondents expressed a positive opinion regarding the improvement of employers' safety and health education, inspection, and participation in events. The percentage of full-time employees appointed as safety and health managers is a model that reinforces the existing evaluation indicator (increasing the proportion of regular workers and removing the basic point), and 61.3% answered positively in the questionnaire. A total of 61.3% responded with positive opinions regarding the item on "safety and health organization", which was proposed to enable evaluation at the enterprise level by applying the improved classification system. As regards opinions on the item on "efforts to reduce accidents and fatalities", which was newly formed, 59.1% answered positively. In the questionnaire on additional points, 59.1% answered positively to the newly proposed "safety and health-related awards" performance.

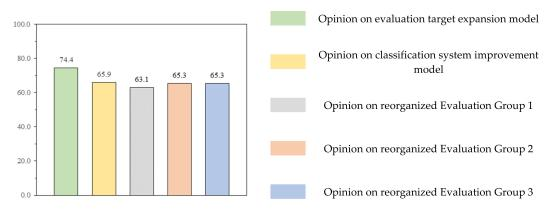
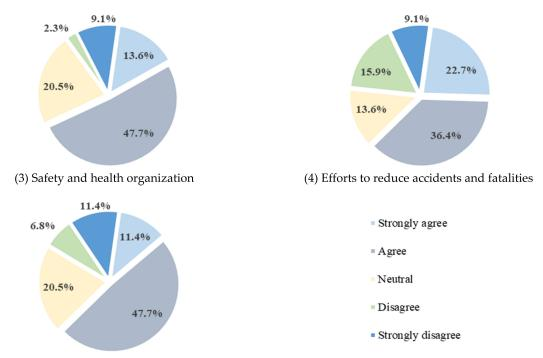


Figure 11. Survey weighted score for evaluation targets and the classification improvement model.

In Figure 13, the average score converted to weight was 60 or higher. Table 18 summarizes the comments and opinions of each questionnaire item for each improvement model.



(1) Employers' safety and health education, inspection and (2) Percentage of full-time employees who are safety and participation in events health managers



(5) Safety and health-related award performance

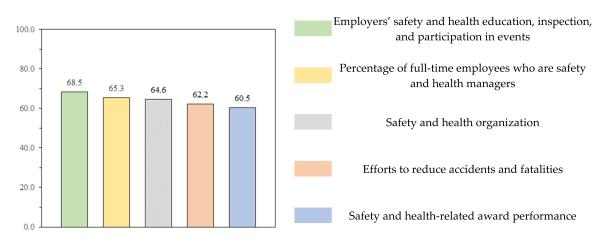
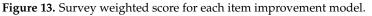


Figure 12. Survey results for each item improvement model.



Survey Content	Comments with a Score of 50 or Higher	Comments with Less than 50 Score				
(1) Employers' safety and health education,	 Measures must be prepared to enable accurate evaluation of the company to be evaluated 	• Due to misuse of proxy attendance, online education is insufficient				
inspection, and participation in events	Online/offline education is effective if appropriate contents are developed	· The number of offline education lefts should be higher				
(2) Percentage of full-time employees who	 Since the adjustment in the proportion of regular workers is a big change, it needs to be implemented gradually 	 In reality, it can be difficult for all companies to offer full-time jobs 				
are safety and health managers	• It is reasonable to adjust the proportion of regular workers and distribute them	 It can be difficult to secure a full-time ratio of top constructio companies due to the large number of health and safety managers employed 				
(3) Safety and health organization	 There is a need for evaluation, reflecting the size of the company and legal regulation on the organizational structure of safety and health 	 In the case of newly participating companies, obtaining a certificate from the organization of safety and health can be difficult 				
	This will reduce fatal accidents and improve disaster indicators	· It can be difficult to count and evaluate performance				
(4) Efforts to reduce accidents and fatalities	 It is also important to ensure the safety of the system scaffolding and to supervise it during installation 	 It is necessary to recruit personnel from supervisory authorities 				
	• An indicator that considers the features of all construction sites, legal regulations, and the role of supervisors is important	· Fair evaluation must be accurate and reliable				
	1 1	· A policy to support costs related to the indicator is needed				
	• It is difficult to award this, but it is reasonable as an additional point indicator	• It is necessary to secure objectivity and reliability for award performance				
(5) Safety and health-related award performance	• It is effective in expanding recognition of the importance of awards related to safety and health	 For companies with many construction sites, the frequency of accidents is high, making it difficult to win awards 				
performance		 A thorough verification by the supervisory authority is required for determining performance worthy of an award 				

 Table 18. Additional comments on each item of the improvement model.

4. Conclusions

Voluntary safety and health activities are encouraged by reflecting the evaluation results of construction companies participating in "Evaluation of Construction Company Industrial Accident Prevention Activities" in PQ. The evaluation targets of the system are classified into Groups 1 to 4 in the first 1000 places in the ranking of construction capacity evaluation of general construction companies with civil and building construction licenses. The performance evaluation is classified into Types A and B according to the presence or absence of a workplace where a safety and health manager should be appointed and is evaluated by item.

From the performance evaluation data collected for six years, the participation rate and performance evaluation points of the companies participating in the system were analyzed by being divided by year, group classification, and evaluation items. As a result of the analysis, it was found that the higher the rank of construction capacity evaluation or the higher the percentage of possession of Type B was, the higher the performance evaluation score. This indicates that the economic scale of a company and the ratio of large-scale workplace holdings represent safety, health competency, and level. Therefore, if the system taking this into account is improved and effective disaster prevention evaluation items are supplemented, usability can be maximized.

In this study, a model for improving the system was proposed, and the appropriateness of the model was analyzed through a questionnaire survey of people related to general construction companies. In addition, this suggests an effective application direction for the improvement model.

- (1) Suggestions regarding evaluation target and classification adjustment:
 - The existing evaluation target was limited to 1000 general construction companies with civil and building construction licenses. In the proposed model,

evaluation targets are expanded, and qualifications are granted so that all general construction companies can participate;

- In the case of improvement of the classification system, the experience of participating in the evaluation and the safety and health competency of companies with participation qualifications were considered. This led to the proposed classification into EG1, EG2, and EG3 as the ranking of the total construction capability evaluation (total construction capacity evaluation number of licenses held by general construction companies);
- The results of the survey of relevant parties are shown in Figures 10 and 11, and the positive rate for expanding the evaluation target was 72.7% (weight score 74.4), while the positive rate for improving the classification system was 59.1% (weight score 65.9). Most of the respondents gave positive answers in the questionnaire regarding the expansion of evaluation targets and the classification system improvement model.
- (2) Suggestions regarding evaluation item improvement:
 - To expand the evaluation target and satisfy the classification system improvement model, an evaluation item improvement model is proposed. Existing common items and additional points have been improved, and assigned points have been changed in consideration of the size of the company and the level of safety and health management;
 - Among the most common items, "Employers' safety and health education, inspection, and participation in events" was used to encourage actual improvement measures after online/offline parallel education of the employer and employers' on-site safety and health check. "Percentage of full-time employees who are safety and health managers" increased the rate of hiring regular workers and removed the basic points to increase discrimination. In "safety and health organization", the calculation formula was developed in consideration of the ranking of the integrated construction capability evaluation amount of construction companies and safety and health capability. To directly reduce fatal accidents in the construction industry, "efforts to reduce accidents and fatalities" is classified as a license held by a construction company, and an evaluation indicator is presented;
 - As regards additional points, "safety and health-related award performance" was added, while the "Korea Occupational Safety and Health Management System (KOSHA-MS) Certification" was kept in order to encourage voluntary safety and health activities, as well as research and technology development by companies;
 - The survey results are shown in Figures 12 and 13, and in the multiple-choice question on the proposed evaluation item improvement model, more than 59.1% (weight score 60.5) of the responses were positive. Table 18 summarizes the short-answer opinions of the questionnaire survey based on a 50-point weight, and the answers are focused on the evaluation and supplementation of the proposed improvement model.
- (3) Suggestions regarding improving implementation:
 - In this study, the expansion and classification of evaluation targets were improved to encourage the participation of more construction companies, and an effective level evaluation and accident reduction model was proposed to improve the evaluation items;
 - The system is operated as a system that encourages construction companies to voluntarily participate in disaster prevention activities, so there is no role or economic support as a legal device designated and implemented by the state. Thus, if the performance evaluation score is 50 or more, a maximum of +1 points is given to the preliminary screening of the bid participation qualification, reflecting the efforts of participating companies to prevent accidents. Therefore, in order for construction companies to voluntarily participate in the system improve-

ment model, additional points for PQ should be offered, and the performance evaluation scores should be reflected in the national public work bidding system;

- The supervisory authority must provide evaluation solutions and manuals for each company to be evaluated, promote active public relations activities, hire evaluation personnel, and establish an evaluation system for accurate evaluation;
- In future, if the evaluation data of this system are analyzed and the evaluation items are continuously improved along with R&D, it will contribute to active accident prevention and improvement of safety and health awareness of construction companies.

It is obligatory for this system to be revised every three years based on the recent status of serious accidents in the construction industry and the effectiveness as evaluated by the authorities. This means that if the suggested model is adopted and imposed, the effectiveness of this model should be evaluated 3 years later. Therefore, it is expected that the effectiveness of the suggested model could be investigated based on the change of the status and trends of occupational accident and fatality rates, participation rates, and the detailed scoring results of the participating companies.

Author Contributions: Conceptualization, S.-Y.K. and S.K.; methodology, S.-Y.K., D.W. and S.K.; software, Y.-J.K.; validation, S.-Y.K., S.M. and S.K.; formal analysis, S.-Y.K. and S.M.; investigation, S.-Y.K. and S.M.; resources, Y.-J.K. and S.K.; data curation, S.-Y.K.; writing—original draft preparation, S.-Y.K.; writing—review and editing, S.K.; visualization, S.M. and D.W.; supervision, S.K.; project administration, S.K.; funding acquisition, S.K. All authors have read and agreed to the published version of the manuscript.

Funding: This research was conducted by the research project of the Korea Occupational Safety and Health Agency. This research was also funded by the National Research Foundation of Korea (NRF) (No. NRF-2021R1A5A1032433).

Institutional Review Board Statement: Not applicable.

Informed Consent Statement: Not applicable.

Data Availability Statement: Data are contained within the article.

Acknowledgments: This research was conducted by the research project of the Korea Occupational Safety and Health Agency. This work was also supported by a National Research Foundation of Korea (NRF) grant funded by the Korea government (MSIT) (No. NRF-2021R1A5A1032433).

Conflicts of Interest: The authors declare no conflict of interest.

References

- Korea Ministry of Employment and Labor. "Five-Year Occupational Accident Prevention Plan" Policy Resources. 2020. Available online: http://www.moel.go.kr/policy/policydata/view.do?bbs_seq=20200700536 (accessed on 24 February 2021).
- Kim, H.J. A Study on the Establishment of Mid & Long Term Strategies for Prevention of Occupational Accident Plan. 2019. In Occupational Safety and Health Research Institute Report; Occupational Safety and Health Research Institute: Ulsan, Korea, 2019.
- 3. Tam, C.M.; Zeng, S.X.; Deng, Z.M. Identifying Elements of Poor Construction Safety Management in China. *Saf. Sci.* 2004, 42, 569–586. [CrossRef]
- Sousa, V.; Almeida, N.M.; Dias, L.A. Risk-based Management of Occupational Safety and Health in the Construction Industry– Part 1: Background Knowledge. Saf. Sci. 2014, 66, 75–86. [CrossRef]
- Misiurek, K.; Misiurek, B. Methodology of Improving Occupational Safety in the Construction Industry on the Basis of the TWI Program. Saf. Sci. 2017, 92, 225–231. [CrossRef]
- Mohammadi, A.; Tavakolan, M.; Khosravi, Y. Factors Influencing Safety Performance on Construction Projects: A Review. Saf. Sci. 2018, 109, 382–397. [CrossRef]
- Campo, G.; Cegolon, L.; Merich, D.D.; Pellicci, U.F.M.; Heymann, W.C.; Pavanello, S.; Guglielmi, A.; Mastrangelo, G. The Italian National Surveillance System for Occupational Injuries: Conceptual Framework and Fatal Outcomes, 2002–2016. *Int. J. Environ. Res. Public Health* 2020, *17*, 7631. [CrossRef]
- 8. Perttula, P.; Korhonen, P.; Lehtelä, J.; Rasa, P.L.; Kitinoja, J.P.; Mäkimattila, S.; Leskinen, T. Improving the Safety and Efficiency of Materials Transfer at a Construction Site by Using an Elevator. *J. Constr. Eng. Manag.* **2006**, *132*, 836–843. [CrossRef]
- Pinto, A.; Nunes, I.L.; Ribeiro, R.A. Occupational Risk Assessment in Construction Industry–Overview and Reflection. *Saf. Sci.* 2011, 49, 616–624. [CrossRef]

- 10. Li, H.; Chan, G.; Wong, J.K.W.; Skitmore, M. Real-time Locating Systems Applications in Construction. *Autom. Constr.* **2016**, *63*, 37–47. [CrossRef]
- 11. Winge, S.; Albrechtsen, E.; Mostue, B.A. Causal Factors and Connections in Construction Accidents. *Saf. Sci.* **2019**, *112*, 130–141. [CrossRef]
- 12. Xu, Q.; Xu, K. Analysis of the Characteristics of Fatal Accidents in the Construction Industry in China Based on Statistical Data. *Int. J. Environ. Res. Public Health* **2021**, *18*, 2162. [CrossRef]
- 13. Nadhim, E.A.; Hon, C.; Xia, B.; Stewart, I.; Fang, D. Falls from Height in the Construction Industry: A Critical Review of the Scientific Literature. *Int. J. Environ. Res. Public Health* **2016**, *13*, 638. [CrossRef]
- 14. Kim, H.S.; Lim, J.H.; Lee, J.; Kang, Y.J.; Kim, S. Experimental Investigations on Ultimate Behavior of Fabricated Mobile Scaffolds. *Metals* **2021**, *11*, 851. [CrossRef]
- 15. Bong, J.K.; Lee, H.D.; Kim, S.; Mha, H.-S.; Yim, D.-K.; Won, J.-H. Probabilistic Characteristics of Moment Capacity and Rotational Stiffness of Wedge Joints Used in Support Systems Reflecting Reused Members. *Appl. Sci.* **2019**, *9*, 4056. [CrossRef]
- Lee, H.D.; Won, J.-H.; Jang, N.-G.; Mha, H.-S.; Jeong, S.-C.; Kim, S. Experimental Study on Load Carrying Capacity En-hancement of System Supports Considering Full Installation of Bracing Members. *Int. J. Steel Struct.* 2020, 20, 2051–2067. [CrossRef]
- Acharya, N.K.; Lee, Y.D.; Im, H.M. Conflicting Factors in Construction Projects: Korean Perspective. *Eng. Constr. Archit. Manag.* 2006, 13, 543–566. [CrossRef]
- 18. Kim, S.; Bejaj, D. Risk Management in Construction: An Approach for Contractors in South Korea. Cost Eng. 2000, 42, 38–44.
- Oh, T.K.; Kwon, Y.J.; Oh, B.H.; Gwon, Y.I.; Yoon, H.K. Suggestions for Safety Coordinator's Roles at Each Construction Stage (client, designer, supervisor, and contractor) to Improve Safety and Health Activities in South Korea. Saf. Sci. 2021, 133, 104994.
- Gong, S.; Gao, X.; Li, Z.; Chen, L. Developing a Dynamic Supervision Mechanism to Improve Construction Safety Investment Supervision Efficiency in China: Theoretical Simulation of Evolutionary Game Process. *Int. J. Environ. Res. Public Health* 2021, 18, 3594. [CrossRef]
- 21. Soltanmohammadlou, N.; Sadeghi, S.; Hon, C.K.H.; Mokhtarpour-Khanghah, F. Real-time Location Systems and Safety in Construction Sites: A Literature Review. *Saf. Sci.* **2019**, *117*, 229–242. [CrossRef]
- 22. Umer, W.; Siddiqui, M.K. Use of Ultra Wide Band Real-Time Location System on Construction Jobsites: Feasibility Study and Deployment Alternatives. *Int. J. Environ. Res. Public Health* **2020**, *17*, 2219. [CrossRef]
- 23. Malekitabar, H.; Ardeshir, A.; Sebt, M.H.; Stouffs, R. Construction Safety Risk Drivers: A BIM Approach. *Saf. Sci.* 2016, *82*, 445–455. [CrossRef]
- Rey-Merchán, M.C.; Gómez-de-Gabriel, J.M.; López-Arquillos, A.; Fernández-Madrigal, J.A. Virtual Fence System Based on IoT Paradigm to Prevent Occupational Accidents in the Construction Sector. *Int. J. Environ. Res. Public Health* 2021, 18, 6839. [CrossRef] [PubMed]
- Pham, K.T.; Vu, D.N.; Hong, P.L.H.; Park, C. 4D-BIM-Based Workspace Planning for Temporary Safety Facilities in Construction SMEs. Int. J. Environ. Res. Public Health 2020, 17, 3403. [CrossRef] [PubMed]
- 26. Korea Occupational Safety and Health Agency. "Evaluation of Construction Company Industrial Accident Prevention Activities" Policy Resources. 2020. Available online: https://www.kosha.or.kr/kosha/business/preventiveactivity.do (accessed on 24 February 2021).