


Wavenumber, cm<sup>-1</sup>

Figure S1. IR spectra of functionalised MWCNTs collected from KBr pellets.



**Figure S2.** Magnetic properties of MWCNTs. Conducting meter with open (A) and closed circuit (B). Magnetic stirring bar (C). MWCNTs (D). Magnetic stirring bar attracting MWCNTs (**E**).




Figure S3. CVD set-up of the synthesis of VA-MWCNTs.

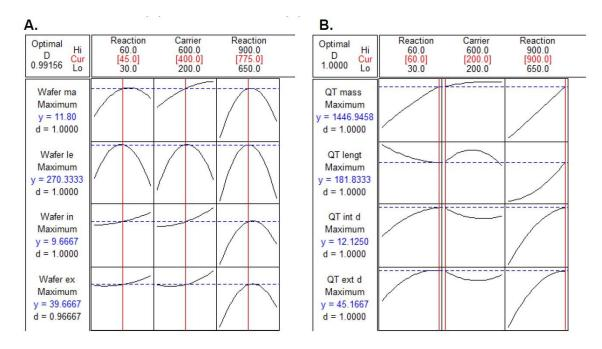


Table S1. BBDOE (A) Silicon Wafer and (B) Quartz Tube walls.