## Polyphenols from Salix tetrasperma impair virulence and inhibit quorum sensing of Pseudomonas aeruginosa

Islam Mostafa <sup>1</sup>, Hisham A. Abbas <sup>2</sup>, Mohamed L. Ashour <sup>3</sup>, Aziz Yasri <sup>4</sup>, Assem M. El-Shazly <sup>1</sup>, Michael Wink <sup>5,\*</sup> and Mansour Sobeh <sup>4,5,\*</sup>

- <sup>1</sup> Department of Pharmacognosy, Faculty of Pharmacy, Zagazig University, Zagazig, 44519, Egypt
- Department of Microbiology and Immunology, Faculty of Pharmacy, Zagazig University, Zagazig, 44519, Egypt
- <sup>3</sup> Department of Pharmacognosy, Faculty of Pharmacy, Ain Shams University, Cairo, 11566, Egypt
- <sup>4</sup> AgroBioSciences Research Division, Mohammed VI Polytechnic University, Lot 660–Hay MoulayRachid, Ben-Guerir, 43150, Morocco
- <sup>5</sup> Institute of Pharmacy and Molecular Biotechnology, Heidelberg University, Heidelberg, 69120, Germany
- \* Correspondence: wink@uni-heidelberg.de, mansour.sobeh@um6p.ma

## LC-MS/MS spectra of some selected compounds from the bark extract.

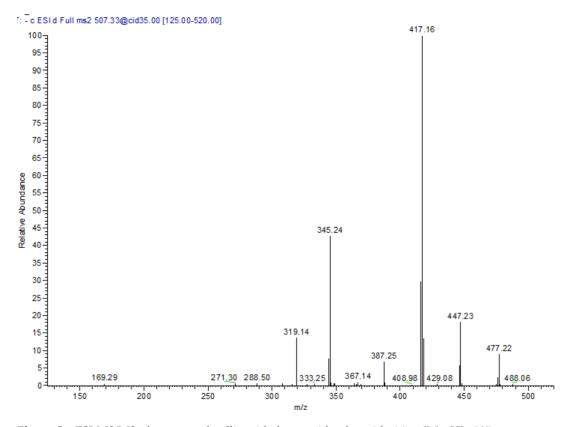


Figure S1. ESI-MS/MS of compound gallic acid glucuronide-glucoside (1) at [M – H]– 507

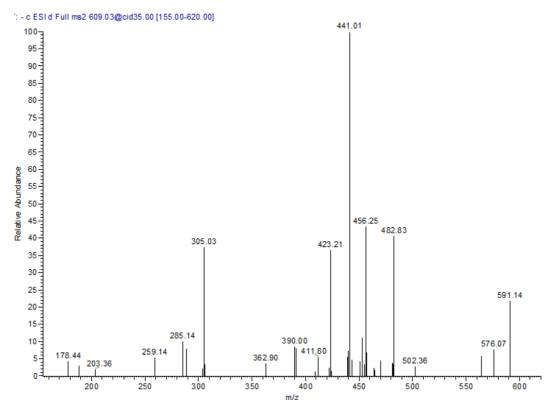


Figure S2. ESI-MS/MS of compound (epi)gallocate chin digallate (7) at [M – H]  $^{\!-}$  609

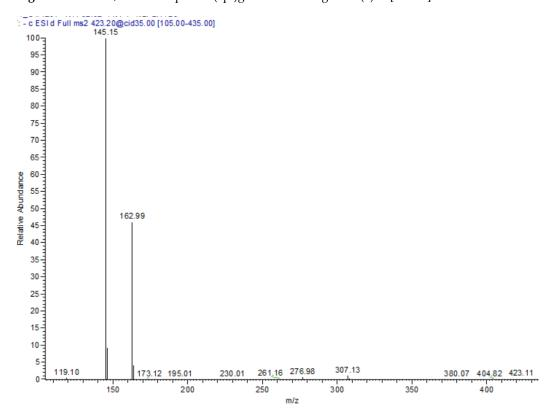


Figure S3. ESI-MS/MS of compound grandidentatin (20) at [M - H]- 423

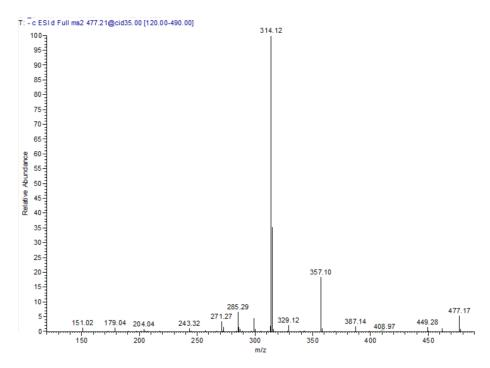


Figure S4. ESI-MS/MS of compound isorhamnetin-3-O-glucoside (22) at [M – H]<sup>-</sup> 477

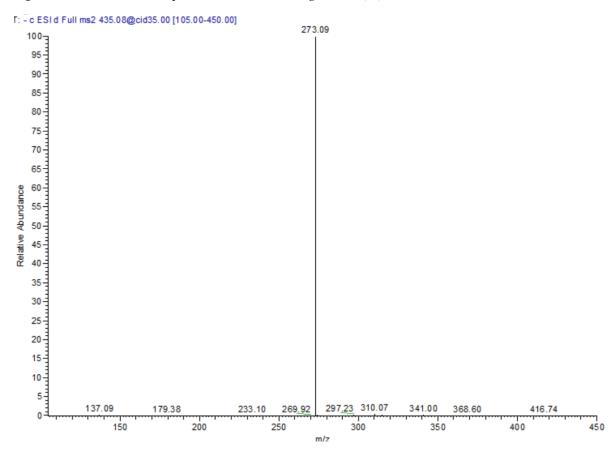


Figure S5. ESI-MS/MS of compound phlorizin (26) at [M – H]- 435