

Communication

# Synthesis and Properties of Pentafluorosulfanyl Group (SF<sub>5</sub>)-Containing Meta-Diamide Insecticides

Jae Gon Kim<sup>1</sup>, On-Yu Kang<sup>1,2</sup>, Sang Mee Kim<sup>1</sup>, Guldana Issabayeva<sup>1,3</sup>, In Seok Oh<sup>1,4</sup>, Yaeji Lee<sup>1,3</sup>, Won Hyung Lee<sup>5</sup>, Hwan Jung Lim<sup>1,3,\*</sup> and Seong Jun Park<sup>1,\*</sup>

- <sup>1</sup> Bio & Drug Discovery Division, Korea Research Institute of Chemical Technology (KRICT), 141 Gajeong-ro, Yuseong-gu, Daejeon 34114, Korea; jgkim@krict.re.kr (J.G.K.); dhdb0901@krict.re.kr (O.-Y.K.); smk95@krict.re.kr (S.M.K.): guldana@krict.re.kr (C.L.): ois0821@krict.re.kr (U.S.O.): leavi@krict.re.kr (Y.L.)
- smk95@krict.re.kr (S.M.K.); guldana@krict.re.kr (G.I.); ois0821@krict.re.kr (I.S.O.); leeyj@krict.re.kr (Y.L.)
- <sup>2</sup> Department of Chemistry, Sungkyunkwan University, Suwon 16419, Korea
  <sup>3</sup> Department of Medicinal and Pharmaceutical Chemistry, University of Science & Technology, Daejeon 34113, Korea
- <sup>4</sup> Department of Chemistry, Sogang University, Seoul 04107, Korea
- <sup>5</sup> Central Research Institute, Kyung Nong Co. Ltd., 34-14 Summeori-gil, Kyongju 38175, Korea; whlee1@dongoh.co.kr
- \* Correspondence: indium@krict.re.kr (H.J.L.); sjunpark@krict.re.kr (S.J.P.); Tel.: +82-42-860-7177 (H.J.L.); +82-42-860-7175 (S.J.P.)

Academic Editors: György Szöllösi and Eva Frank Received: 21 October 2020; Accepted: 23 November 2020; Published: 25 November 2020



MDF

**Abstract:** Herein, we describe novel pentafluorosulfanyl (SF<sub>5</sub>) group-containing meta-diamide insecticides. For the facile preparation of the SF<sub>5</sub>-based compounds **4a–d**, practical synthetic methods were applied. Among newly synthesized compounds, 3-benzamido-*N*-(2,6-dimethyl-4-(pentafluoro- $\lambda^6$ -sulfanyl)phenyl)-2-fluorobenzamide **4d** showed (i) a high insecticidal activity, (ii) an excellent selectivity to insects, and (iii) good levels of water solubility and log P values. In this study, we demonstrated that the pentafluorosulfanyl moiety could serve as an attractive functionality for the discovery of a new scope of crop-protecting agents.

Keywords: meta-diamide; pentafluorosulfanyl; insecticide; GABARs

## 1. Introduction

The introduction of a fluorine atom into a biologically active compound can have a significant influence on its properties. One or more incorporated fluorine atoms can alter the electrostatic and hydrogen bonding parameters of the molecule as well as its physicochemical and pharmacokinetic properties [1,2]. Currently, fluorine-containing substituents, which are commonly encountered in commercial pharmaceuticals and agrochemicals, include fluoroaromatic, trifluoromethyl (CF<sub>3</sub>), trifluoromethoxy (OCF<sub>3</sub>), and trifluoromethlythio (SCF<sub>3</sub>) functionalities [3,4]. Another fluorinated substituent that reflects the continuing development of a relatively new fluorinated building block with distinct properties could be the pentafluorosulfanyl (SF<sub>5</sub>) group. The SF<sub>5</sub> group is often called the "super-trifluoromethyl group", and aryl sulfanyl pentafluorides display high thermal and chemical stability, electronegativity, and lipophilicity [5–7]. Due to its unique properties, the SF<sub>5</sub> group has widely been applied in drug discovery and crop protection research (Figure 1) [8–14], since the first organic pentafluorosulfanyl compound was described in 1950 [15].

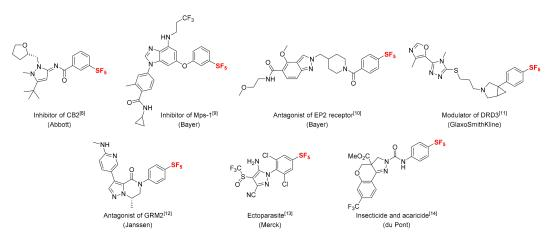


Figure 1. SF<sub>5</sub>-containing biologically active compounds [8–14].

As a part of our ongoing efforts to discover new eco-friendly insecticides [16–18], we are particularly interested in small molecules containing the fluorine atom. One of the outstanding representatives of this category is broflanilide, which is known as an efficient broad-spectrum meta-diamide insecticide containing a high number of fluorine atoms [19,20]. Taking into account the suggested potential bioisosteric relationship between the SF<sub>5</sub> and CF<sub>3</sub> substituents [2,5], we proposed the novel design of the SF<sub>5</sub>-containing meta-diamide insecticide **4d** (Figure 2). In order to examine the influence of SF<sub>5</sub> moiety on the properties of the meta-diamide **4d** ( $R^1 = H$ ,  $R^2$  and  $R^3 = CH_3$ ) and investigate the significance of the effect caused by the replacement of the CF(CF<sub>3</sub>)<sub>2</sub> group to SF<sub>5</sub> functionality, the known meta-diamide insecticide **BPB1** ( $R^1 = H$ ,  $R^2$  and  $R^3 = CH_3$ ) was selected for this study (Figure 2). According to the previous studies on the development of meta-diamide-based insecticides, it was discovered that the insecticide **BPB3** ( $R^1 = CH_3$ ) can be metabolized to its active form, **BPB1** ( $R^1 = H$ ), which in its turn demonstrates insecticidal activity by acting on the target RDL GABARs gene subunit and inhibiting its expression [19,20].

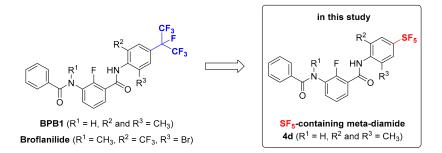
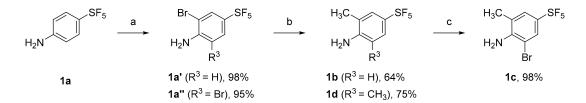


Figure 2. SF<sub>5</sub>-containing meta-diamide insecticides in this study.

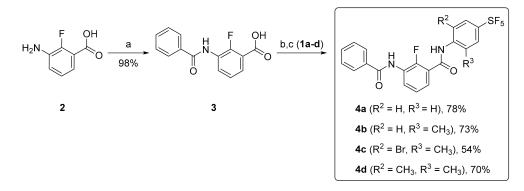
#### 2. Results

The synthetic route shown in Scheme 1 was successfully applied for the preparation of the *para*-SF<sub>5</sub> substituted aniline derivatives, **1b**–**d**. The synthesis was initiated by the bromination of a commercially available aniline, **1a** using *N*-bromosuccinimide (NBS), which led to the formation of mono- and di-bromo anilines **1a'** and **1a''**, respectively. The molecules, **1a'** and **1a''** were subsequently methylated by the Pd-catalyzed cross-coupling to give the corresponding anilines, **1b** and **1d** in 64% and 75% yields, respectively. Finally, 2-methyl-aniline **1b** was further reacted with NBS in DMF to produce 2-methyl-6-bromo-aniline **1c** with excellent yield [21].



Scheme 1. Reagents and conditions: (a) for 1a': *N*-bromosuccinimide (1.1 eq), DMF, rt, 2 h; for 1a'': NBS (2.5 eq), DMF, rt, 2 h; (b) from 1a' to 1b: CH<sub>3</sub>B(OH)<sub>2</sub> (2.0 eq), Pd(dppf)<sub>2</sub>Cl<sub>2</sub>, Cs<sub>2</sub>CO<sub>3</sub>, 1,4-dioxane, reflux, 12 h; from 1a'' to 1d: CH<sub>3</sub>B(OH)<sub>2</sub> (4.0 eq), Pd(dppf)<sub>2</sub>Cl<sub>2</sub>, Cs<sub>2</sub>CO<sub>3</sub>, 1,4-dioxane, reflux, 12 h; (c) from 1b to 1c: *N*-bromosuccinimide (1.5 eq), DMF, rt, 2 h.

The target compounds with the incorporated  $SF_5$  group were successfully prepared starting from 2-fluoro-3-nitrobenzoic acid, which is commercially available and can be readily converted into the corresponding aniline **2** [22]. Benzoylation of **2** provided 3-benzamido-2-fluorobenzoic acid **3** in excellent yield [23]. Then,  $SF_5$ -containing compounds **4a**–**d** were easily prepared by the condensation of benzoic acid **3** with 4- $SF_5$ -anilines **1a**–**d** (Scheme 2) [24].

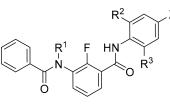


**Scheme 2.** Reagents and conditions: (a) Benzoyl chloride, NaOH, H<sub>2</sub>O, rt, 6 h; (b) SOCl<sub>2</sub>, reflux, 1 h; (c) 4-SF<sub>5</sub>-anilines **1a–d**, NaHCO<sub>3</sub>, Acetone/H<sub>2</sub>O, reflux, 2 h.

The synthesized SF<sub>5</sub>-containing derivatives **4a–d** were examined for their insecticidal activities at 10 ppm concentration against the 3rd instar larvae of *Plutella xylostella* using the leaf-dip method [16–18,25]. Among them, the compounds **4c** and **4d** showed excellent activities with high inhibition of feeding behaviors (entry 3 and 4, Table 1). Interestingly, 2,6-dimethyl-substituted compound **4d**, SF<sub>5</sub>-containing meta-diamide **BPB1**, displayed an excellent potency with eating area—0~5%. According to the data in Table 1, it is reasonable to believe that the SF<sub>5</sub> group can be considered as an important part of the toxophore.

The target site specificities of newly prepared SF<sub>5</sub>-based meta-diamide insecticide **4d** should differ in insect and mammalian GABA and glycine receptors. In this regard, the cell-based antagonist activities of the meta-diamide **4d** against the human GABA<sub>A</sub>R and glycine receptor (GlyR) A1 were investigated. According to the results obtained from previous studies, the mammalian GABA<sub>A</sub>R  $\alpha 1\beta 3\gamma 2$  and the human glycine receptor (GlyR) A1 were selected for this study [19,26,27]. As shown in Table 2, the estimated IC<sub>50</sub> values of SF<sub>5</sub>-containing meta-diamide **4d** and broflanilide against GABA<sub>A</sub>R and GlyR were more than 30 µM. This discovery implies that SF<sub>5</sub>-containing meta-diamide **4d** has much higher selectivity toward targeted insects.

**Table 1.** Insecticidal activities of SF<sub>5</sub>-containing meta-diamide insecticides **4a–d** against the 3rd instar larvae of *Plutella xylostella*.



				4	a–d			
Entry	SF <sub>5</sub> -Containing Meta-Diamide Insecticides					Against the 3rd Instar Larvae of Plutella xylostella at 10 ppm		
	Compound	R <sup>1</sup>	R <sup>2</sup>	R <sup>3</sup>	x	Larvicidal Activity (%) at Time (h)		Eating Area (%)
						72 h	96 h	96 h
1	4a	Н	Н	Н	SF <sub>5</sub>	28	36	>30
2	4b	Η	Н	$CH_3$	SF <sub>5</sub>	7	7	>30
3	4c	Η	Br	CH <sub>3</sub>	SF <sub>5</sub>	90	90	5~10
4	4d	Η	$CH_3$	CH <sub>3</sub>	SF <sub>5</sub>	83	87	0~5
5	Broflanilide	$CH_3$	Br	CF <sub>3</sub>	$CF(CF_3)_2$	100	100	0~5

**Table 2.** Summary of the antagonist activities of SF<sub>5</sub>-containing meta-diamide insecticide **4d** according to ion channel cell-based ionflux assays of wild-type GABA<sub>A</sub>Rs and GlyRs.

Es terr	Beerster	Estimated IC <sub>50</sub> (µM)			
Entry	Receptor	SF <sub>5</sub> -Containing Meta-Diamide 4d	Broflanilide		
1	$GABA_AR \alpha 1\beta 3\gamma 2$	>30	>30		
2	GlyRA1	>30	>30		

There are a number of studies for confirming the existence of the strong relationship between insecticidal activity and bioavailability of the potential insecticides [18,28]. In this context,  $SF_5$ -containing compound 4d, which showed the highest potency, was further investigated in its physicochemical properties, including LogP and solubility. As a reference, properties of broflanilide were also measured. For lipophilicity, most commonly referred to as LogP [29], replacing the heptafluoroisopropyl group with the  $SF_5$  moiety resulted in similar LogP values in broflanilide and the meta-diamide 4d (entry 1, Table 3). In addition, both the molecules meta-diamide 4d and broflanilide showed high levels of kinetic solubility [30].

Generally, the presence of fluoroaromatics and perfluoroalkanes increases the lipophilicity values of the molecules in comparison to the parental hydrocarbon bonds [31–35]. In addition to that, regarding its structural differences, the SF<sub>5</sub> group possesses superior properties over other available fluorine-containing functionalities. Taking into consideration that lipophilicity plays a key role in transport processes [36], this result could be an important finding to discover new functionalities for application in the development of crop protecting agents.

				$\mathbf{N}_{\mathbf{N}}^{R^{1}}$		X 23	
					4d		
Entry	Compound	<b>R</b> <sup>1</sup>	R <sup>2</sup>	<b>R</b> <sup>3</sup>	х	LogP <sup>a,b</sup>	Solubility <sup>c,d</sup> (Kinetic)
1	4d	Н	CH <sub>3</sub>	CH <sub>3</sub>	SF <sub>5</sub>	4.68	313.3 ± 1.3 μM (153.0 ± 0.6 μg/mL)
2	Broflanilide	CH <sub>3</sub>	CF <sub>3</sub>	Br	CF(CF <sub>3</sub> ) <sub>2</sub>	4.22	>500 μM (331.6 μg/mL)

Table 3. Physical properties of SF<sub>5</sub>-containing meta-diamide insecticide 4d.

-2

• •

<sup>a</sup> Using ACD/Labs T3 method (pH—metric); <sup>b</sup> for graphs, please see the supporting information; <sup>c</sup> Method for determination of kinetic solubility: nephelometry; <sup>d</sup> DMSO-stock solution 5% in water [18].

### 3. Material and Methods

### 3.1. General Information

Melting points: Barnstead/Electrothermal 9300—measurements were performed in open glass capillaries. NMR spectra: Bruker AV 300 MHz (Bruker corporation, Billerica, MA, USA)(<sup>1</sup>H-NMR: 300 MHz, <sup>13</sup>C-NMR: 75 MHz), AV 400 MHz (<sup>1</sup>H-NMR: 400 MHz, <sup>13</sup>C-NMR: 100 MHz), AV 500 MHz (<sup>1</sup>H-NMR: 500 MHz, <sup>13</sup>C-NMR: 125 MHz), and AV2 500 MHz (<sup>19</sup>F-NMR: 470 MHz); the spectra were recorded in CDCl<sub>3</sub> and DMSO-d<sub>6</sub> using tetramethylsilane (TMS) as the internal standard and are reported in ppm. 1H-NMR data are reported as follows: (s—singlet; d—doublet; t—triplet; q—quartet; dd—doublet of doublet; m—multiplet; coupling constant(s) J are given in Hz; integration, proton assignment). High-resolution mass spectra (HRMS): JEOL JMS-700.

2-*Methyl*-4-(*pentafluorothio*)*aniline* (**1b**) [37,38]. A mixture of 2-bromo-4-(pentafluorothio)aniline (500 mg, 3.223 mmol), methylboronic acid (2.0 eq., 6.446 mmol), Pd(dppf)Cl<sub>2</sub>.DCM (0.1 eq., 0.322 mmol), and Cs<sub>2</sub>CO<sub>3</sub> (3.0 eq., 9.669 mmol) in 1,4-dioxane (8.6 mL) was stirred at 105 °C for 5 h. The reaction mixture was diluted with EtOAc and washed with aq. NaHCO<sub>3</sub>. The organic layer was dried over Na<sub>2</sub>SO<sub>4</sub> and concentrated. The residue was purified by flash column chromatography on a silica gel (hexane:EtOAc = 15:1) to give the desired product **1b** as a yellow solid (481 mg, 64%).

2-bromo-6-methyl-4-(pentafluorothio)aniline (**1c**). To a solution of 2-methyl-4-(pentafluorothio)aniline (350 mg, 1.5 mmol) in DMF (15 mL), NBS (1.03 eq., 1.545 mmol) was added. The reaction mixture was stirred at RT for 2 h, quenched with water, and extracted with EtOAc (10 mL). The organic layer was dried over NaSO<sub>4</sub>, filtered, and concentrated. The residue was purified by column chromatography on a silica gel (hexane:EtOAc = 20:1) to give the desired product **1c** as a red solid (459 mg, 98%). mp 64~65 °C; <sup>1</sup>H-NMR (500 MHz, CDCl<sub>3</sub>)  $\delta$  7.71 (d, *J* = 2.5 Hz, 1H), 7.40 (d, *J* = 2.5 Hz, 1H), 4.42 (s, 2H), 2.25 (s, 3H); <sup>13</sup>C-NMR (100 MHz, CDCl<sub>3</sub>)  $\delta$  146.0, 144.7, 129.2, 127.9, 122.8, 107.8, 19.4; <sup>19</sup>F-NMR (470 MHz, CDCl<sub>3</sub>)  $\delta$  86.46 (p, 1F, *J*<sub>SF-SF4</sub> = 150.3 Hz, SF), 64.90 (d, 4F, *J*<sub>SF4-SF</sub> = 150.2 Hz, SF<sub>4</sub>); HRMS (EI) calcd. for C<sub>7</sub>H<sub>7</sub>BrF<sub>5</sub>NS 310.9403, found 310.9409 (see Supplementary Materials).

2,6-dimethyl-4-(pentafluorothio)aniline (1d). A mixture of 2-bromo-6-methyl-4-(pentafluorothio)aniline (200 mg, 0.64 mmol), methylboronic acid (2.0 eq., 1.28 mmol), Pd(dppf)Cl<sub>2</sub>.DCM (0.1 eq., 0.064 mmol), and Cs<sub>2</sub>CO<sub>3</sub> (3.0 eq., 1.92 mmol) in 1,4-dioxane (1.7 mL) was stirred at 105 °C for 5 h. The mixture was diluted in EtOAc, washed with aq. NaHCO<sub>3</sub>, dried over Na<sub>2</sub>SO<sub>4</sub>, and concentrated. The residue was purified by flash column chromatography on a silica gel (hexane:EtOAc = 15:1) to give the desired product 1d as a brown solid (119 mg, 75%). mp 205~206 °C; <sup>1</sup>H-NMR (300 MHz, CDCl<sub>3</sub>)  $\delta$  7.34 (s, 2H), 3.90 (s, 2H), 2.20 (s, 6H); <sup>13</sup>C-NMR (100 MHz, CDCl<sub>3</sub>)  $\delta$  145.2, 144.1, 128.0, 126.5, 121.8, 120.7, 18.0;

<sup>19</sup>F-NMR (470 MHz, CDCl<sub>3</sub>) δ 87.32 (p, 1F,  $J_{SF-SF4}$  = 149.9 Hz, SF), 64.88 (d, 4F,  $J_{SF4-SF}$  = 149.8 Hz, SF<sub>4</sub>); HRMS (EI) calcd. for C<sub>8</sub>H<sub>10</sub>F<sub>5</sub>NS 247.0454, found 247.0451 (see Supplementary Materials).

*3-benzamido-2-fluorobenzoic acid* (**3**). To 2-fluoro-3-nitro-benzoic acid (2 g, 10.8 mmol) in 44 mL of tetrahydrofuran, 20% palladium hydroxide on carbon (148 mg, 1.05 mmol) was added. The reaction was stirred under hydrogen for 2 h. The reaction mixture was filtered through a short pad of celite and the solution was evaporated (without a purification) to give the desired compound **3** as an ivory color solid (1.64 g, 98%). mp 257~258 °C; <sup>1</sup>H-NMR (300 MHz, DMSO-d<sub>6</sub>)  $\delta$  13.32 (s, 1H), 10.22 (s, 1H), 8.02–7.95 (m, 2H), 7.86–7.79 (m, 1H), 7.76–7.69 (m, 1H), 7.66–7.59 (m, 1H), 7.58–7.51 (m, 2H), 7.31 (t, *J* = 7.8 Hz, 1H); <sup>13</sup>C-NMR (100 MHz, DMSO-d<sub>6</sub>)  $\delta$  165.5, 164.8, 133.7, 131.9, 131.1, 128.5, 128.5, 128.3, 127.8, 126.9, 123.8, 123.8; <sup>19</sup>F-NMR (470 MHz, CDCl<sub>3</sub>)  $\delta$  –119.6; HRMS (EI) calcd. for C<sub>14</sub>H<sub>10</sub>FNO<sub>3</sub> 259.0645, found 259.0638 (see Supplementary Materials).

### 3.2. General Method for the Synthesis of 4a-d

A mixture of 3-benzamido-2-fluorobenzoic acid **3** (50 mg, 0.193 mmol) and SOCl<sub>2</sub> (3.0 eq., 0.579 mmol) was refluxed for 2 h. The solution of aniline (0.9 eq., 0.174 mmol) and NaHCO<sub>3</sub> (2.7 eq., 0.52 mmol) in acetone/water (0.4 mL/0.04 mL) was added in the reaction mixture. The reaction mixture was refluxed for 1 h, quenched with water, and extracted with EtOAc (10 mL). The organic layer was dried over NaSO<sub>4</sub>, filtered, and concentrated. The residue was purified by column chromatography on a silica gel (hexane:EtOAc = 10:1) to give the desired product.

*3-Benzamido-2-fluoro-N-(4-(pentafluorothio)phenyl)benzamide* (4a). This follows the general method. The residue was purified by column chromatography on a silica gel (Hexane:EtOAc = 10:1) to give the desired diamide 4a as a white solid (55.3 mg, 78% yield). mp 193~194 °C; <sup>1</sup>H-NMR (500 MHz, CDCl<sub>3</sub>)  $\delta$  8.63–8.57 (m, 1H), 8.44 (d, *J* = 12.4 Hz, 1H), 8.09 (s, 1H), 7.94–7.88 (m, 2H), 7.85–7.80 (m, 1H), 7.78 (s, 4H), 7.65–7.60 (m, 1H), 7.57–7.52 (m, 2H), 7.36 (t, *J* = 8.0 Hz, 1H); <sup>13</sup>C-NMR (100 MHz, CDCl<sub>3</sub>)  $\delta$  165.6, 161.3, 140.2, 133.9, 132.6, 129.1, 127.2, 127.1, 127.0, 126.8, 126.4, 126.3, 125.5, 125.4, 121.3, 121.2, 119.6; <sup>19</sup>F-NMR (470 MHz, CDCl<sub>3</sub>)  $\delta$  84.83 (quin, 1F, *J*<sub>SF-SF4</sub>, *J* = 150.3 Hz, SF), 63.41 (d, 4F, *J*<sub>SF4–SF</sub>, *J* = 149.8 Hz, SF<sub>4</sub>), –131.28–-131.40 (m, 1F); HRMS (EI) calcd. for C<sub>20</sub>H<sub>14</sub>F<sub>6</sub>N<sub>2</sub>O<sub>2</sub>S 460.0680, found 460.0680 (see Supplementary Materials).

*3-benzamido-2-fluoro-N-(2-methyl-4-(pentafluorothio)phenyl)benzamide* (**4b**). This follows the general method. The residue was purified by column chromatography on a silica gel (Hexane:EtOAc = 10:1) to give the desired diamide **4b** as a white solid (54.3 mg, 73% yield). mp 189~190 °C; <sup>1</sup>H-NMR (500 MHz, CDCl<sub>3</sub>)  $\delta$  8.64–8.59 (m, 1H), 8.42–8.34 (m, 2H), 8.11 (s, 1H), 7.94–7.87 (m, 3H), 7.67 (dd, *J* = 9.0, 2.7 Hz, 1H), 7.64–7.60 (m, 2H), 7.56–7.52 (m, 2H), 7.38 (t, *J* = 8.0 Hz, 1H), 2.42 (s, 3H); <sup>13</sup>C-NMR (100 MHz, CDCl<sub>3</sub>)  $\delta$  165.6, 160.9, 152.2, 149.8, 138.6, 134.0, 132.6, 129.0, 127.9, 127.6, 127.1, 126.9, 126.8, 126.72, 126.70, 126.46, 126.44, 125.49, 125.46, 125.0, 121.3, 121.1, 121.0, 18.0; <sup>19</sup>F-NMR (470 MHz, CDCl<sub>3</sub>)  $\delta$  85.10 (t, 1F, *J*<sub>SF-SF4</sub>, *J* = 150.2 Hz, SF), 63.42 (d, 4F, *J*<sub>SF4-SF</sub>, *J* = 149.9 Hz, SF<sub>4</sub>), –132.30 (s, 1F); HRMS (EI) calcd. for C<sub>21</sub>H<sub>16</sub>F<sub>6</sub>N<sub>2</sub>O<sub>2</sub>S 474.0837, found 474.0837 (see Supplementary Materials).

3-*benzamido*-N-(2-*bromo-6-methyl-4-(pentafluorothio)phenyl*)-2-*fluorobenzamide* (4c). This follows the general method. The residue was purified by column chromatography on a silica gel (Hexane:EtOAc = 10:1) to give the desired diamide 4c as a brown solid (51.2 mg, 54% yield). mp 209~210 °C; <sup>1</sup>H-NMR (500 MHz, CDCl<sub>3</sub>)  $\delta$  8.69–8.63 (m, 1H), 8.17–8.07 (m, 2H), 7.94–7.89 (m, 3H), 7.89–7.83 (m, 1H), 7.67 (d, *J* = 2.5 Hz, 1H), 7.64–7.59 (m, 1H), 7.56–7.52 (m, 2H), 7.40–7.35 (m, 1H), 2.43 (s, 3H); <sup>13</sup>C-NMR (100 MHz, CDCl<sub>3</sub>)  $\delta$  165.6, 161.0, 152.4, 149.9, 138.9, 137.0, 134.0, 132.6, 129.1, 128.0, 127.6, 127.2, 127.1, 127.0, 126.5, 126.3, 125.4, 125.3, 121.4, 120.5, 120.4, 20.0; <sup>19</sup>F-NMR (470 MHz, CDCl<sub>3</sub>)  $\delta$  82.97 (quin, 1F, *J*<sub>SF-SF4</sub>, *J* = 150.5 Hz, SF), 63.35 (d, 4F, *J*<sub>SF4-SF</sub>, *J* = 150.0 Hz, SF<sub>4</sub>), –130.98 (s, 1F); HRMS (EI) calcd. for C<sub>21</sub>H<sub>15</sub>BrF<sub>6</sub>N<sub>2</sub>O<sub>2</sub>S 551.9942, found 551.9954 (see Supplementary Materials).

*3-benzamido-N-(2,6-dimethyl-4-(pentafluorothio)phenyl)-2-fluorobenzamide* (**4d**). This follows the general method. The residue was purified by column chromatography on a silica gel (Hexane:EtOAc = 10:1) to

give the desired diamide **4d** as a white solid (52.7 mg, 70% yield). mp 205~206 °C; <sup>1</sup>H-NMR (500 MHz, CDCl<sub>3</sub>)  $\delta$  8.60 (t, *J* = 7.9 Hz, 1H), 8.13 (s, 1H), 7.93–7.90 (m, 2H), 7.85–7.80 (m, 2H), 7.64–7.59 (m, 1H), 7.56–7.51 (m, 4H), 7.36 (t, *J* = 8.0 Hz, 1H), 2.36 (s, 6H); <sup>13</sup>C-NMR (100 MHz, CDCl<sub>3</sub>)  $\delta$  165.6, 161.4, 161.3, 136.5, 136.4, 133.9, 132.5, 129.0, 127.1, 126.9, 126.8, 126.4, 126.4, 126.1, 126.15, 125.8, 125.8, 125.7, 125.3, 125.2, 18.9; <sup>19</sup>F-NMR (470 MHz, CDCl<sub>3</sub>)  $\delta$  84.69 (quin, 1F, *J*<sub>SF–SF4</sub>, *J* = 150.3, SF), 63.09 (d, 4F, *J*<sub>SF4–SF</sub>, *J* = 149.7 Hz, SF<sub>4</sub>), –131.55 (s, 1F); HRMS (EI) calcd. for C<sub>22</sub>H<sub>18</sub>F<sub>6</sub>N<sub>2</sub>O<sub>2</sub>S 488.0993, found 488.0988 (see Supplementary Materials).

## 4. Conclusions

In summary, starting from the known meta-diamide **BPB1** containing a heptafluoroisopropyl group and its isosteric replacement with pentafluorosulfanyl moiety (-SF<sub>5</sub>) led to the meta-diamide insecticide **4d**, a compound with good potency, high selectivity toward insects, and a similar level of lipophilicity with broflanilide. For the preparation of SF<sub>5</sub>-containing meta-diamide insecticides **4a–d**, an efficient synthetic route was established. This study has demonstrated that the pentafluorosulfanyl group (-SF<sub>5</sub>) could be an appealing structural scaffold for the discovery of a new crop-protecting agent.

**Supplementary Materials:** The following are available online: 1H, 13C and 19F NMR spectroscopy of compound **1c**; 1H, 13C and 19F NMR spectroscopy of compound **1d**.; 1H, 13C and 19F NMR spectroscopy of compound **4a**.; 1H, 13C and 19F NMR spectroscopy of compound **4b**.; 1H, 13C and 19F NMR spectroscopy of compound **4b**.; 1H, 13C and 19F NMR spectroscopy of compound **4b**.; 1H, 13C and 19F NMR spectroscopy of compound **4c**.; 1H, 13C and 19F NMR spectroscopy of compound **4b**.; 1H, 13C and 19F NMR spectroscopy of compound **4b**.; 1H, 13C and 19F NMR spectroscopy of compound **4b**.; 1H, 13C and 19F NMR spectroscopy of compound **4b**.; 1H, 13C and 19F NMR spectroscopy of compound **4b**.; 1H, 13C and 19F NMR spectroscopy of compound **4b**.; 1H, 13C and 19F NMR spectroscopy of compound **4b**.; Table S1 and S2: Larvicidal activity against Plutella xylostella (**4c** and **4d**); Figure S1: pH-metric Log P of compounds **4d** (KI-03066); Figure S2: pH-metric Log P of Broflanilide and Figure S3. Ion Channels assay of **4d** (KI-03066) and Broflanilide.

**Author Contributions:** Methodology, J.G.K., H.J.L. and S.J.P.; investigation, W.H.L., H.J.L. and S.J.P.; analysis, J.G.K., O.-Y.K., S.M.K., G.I., I.S.O., Y.L., W.H.L., H.J.L. and S.J.P.; writing—original draft preparation, H.J.L. and S.J.P.; writing—review and editing, O.-Y.K., S.M.K., G.I., I.S.O., Y.L., H.J.L. and S.J.P. All authors have read and agreed to the published version of the manuscript.

**Funding:** This work was fully supported by KRICT/Kyung Nong Co. Ltd. co-research project (TS191-06R, TS201-18R, and SI2031-40). This research was funded by the Ministry of Trade, Industry and Energy, Republic of Korea, grant number 10077494. This research was also supported by the Bio and Medical Technology Development Program of the National Research Foundation (NRF) funded by the Korean government (MSIT) (No. 2019M3E5D506617712).

Conflicts of Interest: The authors declare no conflict of interest.

## **References and Notes**

- 1. Purser, S.; Moore, P.R.; Swallow, S.; Gouverneur, V. Fluorine in medicinal chemistry. *Chem. Soc. Rev.* 2008, 37, 320–330. [CrossRef] [PubMed]
- 2. Meanwell, N. Fluorine and Fluorinated Motifs in the Design and Application of Bioisosteres for Drug Design. *J. Med. Chem.* **2018**, *61*, 5822–5880. [CrossRef] [PubMed]
- 3. Wang, J.; Sánchez-Roselló, M.; Aceña, J.L.; Del Pozo, C.; Sorochinsky, A.E.; Fustero, S.; Soloshonok, V.A.; Liu, H. Fluorine in Pharmaceutical Industry: Fluorine-Containing Drugs Introduced to the Market in the Last Decade (2001–2011). *Chem. Rev.* **2014**, *114*, 2432–2506. [CrossRef] [PubMed]
- Theodoridis, G. Chapter 4 Fluorine-Containing Agrochemicals: An Overview of Recent Developments. In *Advances in Fluorine Science*; Tressaud, A., Ed.; Elsevier: Amsterdam, The Netherlands, 2006; Volume 2, pp. 121–175. [CrossRef]
- 5. Sowaileh, M.F.; Hazlitt, R.A.; Colby, D.A. Application of the Pentafluorosulfanyl Group as a Bioisosteric Replacement. *ChemMedChem* **2017**, *12*, 1481–1490. [CrossRef] [PubMed]
- 6. Altomonte, S.; Zanda, M. Synthetic chemistry and biological activity of pentafluorosulfanyl (SF5) organic molecules. *J. Fluorine Chem.* **2012**, *143*, 57–93. [CrossRef]
- Savoie, P.R.; Welch, J.T. Preparation and Utility of Organic Pentafluorosulfanyl-Containing Compounds. *Chem. Rev.* 2015, 115, 1130–1190. [CrossRef] [PubMed]
- 8. Carroll, W.A.; Dart, M.J.; Perez-Medrano, A.; Nelson, D.W.; Li, T.; Peddi, S.; Frost, J.; Kolasa, T.; Liu, B.; Latshaw, S.P.; et al. Novel compounds as cannabinoid receptor ligands. US Patent 2009/0105306 A1, 23 April 2009.

- 9. Klar, U.; Koppitz, M.; Nguyen, D.; Kosemund, D.; Neuhaus, R.; Siemeister, G. Substituted benzimidazoles. WO Application 2012/130905 A1, 4 October 2012.
- 10. Braeuer, N.; Mengel, A.; Roehn, U.; Rotgeri, A.; Buchmann, B.; Lindenthal, B.; Ter Laak, A. Preparation of novel 2H-indazoles as EP2 receptor antagonists. WO Application 2013/079425 A1, 6 June 2013.
- Andreotti, D.; Checchia, A.; Hamprecht, D.; Micheli, F. Preparation of 1-(pentafluorosulfanylphenyl) -3-(1,2,4-triazol-3-ylthioalkyl)-3-azabicyclo[3.1.0]hexanes as selective modulators of dopamine D3 receptors. WO Application 2006/108700 A1, 19 October 2006.
- 12. Van Gool, M.L.M.; Andres-Gil, J.I.; Alcazar-Vaca, M.J.; Bormans, G.M.R.; Celen, S.J.L.; Joost, V. Radiolabelled mGluR2 PET ligands. WO Application 2016/087489 A1, 9 June 2016.
- 13. Chern, R.T.; Zingerman, J.R.; Clark, J.N.; Drag, M.D. Sulfur pentafluorophenyl pyrazoles for controlling ectoparasitic infestations. WO Application 9947139 A1, 23 September 1999.
- 14. Howard, M.H., Jr.; Stevenson, T.M. Preparation of arthropodicidal pentafluorothio-substituted anilides. WO Application 9516676 A1, 22 June 1995.
- 15. Silvey, G.A.; Cady, G.H. Trifluoromethylsulfur Pentafluoride. J. Am. Chem. Soc. 1950, 72, 3624–3626. [CrossRef]
- 16. Chang, S.Y.; Heo, J.N.; Lee, H.; Lim, H.J.; Kim, B.T.; Kim, J.K.; Kim, J. Diaminoaryl Derivatives Substituted by Carbamate and Pesticidal Composition Containing Same. WO Application 2013/168967 A1, 14 November 2013.
- 17. Park, S.J.; Lim, H.J.; Kim, B.T. Pyrazole carboxamide compound containing organosulfur group and pesticide composition containing pyrazole carboxamide compound. WO Application 2019/156425 A1, 15 August 2019.
- Lim, H.J.; Lee, W.H.; Park, S.J. Synthesis, Physicochemical Properties, and Biological Activities of 4-(S-Methyl-N-(2,2,2-Trifluoroacetyl)Sulfilimidoyl) Anthranilic Diamide. *Molecules* 2019, 24, 3451. [CrossRef] [PubMed]
- 19. Nakao, T.; Banba, S. Broflanilide: A meta-diamide insecticide with a novel mode of action. *Bioorg. Med. Chem.* **2016**, 24, 372–377. [CrossRef] [PubMed]
- 20. Katsuta, H.; Nomura, M.; Wakita, T.; Daido, H.; Kobayashi, Y.; Kawahara, A.; Banba, S. Discovery of broflanilide, a novel insecticide. *J. Pestic. Sci.* **2019**, *44*, 120–128. [CrossRef] [PubMed]
- 21. Menet, C.J.M.; Mammoliti, O.; Blanc, J.; Orsulic, M.; Roscic, M. Novel compounds and pharmaceutical compositions thereof for the treatment of inflammatory disorders. US Patent 2015/0203455 A1, 23 July 2015.
- 22. Ibrahim, P.N.; Spevak, W.; Cho, H. Preparation of pyrrolo[2,3-b]pyrazine derivatives as Raf kinase modulators. US Patent 20090306087 A1, 10 December 2009.
- 23. Nomura, M.; Tomura, N.; Kawahara, A.; Daido, H. Pesticide compositions containing amides. JP Patent 2010047478 A, 4 March 2010.
- 24. Jingbo, X.; Hongfei, W.; Xueming, C.; Libao, X.; Hao, Y.; Ningning, S.; Haibo, Y. Method for preparing o-trifluoromethylaniline compound and intermediate thereof. CN Patent 109206335 A, 15 January 2019.
- 25. According to the literature 16 method, the insecticidal assays were performed by Kyung Nong Co. Ltd., Korea. In detail, please see the supporting information.
- 26. Nakao, T.; Hirase, K. Effects of novel meta-diamide insecticides on GABA type A receptors  $\alpha 1\beta 2\gamma 2$  and  $\alpha 1\beta 3\gamma 2$  and on glycine receptor  $\alpha 1\beta$ . *J. Pestic. Sci.* **2014**, *39*, 144–151. [CrossRef]
- 27. Note that this ligand-gated ion channels assays were performed by eurofins (in details, please see the supplementary materials).
- Gnamm, C.; Jeanguenat, A.; Dutton, A.C.; Grimm, C.; Kloer, D.P.; Crossthwaite, A.J. Novel diamide insecticides: Sulfoximines, sulfonimidamides and other new sulfonimidoyl derivatives. *Bioorg. Med. Chem. Lett.* 2012, 22, 3800–3806. [CrossRef]
- Chandrasekaran, B.; Abed, S.N.; Al-Attraqchi, O.; Kuche, K.; Tekade, R.K. Computer-Aided Prediction of Pharmacokinetic (ADMET) Properties. In *Dosage Form Design Parameters*; Tekade, R.K., Ed.; Elsevier Inc.: London, UK, 2018; Volume 2, pp. 731–755.
- 30. Kerns, E.H.; Di, L. *Drug-like Properties: Concepts, Structure Design and Methods: From ADME to Toxicity Optimization;* Elsevier Inc: San Diego, CA, USA, 2008; p. 65.
- Dykstra, K.D.; Ichiishi, N.; Krska, S.W.; Richardson, P.F. Chapter 1—Emerging fluorination methods in organic chemistry relevant for life science applications. In *Fluorine in Life Sciences. Pharmaceuticals, Medicinal Diagnostics, and Agrochemicals*; Haufe, G., Leroux, F., Eds.; Academic Press: San Diego, CA, USA, 2019; pp. 1–90.

- Müller, K. Chapter 2—Fluorination patterns in small alkyl groups: Their impact on properties relevant to drug discovery. In *Fluorine in Life Sciences. Pharmaceuticals, Medicinal Diagnostics, and Agrochemicals*; Haufe, G., Leroux, F., Eds.; Academic Press: San Diego, CA, USA, 2019; pp. 91–139.
- Pertusati, F.; Serpi, M.; Pileggi, E. Chapter 3—Polyfluorinated scaffolds in drug discovery In Fluorine in Life Sciences. Pharmaceuticals, Medicinal Diagnostics, and Agrochemicals; Haufe, G., Leroux, F., Eds.; Academic Press: San Diego, CA, USA, 2019; pp. 141–180.
- Xing, L.; Honda, T.; Fitz, L.; Ojima, I. Chapter 4—Case studies of fluorine in drug disvovery. In *Fluorine in Life Sciences. Pharmaceuticals, Medicinal Diagnostics, and Agrochemicals*; Haufe, G., Leroux, F., Eds.; Academic Press: San Diego, CA, USA , 2019; pp. 181–211.
- 35. Tredwell, M.; Gouverneur, V. 1.5 Fluorine in Medicinal Chemistry: Importance of Chirality. *Compr. Chirality* **2012**, *1*, 70–85. [CrossRef]
- Van De Waterbeemd, H. In Silico Models to Predict Oral Absorption. In *Comprehensive Medicinal Chemistry II*; Taylor, J.B., Triggle, D.J., Eds.; Elsevier: Amsterdam, The Netherlands, 2007; Volume 5, pp. 669–697. [CrossRef]
- 37. Arora, N.; Bacani, G.M.; Cai, M.; Barbay, J.K.; Bembenek, S.D.; Chen, W.; Deckhut, C.P.; Edwards, J.P.; Ghosh, B.; Hao, B.; et al. Inhibitors of bruton's kinase and methods of their use. WO Application 2018/103058 A1, 14 June 2018.
- Kleemann, H.-W. Pentafluorosulfanylphenyl-substituted benzoylguanidines, processes for their preparation, their use as medicament or diagnostic aid, and medicament comprising them. US Patent 2005/0043401 A1, 24 February 2005.

Sample Availability: Samples of the compounds are not available from the authors.

**Publisher's Note:** MDPI stays neutral with regard to jurisdictional claims in published maps and institutional affiliations.



© 2020 by the authors. Licensee MDPI, Basel, Switzerland. This article is an open access article distributed under the terms and conditions of the Creative Commons Attribution (CC BY) license (http://creativecommons.org/licenses/by/4.0/).